



Article General Purpose Optimization Library (GPOL): A Flexible and Efficient Multi-Purpose Optimization Library in Python

Illya Bakurov^{1,*}, Marco Buzzelli², Mauro Castelli¹, Leonardo Vanneschi¹ and Raimondo Schettini²

- ¹ Campus de Campolide, Nova Information Management School (NOVA IMS), Universidade NOVA de Lisboa, 1070-312 Lisboa, Portugal; mcastelli@novaims.unl.pt (M.C.); lvanneschi@novaims.unl.pt (L.V.)
- ² Dipartimento di Informatica Sistemistica e Comunicazione, Università degli Studi di Milano-Bicocca,
- Viale Sarca, 336, 20126 Milano, Italy; marco.buzzelli@unimib.it (M.B.); raimondo.schettini@unimib.it (R.S.) Correspondence: ibakurov@novaims.unl.pt

Abstract: Several interesting libraries for optimization have been proposed. Some focus on individual optimization algorithms, or limited sets of them, and others focus on limited sets of problems. Frequently, the implementation of one of them does not precisely follow the formal definition, and they are difficult to personalize and compare. This makes it difficult to perform comparative studies and propose novel approaches. In this paper, we propose to solve these issues with the General Purpose Optimization Library (GPOL): a flexible and efficient multipurpose optimization library that covers a wide range of stochastic iterative search algorithms, through which flexible and modular implementation can allow for solving many different problem types from the fields of continuous and combinatorial optimization and supervised machine learning problem solving. Moreover, the library supports full-batch and mini-batch learning and allows carrying out computations on a CPU or GPU. The package is distributed under an MIT license. Source code, installation instructions, demos and tutorials are publicly available in our code hosting platform (the reference is provided in the Introduction).

Keywords: optimization; evolutionary computation; swarm intelligence; local search; continuous optimization; combinatorial optimization; inductive programming; supervised machine learning

1. Introduction

Thinking about something (an object or an event) in abstract terms involves considering its central meaning or identifying overarching themes and fundamental issues that can apply across contexts. On the other hand, thinking about something in concrete terms has a narrower scope because peripheral details about the event become salient [1]. According to [2], abstract thinking is less constraining than concrete as it involves generalization, which allows for more freedom and flexibility. Larger freedom and flexibility, in turn, impact the way people perceive the environment and their feelings of control over it. Indeed, the authors of [3] found a positive relationship between an individual's ability to describe actions in more abstract terms and their internal loci of control. Concrete thinking, in contrast, narrows an individual's focus and ties one to the environmental details. Given this rationale, we decided to practice the following mental exercise: to analyze, in abstract terms, a specific topic—that is, the search for an optimal solution in a set of available alternatives (also known as optimization). Specifically, we analyzed the iterative search algorithms (from now on, called metaheuristics) and their applications for solving different optimization problems.

Our main goal is to facilitate researchers accessing a wide variety of optimization algorithms in Python by using a single command-line interface. With this approach, a given problem can be addressed easily using different algorithms, requiring little to no intervention from the user. This allows for an efficient assessment of different optimization strategies to solve the same problem. The same philosophy has been successfully adopted



Citation: Bakurov, I.; Buzzelli, M.; Castelli, M.; Vanneschi, L.; Schettini, R. General Purpose Optimization Library (GPOL): A Flexible and Efficient Multi-Purpose Optimization Library in Python. *Appl. Sci.* 2021, *11*, 4774. https://doi.org/10.3390/ app11114774

Academic Editor: Peng-Yeng Yin

Received: 30 March 2021 Accepted: 15 May 2021 Published: 23 May 2021

Publisher's Note: MDPI stays neutral with regard to jurisdictional claims in published maps and institutional affiliations.



Copyright: © 2021 by the authors. Licensee MDPI, Basel, Switzerland. This article is an open access article distributed under the terms and conditions of the Creative Commons Attribution (CC BY) license (https:// creativecommons.org/licenses/by/ 4.0/). in the MATLAB environment through the Optimize Live Editor Task [4], which leverages the Optimization Toolbox and Global Optimization Toolbox; exposes a wide variety of algorithms, ranging from pattern search to global search; and includes population-based solutions, such as genetic algorithms, particle swarm optimization, and local-based solutions (e.g., simulated annealing). Such a unified environment does not currently exist for the Python programming language, in which independent specialized tools are commonly used. For example, the SciPy [5] package offers a set of optimization tools to handle nonlinear problems, linear programming, constrained and nonlinear least-squares, root finding, and curve fitting. However, the only available population-based optimization algorithm is differential evolution. The domain of population-based optimization in Python is mastered by specific libraries, such as distributed evolutionary algorithms in Python (DEAP) [6] and GPlearn [7] for evolutionary computation, with the latter being specific to the genetic programming field, and PySwarms [8] for particle swarm optimization. Recent Python packages have been developed specifically for multi-objective optimization problems, most notably jMetalPy [9] and Platypus [10]. Therefore, the libraries' foci are placed on providing access to multi-objective algorithms, such as multi-objective evolutionary algorithm based on decomposition (MOEA/D), non-dominated sorting genetic algorithm (NDSGA), and their variants, including the related features of Pareto front approximation for trade-off solutions and preference articulation. Domain-specific projects are also common in the optimization community. One notable example is the Artap toolbox [11], whose initial development was motivated by the design of an induction brazing process. The toolbox contains various interfaces for modern optimization libraries, including integrated and external partial differential equation solvers, and was proven effective in numerical solution by higher-order finite element methods (FEM). Google OR-Tools [12] is a C++ software suite with wrappers for multiple languages, including Python, designed to address problems in vehicle routing, flows, integer and linear programming, and constraint programming. Following the same unifying philosophy, it exposes several algorithms (including commercial software) to a common interface. Due to the nature of the problems addressed, however, no population-based optimization algorithms are currently implemented.

Generally speaking, many existing tools and libraries in Python are focused on specific algorithm types or specific problem types. With GPOL, we aim to offer the scientific community and practitioners a more unified environment for optimization problem solving. The first release of GPOL, presented in this document, implements random search, hill climbing, simulated annealing, genetic algorithm, geometric semantic genetic programming, differential evolution (represented through its numerous mutation strategies), and particle swarm optimization (present in its synchronous and asynchronous variants). Modular implementations of random search, hill climbing, simulated annealing, and the genetic algorithm allow one to adapt them to potentially any type of solution representation, as such problem types. From this perspective, the random search unfolds into tree-based random search. The hill climbing and simulated annealing can also be seen as tree-based hill climbing and simulated annealing, respectively. In addition, if geometric semantic mutation is used, these can be seen as semantic hill climbing and semantic simulated annealing, respectively. The genetic algorithm unfolds into genetic programming, and if geometric semantic operators are used, into geometric semantic genetic programming. As noted from the abovementioned algorithms, in this release, we focus our attention on stochastic iterative-search algorithms, in which the search procedure, and consequently, the outcome involve some degree of randomness. Note that none of these algorithms ensures that a globally optimal solution will be found in a finite amount of time; instead, they can provide a *sufficiently good* solution to an optimization problem in a *reasonable* amount of computational time. This intrinsic characteristic allows us to classify those algorithms as metaheuristics. The metaheuristics have been shown to be a viable and often superior alternative to deterministic methods, such as exhaustive branch and bound and dynamic programming. Metaheuristics are particularly useful when solving complicated problems, such as NP-hard problems, in which the computing time increases as an exponential function of the problem's size, as they represent a better trade-off between solutions' qualities and computing times. Moreover, they make relatively few assumptions about the underlying optimization problems, and thus can be more suitable for solving many real-world problems [13].

Constant evolution, improvements, and extensions to the underlying functionalities are a few of the expected characteristics of any feasible and well-maintained optimization library. From this perspective, we find it necessary to mention that, to foster the "generalization" advertised in the library's name, the future versions of the library will also accommodate deterministic iterative-search algorithms.

The library supports the application of algorithms on several different types of problems, including continuous and combinatorial problems, and supervised machine learning (approached from the perspective of inductive programming and exploiting batch-training). It offers a broad range of operators, including some of the most recent developments in the scientific community, such as geometric semantic operators and evolutionary demes despeciation algorithm. Additionally, the library implements popular benchmark problems: knapsack, traveling salesman, 13 popular synthetic mathematical functions, and a set of built-in regression and classification datasets. All data structures are internally represented with PyTorch's tensors, which can exploit GPU parallelism. When solving some of the problem types, for instance the supervised machine learning problems, the algorithm's learning can be either full-batch or mini-batch. These characteristics are particularly useful when solving supervised machine learning problems with large amounts of data or when a problem' search space is very large. GPOL is also designed to be easily extended by its users. Leveraging the library's flexible design and modularity, researchers are, in fact, able to implement their own classes of problems. By following some simple guidelines in terms of methods and signatures, they can explore the problems' search spaces with any of the implemented or future metaheuristics. Similarly, the same modularity nature of the library makes it possible for the users to expand on the current set of optimization algorithms, by modifying existing operators or implementing completely new ones.

With this publication, we intend to provide a high-level overview of the functionalities offered by GPOL, and clear and in-depth information on how to perform the optimization. For these reasons, we support each covered topic with detailed code examples in Python (provided in the Appendices A and B). For the sake of clarity, we use different combinations of bold and italic text to distinguish between classes' names, methods, functions, instance variables and basic data-types. Specifically, we use: bold and italics for classes' names; bold for methods' and functions' names; italic for instance variables' names and basic data-types; finally, we use italic between quotes for dictionaries' keys. Section 2 provides overviews of the main types of optimization problems implemented in this library and how they can be used. Section 3 exhibits the numerous metaheuristics implemented in the library and shows how these can be applied in problem solving. Section 4 explains the functioning of different algorithmic operators such as initialization procedures, selection algorithms, an so forth. Section 5 describes the main data structures that store the candidate solutions in the context of this library. Finally, the supplementary materials present a study of algorithms' accuracy on a broad range of problems. The GitLab's repository https://gitlab.com/ibakurov/general-purpose-optimization-library (accessed on 15 May 2021) contains the sourcecode, installation guidelines, additional demonstrations and benchmark scripts, namely end-to-end integration tests in the folder "main" and detailed tutorials in the folder "tutorials_jupyter" provided as Jupyter notebooks.

2. Optimization Problems

In this section, we define the concept of an optimization problem in a general enough way to include the different types of problems presented in the continuation. Formally, an optimization problem is a pair of objects (S, f), where S is the set of all possible solutions, also known as the search space; and $f : S \to \mathbb{R}$ is a mapping between S and the set of real numbers \mathbb{R} , commonly known as the fitness function. An optimization problem can be

either a minimization or a maximization problem, and it is completely characterized by the respective instances [14,15]. Given the definition provided above, we have conceptualized an abstract class, called *Problem*, with the following instance attributes:

- The search space *S*, materialized as a dictionary called *sspace*, holds problem-specific information, such as a problem's dimensionality and spatial bounds;
- The fitness function *f*, materialized as a function called *ffunction*, calculates the fitness of the proposed solutions;
- An indication regarding optimization's purpose whether it is a minimization or a maximization materialized as a Boolean variable called *min_*.

Note that S is highly dependent on the problem type, which is reason why, within this library, it is defined as a dictionary of varied (problem-specific) key-value pairs; when describing different problems in detail, it will be detailed accordingly. Given that f is an intrinsic characteristic (attribute) of a problem, the solution's fitness evaluation is performed by the respective instances of the problem by means of the following instance methods:

- **evaluate_sol** evaluates individual candidate solutions (objects of type *Solution*) and is dedicated to single-point metaheuristics;
- evaluate_pop evaluates a set of candidate solutions (objects of type *Population*) and is dedicated to population-based metaheuristics.

At this stage, it is necessary to justify the existence of two instance methods for the candidate solution's evaluation. As this library accommodates the single-point and population-based metaheuristics, we decided to provide a possibility of efficiently evaluating a set of candidate solutions at a time. In this sense, **evaluate_pop** is designed to encapsulate possible optimization procedures, such as parallel processing.

The optimization problems can be classified as "constrained" if they impose explicit constraints on the search space *S*, regardless of any implicit constraint incorporated as penalty term(s) in the fitness function. Assuming that the constraints of a problem are intrinsic characteristics of *S*, the only object that becomes semantically capable of verifying solution's feasibility is, once again, the problem's instance. The proposed library supports constrained problems by attributing *Problem* with two instance methods that verify solution's feasibility.

- _is_feasible_sol verifies if an individual candidate solution (an object of type *Solution*) satisfies the constraints imposed by *S* (dedicated to single-point metaheuristics). The method returns *True* if the solution is feasible; *False* otherwise.
- _is_feasible_pop verifies if a set of candidate solutions (an object of type *Population*) satisfies the constraints imposed by *S* (dedicated to population-based metaheuristics). The method returns a tensor of Boolean values, where *True* represents that a given solution is feasible; *False* otherwise.

In the current release, the algorithms' implementation promotes the convergence without the use of a penalty function (which can be defined as a linear combination of the objective function and some measure of the constraint violation). Instead, a "minimalistic approach" is used: the unfeasible solutions automatically receive "very bad" fitness-the highest possible value, in the case of a minimization problem; the smallest otherwise. In this a way, such solutions will be implicitly vanished from the iterative search process as they will receive little-to-none preference when compared to other candidate solutions in the population, in the case of population-based algorithms, or in the neighborhood, in the case of local-search. Since, in GPOL, algorithms' initialization step always generates feasible solution(s), the best-found solution will always be feasible (even in the extreme and unlikely case when the search does not generate any other feasible solution that is better). Additionally, what concerns the continuous problems, GPOL allows one to easily reinitialize the outlying dimensions of the solutions in the feasible region. Similarly to the work of R. Fletcher and S. Leyffer [16], the aim is to interfere as little as possible with the search process but to do enough to give a bias towards convergence in the feasible region. Nonetheless, three main differences with their work must be mentioned (although

many more exist). First, those authors assume that the objective function and constraints are twice continuously differentiable, whereas algorithms implemented in our library do not require functions' differentiability and can be applied on problems that are not from the field of continuous optimization. Second, their work considers a sequential quadratic programming (SQP) trust-region algorithm, whereas our library accommodates population and neighborhood-based algorithms. Third, they propose considering the objective function's optimization and constraints' satisfaction as separate aims; although our approach might be similar in this sense, the main difference is the fact that they do so by following the multi-objective optimization's domination concept and the concept of a filter. Other interesting approaches to accommodate constraints in the field of continuous optimization can be found in [17].

Similarly to what was conceptualized with the solution's evaluation, we have decided to provide the possibility to verify efficiently the feasibility of a whole set of candidate solutions at a call by creating **_is_feasible_pop**.

The library supports three main types of problems, all materialized as *Problem* subclasses: continuous, knapsack and traveling salesman (being these two special kinds of combinatorial problems), and supervised machine learning (approached from the perspective of inductive programming). Each of the aforementioned *default* problems is described in the following sections. Furthermore, examples of how to create them are also provided; the examples of how to solve them can be found in Section 3.

2.1. Continuous Optimization Problems

Traditionally, optimization problems are grouped into two distinct natural categories: those with continuous variables and those with discrete variables [18]. In this subsection, we define the former, whereas the latter is defined in Section 2.2. When solving an instance of a continuous optimization problem, one is generally interested in finding a set of real numbers (possibly parameterizing a function). Continuous problems can be classified into two categories: unconstrained and constrained. The unconstrained continuous problems do not impose any explicit spatial constraints on the candidate solution's validity. In practice, however, the underlying data types are bound to the solution representations. Contrarily, constrained problems do impose explicit spatial constraints on the solution's validity. Following the mathematical definition, the constraints can be either hard, as they set explicit conditions for the solutions that are required to be satisfied, or soft, as they set conditions that penalize the fitness function if they are not satisfied [18].

We have conceptualized a module called *continuous* that contains different problem types from the continuous optimization field. In this release, the module contains one class called *Box*: a simplistic variant of a constrained continuous problem in which the parameters can take any real number within a given range of values, the box (also known as hyperrectangle), which can be regular case when the bounds are the same for every dimension or irregular when each dimension is allowed to have different bounds. The search space of an instance of the continuous box problem consists of the following keyvalue pairs.

- "constraints" is a tensor that holds the lower and the upper bounds for the search space's box. When the box is intended to be regular (i.e., all its dimensions are equally sized), it tensor holds only two values, each representing the lower and the upper bounds of each of the *D* dimensions of the problem, respectively. When the box is intended to be irregular, the tensor is a 2 × *D* matrix. In such case, the first and the second row represent the lower and the upper bounds for each of the *D* dimensions of the problem, respectively.
- *"n_dims"* is an integer value representing the dimensionality (*D*) of *S*.

When solving hard-constrained continuous problems, some authors in the scientific community bound the solutions to prevent the searching in infeasible regions [19]. The bounding mechanism generally consists of a random re-initialization of the solution on the outlying dimension. For this reason, besides the triplet *sspace*, *ffunction*, and *min_*.

an instance of the box problem includes an additional instance-variable called *bound*, which can optionally activate the solution bounding by assigning it the value *True*. When *bound* is set to *False*, the outlying solution automatically receives the "worst" fitness score (corresponding to the largest or the smallest value allowed by the underlying data type).

Similarly to some popular optimization libraries, such as [6,8], in this release, we implement a wide set of popular continuous optimization test functions (13 in this release): Ackley, Branin, Discus, Griewank, Hyper-ellipsoid, Kotanchek, Mexican Hat, Quartic, Rastrigin, Rosenbrock, Salomon, Sphere, and Weierstrass. The formal definitions and characteristics of the aforementioned functions can be found in [20,21].

Appendix A.1, in the appendix, provides an example of how to create an instance of *Box*. Note that, in Section B, examples will be presented of how to solve this problem by using different iterative search algorithms contained in the current release of the library.

2.2. Combinatorial Optimization Problems

When solving an instance of a combinatorial optimization problem, one is generally interested in an object from a finite or, possibly, a countable infinite set that satisfies certain conditions or constraints. Such an object can be an integer, a set, a permutation, or a graph [15]. This section introduces two fundamental and popular problems in the combinatorial optimization field that are implemented in the library's current release: the traveling salesman problem (TSP) and the knapsack problem.

2.2.1. The Traveling Salesman Problem

The TSP is a popular NP-hard combinatorial problem, of high importance in theoretical and applied computer science and operations research. It inspired several other important problems, such as vehicle routing and traveling purchaser [22]. In simple terms, the traveling salesman must visit every city in a given region exactly once and then return to the starting point. The problem proposes the following question: given the cost of travel between all the cities, how should the itinerary be planned to minimize the total cost of the entire tour.

We have conceptualized an eponymous module, designed to contain major variants of the TSP. In this release, the module contains one class called *TSP*. The search space of an instance of *TSP* consists of the following key-value pairs:

- "*distances*" is an *n* × *n* tensor of type *torch.float*, which represents the distance's matrix for the underlying problem. The matrix can be either symmetric or asymmetric. A given row *i* in the matrix represents the set of distances between the "city" *i*, as being the origin, and the *n* possible destinations (including *i* itself).
- "origin" is an integer value representing the origin (i.e., the point from where the "traveling salesman" departs).

Appendix A.2, in the appendix, provides an example of how to create an instance of *TSP*, whereas Appendix B demonstrates how to solve this problem by using different iterative search algorithms.

2.2.2. Knapsack

In a knapsack problem, one is given a set of items, each associated with a given value and size (such as the weight and/or volume), and a "knapsack" with a maximum capacity; solving an instance of a knapsack problem implies to "pack" a subset of items into the knapsack, so that the items' total size does not exceed the knapsack's capacity, and their total value is maximized. If the total size of the items exceeds the capacity, a solution is considered unfeasible. There is a wide range of knapsack-based problems, many of which are NP-hard, and large instances of such problems can be approached only by using heuristic algorithms [23]. In this release, the library contains two variants: the "0–1" and the "bounded" knapsack problems, implemented in the module *knapsack* as classes *Knapsack01* and *KnapsackBounded*, respectively. In the first, each item *i* can be included in the solution only once; as such, the solutions are often represented as binary vectors.

In the second, *i* can be included in the solution ub_i times, at most; as such, the solutions are often represented as integer vectors. Concerning the latter, in our implementation, we also allow the user to define not only the upper bound for *i* (ub_i), but also the lower bound (lb_i). That is, we allow the user to specify the minimum and the maximum number of times an item *i* can be present in a candidate solution. The search space of an instance of *Knapsack01* problem, a subclass of *Problem*, consists of the following key-value pairs:

- *"capacity"* as the maximum capacity of the "knapsack";
- "n_dims" as the number of items in S;
- "weights" as the collection of items' weights defined as a vector of type torch.float;
- "values" as the collection of items' values defined as a vector of type torch.float.

The search space of an instance of *KnapsackBounded* problem, a subclass of *Knapsack01*, also comprises the key "*bounds*" which holds a $2 \times n$ tensor representing the minimum and the maximum number of copies allowed for each of the *n* items in *S*.

Appendix A.3, in the appendix, provides an example of how to create an instance of *Knapsack01* and *KnapsackBounded*, whereas Appendix B demonstrates how to solve this problem type.

2.3. Supervised Machine Learning Problems (Approached from the Perspective of Inductive Programming)

Inductive program synthesis (also known as inductive programming) is a subfield in program synthesis that studies program generation from incomplete information, namely, from the examples for the desired input/output behavior of the program [24,25]. Genetic programming (GP) is one of the numerous approaches for the inductive synthesis characterized by performing the search in the space of syntactically correct programs of a given programming language [25].

In the context of supervised machine learning (SML) problem solving, one can define the task of a GP algorithm as the program/function induction from input/output-examples that identifies the mapping $f : S \to \mathbb{R}$ in the best possible way, generally measured through solution's generalization ability on previously unseen data.

Given the definitions provided above and to support an automatic program's induction, we conceptualized a module called *inductive_programming* which in this release implements two different problems. One is called *SML*, a subclass of *Problem*, and aims to support the SML problem solving, more specifically the symbolic regression and binary classification, by means of standard GP and its local-search variants. The second, called *SMLGS*, aims to provide an efficient support for the same tasks addressed instead by means of geometric semantic GP (GSGP), following the implementation proposed in [26]. The major difference between the two is that the latter does not require storing the GP trees in memory, as it relies on memoization techniques.

The search space for an instance of *SML* must contain the problem's dimensionality (in the context of SML this corresponds to the number of input features), and those GP-specific parameters that characterize and delimit *S*. These can be the set of functions and constants from which programs are built, the maximum bound for the trees' initial depth and their growth during the search (which can be seen as a constraint to solutions' validity), and so forth. The following list of key-value pairs fully describes the search space for an instance of *SML*:

- "n_dims" is the number of input features (also known as input dimensions) in the underlying SML problem;
- "function_set" is the set of primitive functions;
- *"constant_set"* is the set of constants to draw terminals from;
- *"p_constants"* is the probability of generating a constant when sampling a terminal;
- *"max_init_depth"* is the trees' maximum depth during the initialization;
- *"max_depth"* is the trees' maximum depth during the evolution;
- *"n_batches"* is number of batches to use when evaluating solutions (more than one can be used).

Besides the traditional triplet *sspace*, *ffunction*, and *min*_ the constructor of *SML* additionally receives two objects of type *torch.utils.data.DataLoader*, called *dl_train* and *dl_test*, which represent training and test (also known as unseen) data, respectively. In the proposed library, we decided to rely upon PyTorch's data manipulation facilities, such as *torch.utils.data.Dataset* and *torch.utils.data.DataLoader* [27], for the following reasons: simplicity and flexibility of the interface, randomized access of the data by batches, and the framework's popularity (as such, familiarity with its features). Moreover, the constructor of *SML* receives another parameter, called *n_jobs*, which specifies the number of jobs to run in parallel when executing trees (we rely on joblib for parallel computing [28]).

The search space for an instance of *SMLGS* does not vary from the one of *SML* except in the fact that it does not take "*max_depth*" as the growth of the individuals in GSGP is an inevitable and necessary consequence of semantic operators' application; thus, restricting the depth of the individuals is unnecessary. The constructor of *SMLGS* is significantly different from the *SML* in the sense that data are not manipulated through PyTorch's data-loaders; instead, it uses the input and the target tensors (*X* and *y*) directly (similar to what is done in scikit-learn [29]). This difference was motivated by implementation guidelines in [26]. The module *gpol.utils.datasets* provides a set of built-in regression and classification datasets.

Appendix A.4, in the appendix, provides an example of how to create an instance of *SML* and *SMLGS*, whereas Appendix B demonstrates how to solve this problem type.

3. Iterative Search Algorithms

To solve a problem's instance, one needs to define an optimization algorithm. This library focuses on the iterative search algorithms (also known as metaheuristics), and the current release comprises their stochastic branch.

One of the main ideas of the proposed library is to maximally separate the algorithms' implementation from the problems' details. The highest manifestation of this aim translates into the possibility to apply a given algorithm for any kind of problem, even if solutions' generalization ability is a concern. We were able to achieve this characteristic thanks to an abstraction of the metaheuristics from the solutions' representation and search-related operators, such as initializers, selectors, mutators and crossovers. The block diagram presented in Figure 1 reflects a high-level overview of how the algorithms relate to the problems' instances and operators.

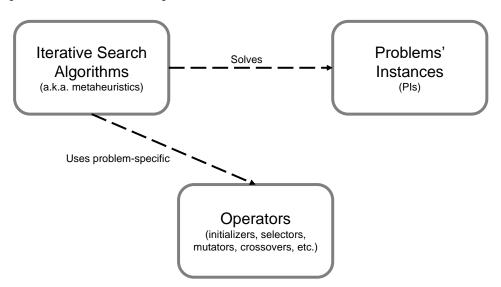


Figure 1. A high-level overview of algorithms', problems' and operators' relationships through a block-diagram.

Based on the number of candidate solutions they handle at each step, the metaheuristics can be categorized into Single-Point (SP) and Population-Based (PB) approaches. The search procedure in the SP metaheuristics is generally guided by the information that is provided by a single candidate solution from S, usually the best-so-far solution, that is gradually evolved in a well-defined manner in hope to find the global optimum. The Hill Climbing and Simulated Annealing, which will be discussed in Section 3.2), are examples of SP metaheuristics. Contrarily, the search procedure in PB metaheuristics is generally guided by the information shared by a set of candidate solutions and the exploitation of the collective behavior in different ways. In abstract terms, one can say that every PB metaheuristics shares, at least, the following two features: an object representing the set of simultaneously exploited solutions (i.e., the population), and a procedure to "move" them across S [30].

In abstract terms, a metaheuristic starts with a point in *S* and searches, iteration by iteration, for the best possible solution in the set of candidate solutions, according to some criterion. Usually, the stopping criterion is the maximum number of iterations specified by the user [30]. Following this rationale, we have conceptualized an abstract class called *SearchAlgorithm*, characterized by the following instance attributes:

- *pi* is an instance of an optimization problem (i.e., what to solve/optimize);
- *best_sol* is the best solution found by the search procedure;
- *initializer* is a procedure to generate the initial point in *S*; and
- *device* is the specification of the processing device (i.e., whether to perform computations on the CPU or the GPU).

Theoretically, to solve a problem's instance, the search procedure of an iterative metaheuristic comprises two main steps:

- Initializing the search at a given point in *S*.
- Solving a problem's instance by iteratively searching, throughout *S*, for the best possible solution according to the criteria specified in the instance. Traditionally, the termination condition for an iterative metaheuristic is the maximum number of iterations, and it constitutes the default stopping criterion implemented in this library (although the user can specify a convergence criterion, and the search can be automatically stopped before completing all the iterations).

The two aforementioned steps are materialized as abstract methods _initialize and solve. Every implemented algorithm in the scope of this library is an instance of *SearchAlgorithm*, meaning that it must implement those two methods. Note that the _initialize is called within the solve, whereas the latter is to be invoked by the main script. The signature for the solve does not vary among different iterative metaheuristics and is made of the following parameters:

- *n_iter* is the number of iterations to execute a metaheuristic (functions as the default stopping criterion).
- tol is the minimum required fitness improvement for n_iter_tol consecutive iterations to continue the search. When the fitness the current best solution is not improving by at least tol for n_iter_tol consecutive iterations, the search will be automatically interrupted.
- *n_iter_tol* is the maximum number of iterations to not meet *tol* improvement.
- *start_at* is the initial starting point in *S* (i.e., the user can explicitly provide the meta-heuristic a starting point in *S*).
- *test_elite* is an indication whether to evaluate the best-so-far solution on the test partition, if such exists. This regard only those problem types which operate upon training and test cases, this allow one to assess solutions' generalization ability.
- verbose is the verbosity level of the search loop.
- *log* is the detail level of the log file (if such exists).

Being the root of all the metaheuristics, the *SearchAlgorithm* class implements the following utility methods:

 _get_best compares two candidate solutions based on their fitness values and returns the best; _get_worst compares two candidate solutions based on their fitness values and returns the worst.

Furthermore, the class defines two abstract methods that have to be overridden by the respective subclasses:

- _create_log_event is designed to create a log-event for writing search-related data on the log-file;
- _verbose_reporter is designed to report search-related information on the console.

Figure 2 illustrates the UML diagram of the *SearchAlgorithm* class and its subclasses, which are described in the rest of this section.

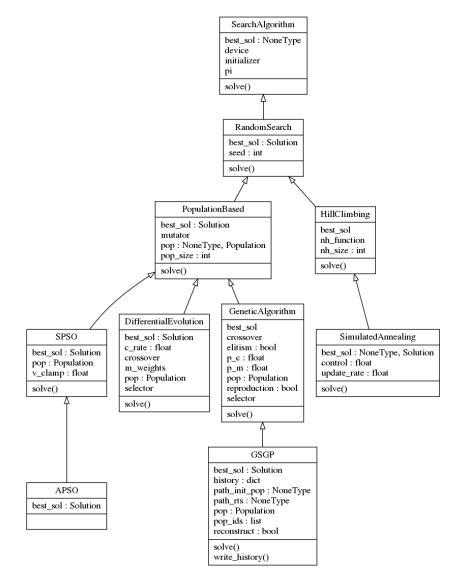


Figure 2. UML diagram of the algorithm class *SearchAlgorithm* and relative subclasses, as implemented in GPOL.

3.1. Random Search

The random search (RS) can be seen as the first rudimentary stochastic metaheuristic for problem solving. Its strategy, far away from being "intelligent", consists of randomly sampling *S* for a given number of iterations. In the scientific community, RS is frequently used in the benchmarks as the baseline during the algorithms' performance assessment. Following this rationale, one can conceptualize the RS at the root of the hierarchy of "intelligent" metaheuristics; from this perspective, it is meaningful to assume that metaheuristics

11 of 34

donated with "intelligence", like Simulated Annealing or Genetic Algorithms, might be seen as improvements upon RS, thereby branching from it.

Following this rationale, we have conceptualized a class called *RandomSearch*, a subclass of *SearchAlgorithm*, characterized by the following instance attributes:

- pi, best_sol, initializer, and device, which are inherited from the SearchAlgorithm;
- seed which is a random state for the pseudo-random numbers generation (an integer value).

As a subclass of the *SearchAlgorithm*, the *RandomSearch* implements the methods _initialize, solve, _create_log_event and _verbose_reporter. Moreover, it implements _get_random_sol, a method that (1) generates a random representation of a candidate solution by means of the *initializer*, (2) creates an instance of type *Solution*, (3) evaluates an instance's representation, and (4) returns the evaluated object.

Appendix B.1 demonstrates how to create an instance of *RandomSearch* and apply it in different problem solving.

3.2. Local Search

The local search (LS) algorithms can be seen among the first intelligent search strategies that improve the functioning of the RS. They rely upon the concept of neighborhood which is explored at each iteration by sampling from S a limited number of neighbors of the best-so-far solution. Usually, the LS algorithms are divided in two branches. In the first branch, called hill climbing (HC), or hill descent for the minimization problems, the best-so-far solution is replaced by its neighbor when the latter is at least as good as the former. The second branch, called simulated annealing (SA), extends HC by formulating a non-negative probability of replacing the best-so-far solution by its neighbor when the latter is worse. Traditionally, such a probability is small and time-decreasing. The strategy adopted by SA is especially useful when the search is prematurely stagnated at a locally sub-optimal point in S.

Given the definitions provided above, we have conceptualized a module called *local_search*, which contains different LS meta-heuristics. In this release, we implement the HC and SA algorithms. The former is materialized as a subclass of the *RandomSearch*, called *HillClimbing*, whereas the latter is materialized as a subclass of *HillClimbing*, called *SimulatedAnnealing*.

To solve a given problem's instance, a LS algorithm mainly requires problem-specific initialization and neighborhood functions. For example, the candidate solutions for the 0-1 Knapsack problem are, technically, fixed length vectors of Boolean values; as such, a neighbor should also be an equal vector of the same data type, whose values are in a "neighboring" arrangement. Given that the initialization, and in the case of LS, the neighbors' generation functions are provided at the moment of algorithms' instantiating, one can create an instance of *RandomSearch*, *HillClimbing*, or *SimulatedAnnealing* to solve potentially any kind of problem, whether it is continuous, combinatorial, or inductive program synthesis for SLM problem solving. The only two things one has to take in consideration are the correct specification of the search space and the operators for a given problem type.

3.2.1. Hill Climbing (HC)

HC is a popular meta-heuristics in the field of optimization which has been successfully applied in several domains, including continuous and combinatorial optimization [31]. Moreover, there is evidence of the successful adaptation of HC in the context of inductiveprogramming synthesis for neuroevolution [32]. In general terms, HC searches for the best possible solutions by iteratively sampling a set of neighbors of the current best solution, using the neighborhood function, and choosing the one with the best fitness. Within this library, the HC algorithm is materialized through the class *HillClimbing*, subclass of *RandomSearch* and it is characterized by the following instance attributes:

• *pi, initializer, best_sol, seed,* and *device* are the instance attributes inherited from *RandomSearch*;

- *nh_size* is the neighborhood's size;
- *nh_function* is a procedure to generate *nh_size* neighbours of a given solution (the neighbour-generation function).

The main distinctive characteristics of the *HillClimbing* class can be expressed through the logic that guides the search-procedure, which is implemented in the overridden **solve** method. Additionally, the class implements a private method, called **_get_best_nh**, which returns the best neighbor from a given neighborhood. Figure 3 represents the search procedure of a HC algorithm that is mirrored in the **solve** method.

Hill Climbing:	
----------------	--

.

- randomly generate one (feasible) initial solution *i* in *S*;
 - repeat until satisfaction of stopping criterion (e.g., number of iterations):
 - generate *nh_size* neighbors of *i*;
 - select the best solution *j* from the neighborhood, according to fitness function *f*;
 - if the fitness of solution j is better or equal than the fitness of solution i then set i := j;
- return *i*

Figure 3. Procedural steps of hill climbing.

3.2.2. Simulated Annealing (SA)

The HC algorithm suffers from several limitations, namely, it frequently becomes stuck at the local optima. To overcome this problem, the scientific community proposed several approaches, among them the SA algorithm that also uses the notion of the neighborhood [14]. One thing that distinguishes SA from HC is an explicit ability to escape from the local optima. This ability was conceived by simulating, in the computer, a well-known phenomenon in metallurgy called annealing (which is why the algorithm is called simulated annealing). Following what happens in metallurgy, in SA, the transition from the current state (the best-so-far candidate solution *i*), to a candidate new state (a neighbor of i), can happen for two reasons: either because the candidate state is better, or following the outcome of an acceptance probability function-a function that probabilistically accepts a transition toward the new candidate state, even if it is worse than the current state, depending on the the states' energy (fitness) and a global (time-decreasing) parameter called the temperature (t) [14]. From this perspective, SA can be seen as an attempt to improve upon HC by adding more "intelligence" in the search strategy. Within this library, the SA algorithm is materialized through the class *SimulatedAnnealing*, subclass of *HillClimbing*, and it is characterized by the following instance attributes:

- pi, initializer, nh_function, nh_size, best_sol, seed, and device are instance attributes inherited from HillClimbing;
- control is the control parameter (also known as temperature);
- update_rate: rate of control's decrease over the iterations.

The Figure 4 provides the main steps of SA (for a maximization problem), that are mirrored in the **solve** method of *SimulatedAnnealing* class.

Simulated Annealing:

- randomly generate one (feasible) initial solution *i* in *S*;
- repeat until satisfaction of stopping criterion (e.g., number of iterations):
 - repeat L_k times (where L_k stands for the number of transitions or neighbors):
 - * by means of a neighborhood function, select a neighbor $j \in N(i)$, where N(i) is the neighborhood of *i*;
 - * if $f(j) \ge f(i)$, set i := j, where f is the fitness function;

* else if
$$e^{-\frac{r}{t}} > r$$
, set $i := j$, where $r \sim U_{(0, 1]}$;

update the temperature parameter *t*

(traditionally, $t = t * u_{rate}$, where u_{rate} is the temperature's update rate).

• return *i*;

Appendix B.2 demonstrates how to create an instance of *SimulatedAnnealing* and apply it in different problem solving.

3.3. Population-Based Algorithms

Given the fact we are aiming at a library focused on SP and PB metaheuristics, we have conceptualized an abstract class called *PopulationBased*, a subclass of *RandomSearch*, as it improves the latter by means of "collective intelligence." The class *PopulationBased* is the root of all the PB-metaheuristics and is characterized by the following instance attributes:

- *pi, initializer, best_sol, seed,* and *device* are inherited from the *RandomSearch*;
- pop_size is the number of candidate solutions to exploit simultaneously at each step (i.e., the population's size);
- *pop* is an object of type*Population* representing the set of simultaneously exploited candidate solutions (i.e., the population);
- *mutator* is a procedure to "move" the candidate solutions across S.

The current release of GPOL presents five PB metaheuristics: genetic algorithm (GA), genetic programming (GP), geometric semantic genetic programming (GSGP), differential evolution (DE) and particle swarm optimization (PSO). The latter is present in two variants that differ in the precedence candidate solutions (called *particles*) update their positions: synchronous-PSO (SPSO) and asynchronous-PSO (APSO). The objective of the following sections is to describe these algorithms and show how they can be used to solve different problems.

3.3.1. Genetic Algorithms (GAs)

Genetic algorithms (GAs) is a metaheuristic introduced by J. Holland [33], which was strongly inspired by Darwin's theory of evolution by means of natural selection [34]. Conceptually, the algorithm starts with a random-like population of candidate solutions (called *chromosomes*). Then, by mimicking the natural selection and genetically-inspired variation operators, such as the crossover and the mutation, the algorithm *breeds* a population of the next-generation candidate solutions (called the *offspring* population, *P'*), which replaces the previous population (also known as the *parent* population, *P*). This procedure is iterated until reaching some stopping criteria, such as a maximum number of iterations (also called *generations*) [35].

Following the above-presented rationale, we have conceptualized a class called *Geneti-cAlgorithm*, subclass of *PopulationBased*, characterized by the following instance attributes:

- pi, initializer, best_sol, pop_size, pop, mutator, seed, and device are inherited from PopulationBased;
- *selector* is the selection operator;
- crossover is the crossover variation operator;
- *p_m* is the probability of applying mutation variation operator;
- *p_c* is the probability of applying crossover variation operator;
- *elitism* is a flag which activates elitism during the evolutionary process; and
- *reproduction* is a flag that states whether the crossover and the mutation can be applied on the same individual (case when *reproduction* is set to *True*). If *reproduction* is set to *False*, then either crossover or mutation will be applied (this resembles a GP-like search procedure).

Figure 5 presents the main steps of the **solve** method in the *GeneticAlgorithm* class. Moreover, the class implements a private method, called **_elite_replacement**, which directly replaces P with P' if the elite is the best offspring; otherwise, when the elite is the best parent, P is replaced with P' and the elite is transferred to P' (by replacing a randomly selected offspring).

Genetic Algorithm

- create a random initial population *P* of size *n*;
- repeat until satisfaction of stopping criterion (e.g., number of iterations/generations):
 - calculate the fitness \forall individual *i* in *P*;
 - create an empty population P'—the population offspring;
 - repeat until P' contains n individuals:
 - * chose the main genetic operator: crossover, with probability p_c or reproduction with probability $(1 p_c)$;
 - * select two individuals—the parents—by means of a selection algorithm;
 - apply the selected main genetic operator to the individuals selected in the previous step;
 - * apply the mutation operator on the resulting offspring with probability p_m
 - insert offspring individuals into P';

- replace P with P'.

• return the best individual in *P*;

Figure 5. Procedural steps of the genetic algorithm.

3.3.2. Genetic Programming (GP)

Genetic programming (GP) is a PB metaheuristic, proposed and popularized by J. Koza [36], which extends GAs to allow the exploration of the space of computer programs. Similarly to other evolutionary algorithms (EAs), GP evolves a set of candidate solutions (the population) by mimicking the basic principles of Darwinian evolution. The evolutionary process involves fitness-based selection of the candidate solutions and their variation by means of genetically-inspired operators (such as the crossover and the mutation) [36,37]. If abstracted from some implementation details, GP can be seen as GA, in which initialization and variation operators were specifically adjusted to work upon treebased representations of the solutions (this idea was inspired by the LISP programming language, in which programs and data structures are represented as trees). Concretely, programs are defined using two sets: a set of primitive functions, which appear as the internal nodes of the trees, and a set of terminals, which represent the leaves of the trees. In the context of SML problem solving, the trees represent mathematical expressions in the so-called Polish prefix notation, in which the operators (primitive functions) precede their operands (terminals). Given that the initialization, selection, and variation operators are provided as constructor's parameters, one can create an instance of *GeneticAlgorithm* to solve potentially any kind of problem, whether it is of continuous, combinatorial, or inductive program synthesis nature. The only two things one has to take into consideration are (1) the correct specification of the problem-specific S and (2) the operators. Following this perspective, by creating an instance of the class *GeneticAlgorithm* with, for example, ramped half-and-half (RHH) initialization, tournament selection, swap crossover and sub-tree mutation, all of them implemented in this library, one obtains a standard GP algorithm. Recall that a similar flexible behaviour is present in the branch of LS algorithms. By providing HC or SA with, for example, grow initialization and sub-tree mutation, one obtains a LS-based program induction algorithm.

Appendix B.3 demonstrates how to create an instance of *GeneticAlgorithm* and apply it in different problem solving.

3.3.3. Geometric Semantic Genetic Programming (GSGP)

Geometric semantic genetic programming (GSGP) is a variant of GP in which the socalled geometric semantic operators (GSOs) replace the standard crossover and mutation operators [38].

GSOs gained popularity in the GP community [39–43] because of their geometric property of inducing a unimodal error surface (characterized by the absence of locally optimal solutions) for any SML problem, which quantifies the quality of candidate solutions by means of a distance metric between the target and their output values (also known as semantics). The formal proof of this property can be found in [38,44].

A geometric semantic crossover (GSC) generates, as the unique offspring of parents $T_1, T_2 : \mathbb{R}^n \to \mathbb{R}$, the expression: $T_{XO} = (T_1 \cdot T_R) + ((1 - T_R) \cdot T_2)$, where T_R is a random real function whose output values range in the interval [0, 1]. Moraglio and coauthors [38] show that GSC corresponds to geometric crossover in the semantic space (i.e., the point representing the offspring stands on the segment joining the points representing the parents). Consequently, the GSC inherits the key property of geometric crossover: the offspring is never worse than the worst of the parents.

A geometric semantic mutation (GSM) returns, as the result of the mutation of an individual $T : \mathbb{R}^n \to \mathbb{R}$, the expression: $T_M = T + ms \cdot (T_{R1} - T_{R2})$, where T_{R1} and T_{R2} are random real functions with a codomain in [0, 1] and ms is a parameter called the mutation step. Similarly to GSC, Moraglio and coauthors show that GSM corresponds to a box mutation on the semantic space. Consequently, the operator induces a unimodal error surface on any SML problem.

The demonstration of how GSM induces a unimodal error surface can be found in Figure 6, which represents a chain of possible individuals that could be generated by applying GSM several times and their corresponding semantics (left and right subfigures, respectively). Here, for the sake of visualization, we present a simple 2D semantic space, where each solution is represented by a point (this corresponds to the case when there are only two training instances). The known global is represented with a red star. Each point in the figure is "surrounded" by a gray dotted square of side *ms*, which corresponds to the mutation's step inside which the GSM allows solutions to move. As one can see, GSM's application allows for moving a given solution in any position inside the square, including the one that approximates it to the target. Thus, GSM implies that there is always a possibility of getting closer to the target. This implies that no local optima, except the global optimum, can exist, and the fitness landscape for this problem is unimodal. The gray arrows map the genotypic space to the phenotypic and highlight GSM's capability of generating a transformation on the trees' syntax, which has an expected effect on their semantics [44].

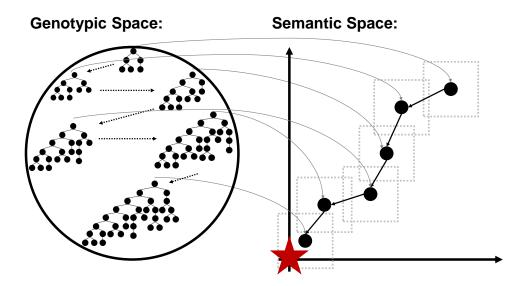


Figure 6. A simple visual demonstration of GSM's genotype-phenotype mapping and its property of introducing a unimodal error surface on any SML problem. Adapted from [44].

However, as Moraglio et al. [38] noted, GSOs create offspring that are substantially larger than their parents are. Moreover, the fast growth of the individuals' size rapidly turns the fitness evaluation to slow, making the system unusable. As a solution to this problem, Castelli et al. [45] proposed a computationally efficient implementation of GSOs, making them usable in practice.

Given the growing importance of GSOs, we decided to include them in our library, following the efficient implementation guidelines proposed in [26]. More specifically, we implemented GSGP through a specialized class called *GSGP*, a subclass of *GeneticAlgorithm*, which encapsulates the aforementioned efficient implementation of GSOs and is intended to work in conjunction with *SMLGS* (which was also specially designed to incorporate the aforementioned guidelines). The class *GSGP* is characterized by the following instance attributes:

- pi, best_sol, pop_size, pop, initializer, selector, mutator, crossover, p_m p_c, elitism, reproduction, seed, and device are inherited from the *GeneticAlgorithm* class.
- _reconstruct is a flag stating whether the initial population and the intermediary random trees should be disk-cached. If the value is set to "False", then there is no possibility of reconstructing the individuals after the search is finished; this scenario is useful to conduct the parameter tuning, for example. If the value is set to "True", then the individuals can be reconstructed by means of an auxiliary procedure (the function gpol.utils.inductive_programming.prm_reconstruct_tree) after the search is finished; this scenario is useful when the final solution needs to be deployed, for example.
- *path_init_pop* is a connection string toward the initial population's repository.
- *path_rts* is a connection string toward the random trees' repository.
- pop_ids are the IDs of the current population (the population of parents).
- *history* is a dictionary which stores the history of operations applied on each offspring. In abstract terms, it stores a one-level family tree of a given offspring. Specifically, *history* stores as a key the offspring's ID, as a value a dictionary with the following key-value pairs:
 - *"Iter"* is the iteration's number;
 - "Operator" is the variation operator that was applied on a given offspring;
 - *"T1"* is the ID of the first parent;
 - "T2" is the ID of the second parent (if GSC was applied);
 - "*Tr*" is the ID of a random tree;
 - *"ms"* is mutation's step (if GSM was applied);
 - *"Fitness"* is the offspring's training fitness.

Moreover, it implements a method called *write_history*, which writes locally (following a user-specified path) the *history* dictionary as a table in a comma-separated value (csv) format. This file will feed the aforementioned reconstruction algorithm.

Appendix B.4 demonstrates how to create an instance of *GSGP* and apply it in different problem solving, whereas Appendix B.5 demonstrates how to reconstruct an individual generated by means of *GSGP*.

3.3.4. Differential Evolution (DE)

Differential evolution (DE) is another type of metaheuristic that we have considered including in our library. Storn and Price in 1995 [46,47] originally designed this PB metaheuristic for solving continuous optimization problems in 1995. The algorithm shares many similar features with GA, as it involves maintaining a population of candidate solutions, which are exposed to iterative selection and variation (also known as *recombination*). Nevertheless, DE differs substantially from GA in how the selection and the variation are performed. The parent selection is performed at random, meaning that all the chromosomes have an equal probability of being selected for mating, regardless of their fitness. The variation consists of two steps: mutation and crossover. Numerous different operators were proposed so far [48,49]; however, in this release, we have considered including their original versions [46]. For each parent member (called the *target* vector), the mutation creates a mutant based on the scaled difference between two randomly selected parents, added to a third (random) population member. The scaling factor *F*, which controls the amplification of the differential variation, usually lies in [0.4, 1] as reported in [50]. In binomial crossover, the type of crossover we have included in the library, the elements

of the resulting *mutant* (called the *donor*) are exchanged, with probability C_r , with the elements of one of the previously selected parents (called the *target*). That is, the crossover is performed on each of the D indexes of the donor with a probability C_r by exchanging its values with the target vector. The resulting vector, frequently called the *trial* vector, is then compared with the respective target and the best solution passes to the next iteration.

Following the above-presented rationale, we have conceptualized a class called DifferentialEvolution, a subclass of PopulationBased, characterized by the following instance attributes:

- pi, initializer, best_sol, pop_size, pop, mutator, seed, and device are inherited from the *PopulationBased*;
- selector is an operator that selects parents for the sake of mutation;
- crossover: crossover operator.

At this point, it becomes necessary to clarify some aspects of the nomenclature. Although, in the scope of the original nomenclature, *selection* stands for the procedure that decides whether trial vectors should become members of the next generation, in this library, selection represents the process of selecting parents for the sake of mutation. This process can be conducted at random, as in the original definition of DE, or can be a function of a solution's fitness. The *selection*, as understood by the DE, is implemented in a private method called _replacement: it compares each trial vector with its respective target and returns the most fit solution.

Figure 7 presents the main steps that the solve method of DifferentialEvolution class implements.

Differential Evolution:

- create a random initial population *P* of size *n*;
 - repeat until satisfying some stopping criterion (like the number of iterations/generations):
 - calculate the fitness \forall parameter vector x_i (also known as an individual) in P;
 - create an empty population P'—the population of offspring;
 - repeat until P' contains n individuals:
 - for a given x_i from P (from now target vector), randomly select three other parameter vectors x_{r1} , x_{r2} and x_{r3} ;
 - apply the mutation operator to obtain the donor vector (also known as a mutant). Assuming DE/RAND/1 strategy: $v_i = x_{r1} + F(x_{r2} - x_{r3})$, where *F* is a mutation factor;
 - apply the crossover operator to obtain the trial vector u_i . Assuming binomial crossover with a probability cr:
 - $v_{i,j}$ if $\sim U(0, 1) \leq cr$ $x_{i,j}$ if $\sim U(0, 1) \geq cr'$ j = 1, ..., D (i.e., the dimensionality), and $\sim U(0, 1)$ a random float in [0,1];
 - evaluate u_i ;
 - select the most fit candidate solution from the set $[x_i, u_i]$ and insert it into P';
 - replace *P* with P'.
- return the best individual in *P*;

Figure 7. Procedural steps of differential evolution.

It is worth highlighting the high flexibility of the implementation: because of the parents' selection operator, the mutation and crossover functions are provided as parameters of DifferentialEvolution, and one can easily personalize this PB metaheuristic.

Appendix B.6 demonstrates how to create an instance of DifferentialEvolution and apply it in different problem solving.

3.3.5. Particle Swarm Optimization

Particle swarm optimization (PSO) is another form of PB metaheuristic, developed by Eberhart and Kennedy in 1995 [51]. Contrarily to previously presented EAs, PSO was inspired by the social behavior of living organisms, such as birds and fish, when looking for food sources. Following PSO's nomenclature, a population is called *swarm*, and a candidate solution is a *particle*.

In PSO, the position of particle *p* at iteration *i*, formally represented as $\vec{x}_{v,i}$, is updated at each iteration based on a procedure that takes into account two components: particle's and swarm's best-so-far positions. The former (also known as the local best) relates to the cognitive component of the particle (i.e., its *memory*). The latter (also known as the global best) relates to the social component of the particle (i.e., its cooperation with surrounding neighbors). Since the introduction of PSO, the scientific community has proposed numerous variations to improve its effectiveness. In our library, we rely on the variant of *gbest* PSO proposed by Shi and Eberhart in 1998 [52], where authors have introduced a new parameter, called inertia weight (w). Formally, the procedure for a particle's position update is defined as $\vec{x}_{(p,i)} = \vec{x}_{(p,i-1)} + \vec{v}_{(p,i)}$, such that $\vec{v}_{(p,i)} = w * \vec{v}_{(p,i-1)} + C_1 \vec{\phi_1} (l \vec{best}_p - \vec{x}_{(p,i-1)}) + C_2 \vec{\phi_2} (g \vec{best} - \vec{x}_{(p,i-1)}),$ where $l \vec{best}_p$ and $g\vec{best}$ represent the local and global best, respectively, with C_1 and C_2 being two positive constants used to scale their contributions in the equation (also known as acceleration coefficients). The quantities ϕ_1 and ϕ_2 are two random vectors whose values follow $\sim U(0, 1)$ at each dimension. Since a large value of w can help to find a good area through exploration in the beginning of the search, and a small w in the end, when typically a good area was found already, a time-decreasing w can be used instead of a fixed one [53].

Following the aforementioned definition of the update-rule, the swarm's positions are updated, taking in consideration the same version of the global best, which was obtained after evaluating the whole swarm at the previous iteration (i - 1). That is, the global best is first identified and then used by all the particles in the swarm. The strength of this update method, frequently called synchronous-PSO (S-PSO), relies in the exploitation of the information. The main steps of S-PSO are represented in Figure 8. Carlisle and Dozier [54] proposed an asynchronous update (A-PSO), in which global best is identified immediately after updating the position of each particle. Hence, particles are updated using incomplete information, enhancing the algorithm's exploratory features. The main steps of A-PSO is represented in Figure 9.

Synchronous Particle Swarm Optimization:

- create a random initial swarm S_w of size n;
- repeat until satisfying some stopping criterion (like the number of iterations/generations):
 - calculate the fitness \forall particle *p* in *S_w*;
 - update the local best $\forall p$ in S_w (the cognitive factor);
 - update the global best in S_w (the social factor);
 - update the velocity $\forall p \text{ in } S_w: v_p(t) = w * v_p(t-1) + C_1 * R_1 * (gBest pos_p(t-1)) + C_2 * R_2 * (lBest_p pos_p(t-1));$
 - update the position $\forall p \text{ in } S_w: pos_p(t) = pos_p(t-1) + v_p(t);$
- return the best individual in *S_w*;

Figure 8. Procedural steps of S-PSO.

After the introduction of A-PSO, one can identify some degree of ambiguity in the scientific community regarding which variant performs better; some pointing to its superiority [55], but others point to the opposite [56]. For this reason, we have decided to include both variants to open the possibility to assessing the impact of synchronization in continuous problem solving. These are implemented as *SPSO* and *APSO* classes. The former extends *PopulationBased*, whereas the latter extends *SPSO*; both require an additional parameter, called *v_clamp* which allows one to bound represents the velocity vector to foster the convergence, as suggested in [53]. The **solve** method for *SPSO* and *APSO* reflects the underlying algorithmic logic which guides the search-procedure. Additionally, both classes implement a private method, called **_update**, which efficiently encapsulates step number 2 from the procedural steps of S-PSO and A-PSO, and constitutes the main difference between the two classes. In the scope of swarm intelligence, the force-generating mechanism that yields $\vec{x}_{(p,i)}$ (and essentially, dictates how how the candidate solutions will "move" across *S*) is encapsulated in the *mutator* function, and is provided as a parameter during algorithms' instantiate-generation. In this sense, the function force-generating

function is completely abstracted from the PSO algorithm, meaning that the user can easily personalize it with any other update-rule, if the interface is respected.

Asynchronous Particle Swarm Optimization:

- create a random initial swarm *S*_w of size *n*;
- repeat until satisfying some stopping criterion (like the number of iterations/generations):
 - calculate the fitness \forall particle *p* in *S_w*;
 - for particle p in S_w :

update the local best of p (the cognitive factor); update the global best of p (the social factor); update the velocity of p: $v_p(t) = w * v_p(t-1) + C_1 * R_1 * (gBest - pos_p(t-1)) + C_2 * R_2 * (lBest_p - pos_p(t-1));$ update the position of p: $pos_p(t) = pos_p(t-1) + v_p(t);$

• return the best individual in S_w ;

Figure 9. Procedural steps of A-PSO.

Appendix B.7 demonstrates how to create an instance of *SPSO* and apply it in different problem solving.

4. Operators

This library provides a broad range of operators that can be classified into three main groups, each stored as a module in a package called *operators*: the initialization (*initializers*), the selection (*selectors*), and the variation (*variators*) groups. A flexible implementation allows the same operators to be used across different metaheuristics, and in some cases, optimization problems. Thus, the operators must follow a predefined signature. The following subsections present the operator groups.

4.1. Initialization

The purpose of an initialization operator, from now on called the "initializer", is to create an initial point in search space *S* of a given problem's instance. From the definition, one can easily derive that these kinds of operators are problem-specific, as such, their execution needs the problem context formalized by *S* itself. Given this rationale, all the initializers implemented in this library are functions that receive at least the *sspace* and the *device* parameters (the latter to indicate on which processing device the solutions should be allocated); this is the case of SP algorithms, such as *RandomSearch, HillClimbing*, and *SimulatedAnnealing*. In the case of PB algorithms, an initializer has one additional parameter, called *n_sols*, which represents the population's/swarm's size. Such branching is necessary because, by definition, not all the PB initialization operators can generate one solution. Additionally, it allows the user to encapsulate a computationally more efficient generation of a set of initial solutions.

The module called *initializers* implements all the necessary initialization functions that can be used to solve any kind of problem admitted in this library. Table 1 enumerates the initializers and indicates for which problem types these can be applied. From the table, the column *Function* represents the name of the implemented initialization function, *OP type* stands for the type of problem for which the respective function can be applied, *MH* represents whether the function was designed for a SP or PB metaheuristic, and finally, the column *Description* briefly describes each function.

As will be shown with more detail in Section 4.3, the library's interface restricts the variation operators' parameters to solutions' representation (only). However, some of the GP's variation operators generate random trees, such as the sub-tree mutation and the geometric semantic operators, and their enclosing scope does not contain enough information to perform the variation operation. To remedy this situation, Python closures are used to provide the variation functions with the necessary outer scope for the trees' initialization (the search space). In this sense, the prefix "prm" (means parametric), for

grow and **full**, represents the usage of a Python closure; for example, **prm_grow** is a special adaptation of the **grow** function that accepts as a parameter the *S* of a given problem's instance. Additionally, this solution allows one to have a deeper control over the operators' functioning—an important feature for the research purposes.

Function	ОР Туре	MH	Description
prm_rnd_vint(lb, ub)	Knapsack	SP	vector generated under $\sim U\{lb, ub\}$
prm_rnd_mint(lb, ub)	Tumpouen	PB	matrix generated under $\sim U\{lb, ub\}$
rnd_vshuffle	TSPSP		permutation vector of cities
rnd_mshuffle	151	PB	permutation matrix of cities
rnd_vuniform	Continuous	SP	vector generated under $\sim U(lb, ub)$
rnd_muniform	Contaituo us	PB	matrix generated under $\sim U(lb, ub)$
grow			LICD trace encoded with Green mothed [20]
prm_grow(sspace)		CD	LISP tree created with Grow method [36]
full	SML-IP	SP ML-IP	LICD tage amount of switch Facility of the defact
prm_full(sspace)			LISP tree created with Full method [36]
rhh			list of LISP trees created with RHH [36]
prm_edda		PB	list of LISP trees created with EDDA [57,58

Table 1. Descriptions of the initializers implemented.

4.2. Selection

A portion of the existing population is selected to breed a new generation. Individual solutions are selected through a fitness-based process, through which better solutions (as measured by a fitness function) are typically more likely to be selected. Certain selection methods rate the fitness of each solution and preferentially select the best solutions. Other methods rate only a random sample of the population, as the former process may be time-consuming.

The purpose of a selection operator, from now on called the "selector", is to select a subset of individuals from the parent population for the sake of "breeding" (simulated through the application of the variation operators, to be described in the next subsection). The parent selection is traditionally fitness-based (i.e., the likelihood of selecting an individual increases with its fitness). From the definition, one can already deduce that this kind of operator is (1) specific to the population-based metaheuristics, namely, the branch of evolutionary algorithms, and (2) typically representation-free, as such they do not depend on a specific type of problem. Given this rationale, all the selectors implemented in this library are functions that receive the reference to the parent population (an object of type *Population* from where to select an individual), and the optimization's purpose (*min_*).

The module called *selectors* implements all the necessary selectors that can be used to solve any kind of problem admitted in this library. Table 2 enumerates them and describes their functionality. More specifically, the column *Function* represents the name of the implemented initialization function; *MH type* identifies the type of metaheuristic for which the selector can be used; and finally, the column *Description* briefly describes each function.

As previously mentioned, all the selectors in this library accept two parameters: *Population* and *min_*. This configuration suits the majority of selectors. However, some operators require a larger enclosing scope; this is the case of tournament selection which requires an additional parameter: the selection's pressure. To remedy this situation, Python closures are used to provide the selectors with the necessary outer scope. In this sense, the prefix "prm" in **prm_tournament** represents the usage of a Python closure which allows the user to parametrize the necessary pressure. Similarly, **prm_dernd_selection** receives an outer parameter called *n_sols*, which tells the function how many random vectors to

select for the sake of the DE's mutation. In this sense, the parameter *n_sols* allows for easily including different DE mutation strategies, as these might include different amounts of random vectors.

Table 2. Descriptions of the selectors implemented.

Function	МН Туре	Description	
prm_tournament(pressure)		tournament selection of one individual	
roulette_wheel		roulette wheel selection of one individual	
rank_selection	{GA, GSGP}	rank-based selection of one individual	
rnd_selection		selects one individual at random	
prm_dernd_selection(n_sols)	DE	random selection of n_sols vectors	

4.3. Variation Functions

The functioning of an metaheuristic directly depends on the procedural steps that control the candidate-solutions' "movement" across search space *S* and between iterations *i* to i + 1. These steps fully characterize the algorithm and its logic. However, there is another important component, that can be abstracted from the algorithms' high-level steps: the operators. In the evolutionary algorithms, these can be the crossover, the mutation, and in some cases, the reproduction. In swarm intelligence, these are the force-generating equations that update the particles' positions. In a local search, these are the neighborgenerating functions (also known as the neighborhood functions). This library provides a wide range of different variation operators for different types of metaheuristics and optimization problems. Moreover, we formalize a connection between the local search and the evolutionary branches of metaheuristics, smoothing the distinction between the EA mutation and the LS neighbor-generating operators. That is, the mutation functions used with GA, GP, or GSGP can be directly used for HC or SA. In our opinion, this decision enhances the flexibility, the reliability and the objectiveness of the direct comparison between EAs and LSs.

Given the aforementioned equivalency between EA mutation and LS neighborhood generation, the variation functions implemented in this library are classified into three types: the mutators, the crossovers, and the force-generating equations, the latter being specific to PSO. In GPOL, the variation operators act directly upon solution representations and return new, potentially improved, representations. For this reason, the conventional signature for the EAs' variation operators and their output is the following:

- mutator(repr_), where *repr_* stands for the representation of a single parent solution to be mutated, and the function returns the mutated copy of *repr_*;
- crossover(p1_repr, p2_repr), where *p1_repr* and *p2_repr* stand for the representations
 of two different parents, and the function returns two modified copies of *p1_repr*and *p2_repr*.

There is one interesting saying, frequently attributed to General MacArthur: *"The rules are mostly made to be broken"*. This is also the case of this library, as there are several exceptions regarding the aforementioned guidelines. Some operators require more than the aforementioned parameters to work out. For example, the ball mutation, typically used in continuous optimization, requires two additional parameters: the probability of applying the operator at a given position of the solution's representation and the radius of the "ball." This kind of exception is generally handled by means of Python closures, which provide all the necessary outer scope for the mutation operators. Similarly, not all the variation operators will have the same return. A notorious example of such an exception is the efficient implementation of GSOs: as the computation is performed semantics, to reconstruct the trees after executing the operators' application. For this reason, GSOs will also output the random trees to allow the efficient implementation as proposed in [26,45].

Although DE can be classified as an EA, some of the structural differences did not allow us to maintain the aforementioned guidelines for its signature and output; as such, the variation operators for DE will follow a different convention. Several alternative mutation strategies were proposed in the literature and their enumeration and descriptions can be found in [49,50]. Most of them are present in this library. The list below presents the signatures for the DE mutation and crossover operators and their output.

- DE/rand/N: One type of DE mutation that creates the donor vector (the mutant) from adding N weighted differences between 2N randomly selected parent vectors to another $(2N + 1)^{th}$ random parent. The underlying weights are provided by to the functions through the Python closures. Thus, the signature of these functions simplifies to **mutator(parents)**, where *parents* is a collection containing (2N + 1) randomly selected parents. The function returns one donor vector (the mutant).
- DE/best/N: Another type of DE mutation that creates the donor vector from adding N weighted differences between 2N randomly selected parent vectors to the best parent at the current iteration. Similarly to DE/rand/N, the weights are provided through the Python closures. The signature of these functions simplifies to **mutator(best, parents)**, where *best* stands for the best parent and *parents* contains (2N + 1) random parents. The function returns one donor vector (the mutant).
- DE/target-to-best/1: Another type of DE mutation that creates the donor from summing the target vector's (the current parent) two weighted differences: one between two randomly selected parents and one between the best parent and the target vector itself. Similarly to the previous operators, the weights are provided through the Python closures. The signature of these functions simplifies to **mutator(target, best, parents)**, where *target* stands for the current parent, *best* stands for the best parent and *parents* contain two random parents. The function returns one donor vector (the mutant).
- *crossover(donor, target)*, where *donor* and *target* stand for the representations of two different vectors: The donor vector, generated by means of mutation, and the target vector (current parent). The function returns the trial vector (result of the DE's crossover).

Regarding PSO, the force-generating equations must receive the following four parameters: the position of the particle p in $S(pos_p)$, the velocity vector from the previous iteration (v_p) , the best-so-far location found by $p(lBest_p)$, the best-so-far location found by the swarm (*gBest*), and finally, the current and the maximum number of iterations (being the latter two necessary for the inertia's update). All the remaining parameters must be provided in the outer scope by means of Python closures. In this sense, the prefix "prm" in **prm_pso** represents the usage of a closure that allows the user to specify the necessary social (*c1*) and cognitive (*c2*) factor weights, along with the inertia's range (w_max and w_min).

The module called *variators* implements all the necessary variation operators that can be used to solve any kind of problem admitted in this library. Table 3 enumerates them operators and describes their functionalities. More specifically, the column *Function* represents the name of the implemented initialization function; *MH type* identifies the type of metaheuristic for which the selector can be used; and finally, the column *Description* briefly describes each function.

Function	OP	MH	Description
one_point_xo			one point crossover
prm_n_point_xo(n)	Knapsack01		<i>n</i> point crossover
binary_flip			flips a randomly selected value $(\vec{x_i} = !\vec{x_i})$
prm_ibinary_flip(prob)			$\vec{x_i} = !\vec{x_i}$ with $P(M_i) = prob$
prm_rnd_int_ibound(prob, lb, ub)	KnapsackBounded	GA, HC, SA	$\vec{x_i} \sim U\{lb, ub\}$ with $P(M_i) = prob$
partially_mapped_xo		-	partially mapped crossover
prm_iswap_mtn(prob)	TSP		random swap of the <i>i</i> th element with $P(M_i) = prob$
geometric_xo			geometric crossover [59]
prm_iball_mtn			ball mutation [59]
de_binomial_xo(prob)	 Continuous Function 		binomial crossover for DE
de_exponential_xo(prob)			exponential crossover for DE
de_rand		DE	DE/RAND/N mutation scheme
de_best			DE/BEST/N mutation scheme
de_target_to_best			DE/TARGET-TO-BEST/N mutation scheme
prm_pso(c1, c2, w_max, w_min)		A-PSO	PSO's force-generating equation (also known as update rule)
swap_xo		{GA, HC, SA}	standard GP's crossover (also known as a swap crossover)
prm_gs_xo(initializer, device)			GSC that works upon tree-like representations [38]
hoist_mtn	_		hoist mutation
prm_point_mtn(sspace, prob)			point mutation
prm_subtree_mtn(initializer)	— SML-IP		standard GP's mutation (also known as a sub-tree mutation) [38]
prm_gs_mtn(initializer, ms)			GSM that works upon tree-like representations
prm_efficient_gs_xo(X, initializer)			efficient GSC that works upon semantics [45]
prm_efficient_gs_mtn(X, initializer, ms)		GSGP	efficient GSM that works upon semantics [45]

Table 3. Descriptions of the variators implemented.

5. Solutions

The purpose of a search algorithm (SA) is to solve a given problem. The search process consists of traveling across the search space *S* in a specific manner (which is embedded in the algorithm's definition). This "tour" consists of generating solutions from *S* and evaluating them through *f*. In this context, a solution can be seen as the essential component in the mosaic composing this library. Concretely, we implement a special data structure, called *Solution*, which encapsulates the necessary attributes and behavior of a given candidate solution, specifically the unique identification, the representation in the light of a given problem, the validity state in the light of *S*, and the fitness value(s) (which can be several, depending if data partitioning was used). To ease the library's necessity for flexibility, in this release, the solution's representation can take one of two forms: either a list or a tensor (*torch.Tensor*). The former relates to GP trees, and the latter relates to the remaining array-based representations.

Some algorithms manipulate whole sets of solutions at a time to perform such a search. For this reason, in the scope of this library, a special class was created to encapsulate the whole population of candidate solutions efficiently. Specifically, to avoid redundant generations of objects to store a set of solutions, their essential characteristics will be efficiently stored as a limited set of macro-objects, all encapsulated in the class *Population*.

6. Conclusions

We presented GPOL: a new Python library for numerical optimization that unites, under the same "umbrella", a wide range of stochastic iterative search algorithms and opti-

mization problems. The library's flexible and modular implementation provides the user with a controlled and intuitive environment for benchmarking. The efficient implementation and optional GPU acceleration make the library suitable for heavy computational tasks. Moreover, the library provides for the implementation of several state-of-the-art algorithms and is flexible enough to incorporate new techniques and approaches easily. This contribution should be useful for the scientific and practitioner communities.

Supplementary Materials: The Supplementary Material are available at https://www.mdpi.com/a rticle/10.3390/app11114774/s1.

Author Contributions: Conceptualization, I.B.; methodology, I.B.; software, I.B. and M.B.; validation, I.B. and M.B.; formal analysis, I.B. and M.B.; investigation, I.B. and M.B.; resources, M.C., R.S. and L.V.; data curation, I.B. and M.B.; writing—original draft preparation, I.B. and M.B.; writing—review and editing, I.B., M.B., M.C., R.S. and L.V.; visualization, I.B. and M.B.; supervision, I.B., M.B., M.C., R.S. and L.V.; project administration, M.C., R.S. and L.V.; funding acquisition, M.C. and L.V. All authors have read and agreed to the published version of the manuscript.

Funding: This work was partially supported by FCT, Portugal, through funding of the projects GADgET (DSAIPA/DS/0022/2018), BINDER (PTDC/CCI-INF/29168/2017), and AICE (DSAIPA/DS/0113/2019); and the financial support from the Slovenian Research Agency (research core funding no. P5-0410).

Data Availability Statement: The data presented in this study are available in the Supplementary Material.

Conflicts of Interest: The authors declare no conflict of interest.

Appendix A. Creating Problem Instances

In this section, we provide and explain the examples of how to create different problem instances in GPOL. Each of the following subsections shows a conceptually different type of problem, and the order follows the presentation of optimization problems in Section 2.

Appendix A.1. Creating an Instance of Box

Figure A1 shows how to create an instance of the *Box* problem to find the minimum point of a 2D Rastrigin function, a popular continuous optimization test function in the scientific community [60,61]. As illustrated in the example and in the code comments, the main steps are (1) define the search space *S*, by specifying the number of dimensions in the Rastrigin problem and the (regular) bounds; and (2) create an instance of the *Box* problem by passing to the constructor the aforementioned *S*, the fitness function, the optimization's purpose, and whether to bound the outlying solutions' dimensions.

Figure A1. A demonstration of how to create an instance of the *Box* problem.

Appendix A.2. Creating an Instance of TSP

Figure A2 shows how to create an instance of *TSP* to find the minimum travel distance for tour among 13 cities. The first part of the example defines a (symmetric) distance matrix whose (i, j) entry corresponds to the distance from location *i* to location *j* in miles (for more information, follow the source from which the example was taken [62]). Note that the matrix can also be asymmetric. Once the distance matrix is declared, one has to do only two things: create a TSP-specific *S*, by providing the distance matrix and the index of the origin city; and declare an instance of *TSP*, by providing the *S*, the fitness function (in this case, the traveling distance), and the optimization's purpose (minimization). When compared to the example of Figure A1, one can already notice the intrinsic characteristics of the API in regard to problem instance's creation. Note that the variables defined and used there, namely, the *device*, are assumed to be accessible in the "enclosing scope" of the current example.

```
from gpol.problems.tsp import TSP
  from gpol.utils.utils import travel_distance
  # Defines a symmetric distance matrix
  dist_mtrx = torch.tensor([
  [0, 2451, 713, 1018, 1631, 1374, 2408, 213, 2571, 875, 1420, 2145, 1972],
  [2451, 0, 1745, 1524, 831, 1240, 959, 2596, 403, 1589, 1374, 357, 579],
  [713, 1745, 0, 355, 920, 803, 1737, 851, 1858, 262, 940, 1453, 1260],
  [1018, 1524, 355, 0, 700, 862, 1395, 1123, 1584, 466, 1056, 1280, 987],
  [1631, 831, 920, 700, 0, 663, 1021, 1769, 949, 796, 879, 586, 371],
10
  [1374, 1240, 803, 862, 663, 0, 1681, 1551, 1765, 547, 225, 887, 999],
  [2408, 959, 1737, 1395, 1021, 1681, 0, 2493, 678, 1724, 1891, 1114, 701],
[213, 2596, 851, 1123, 1769, 1551, 2493, 0, 2699, 1038, 1605, 2300,
13
       2099],
  [2571, 403, 1858, 1584, 949, 1765, 678, 2699, 0, 1744, 1645, 653, 600],
14
  [875, 1589, 262, 466, 796, 547, 1724, 1038, 1744, 0, 679, 1272, 1162],
15
  \left[1420\,,\ 1374\,,\ 940\,,\ 1056\,,\ 879\,,\ 225\,,\ 1891\,,\ 1605\,,\ 1645\,,\ 679\,,\ 0\,,\ 1017\,,\ 1200\right],
16
  [2145, 357, 1453, 1280, 586, 887, 1114, 2300, 653, 1272, 1017, 0, 504],
[1972, 579, 1260, 987, 371, 999, 701, 2099, 600, 1162, 1200, 504, 0]],
18
       dtype=torch.float, device=device)
  # Creates the search space
19
  sspace_tsp = {"distances": dist_mtrx, "origin": 0}
20
  # Creates problem's instance
 pi_tsp = TSP(sspace=sspace_tsp, ffunction=travel_distance, min_=True)
```

Figure A2. A demonstration of how to create an instance of the *TSP* problem.

Appendix A.3. Creating Instances of Knapsack01 and KnapsackBounded

Figure A3 shows how to create instances of *Knapsack01* and *KnapsackBounded* problems to pack a fixed-size knapsack with the most valuable items from the set of available items. Recall that the latter allows one to have several copies of an item. In this example, the items' weights and values are randomly generated 1D tensors (vectors); however, these can hold any user-specified values (for example, one can import them from a file). Note that both instances in this example use the same *S*; the only difference is that, before creating an instance of *KnapsackBounded*, *S* is altered in the capacity and added to the items' quantity bounds (in this example, each item can appear four times at most).

```
from gpol.problems.knapsack import Knapsack01, KnapsackBounded
 # Chooses the random state's seed
 seed = 0
 # Sets the random state (for generation of random weights and values)
 torch.manual_seed(seed)
 # Defines the number of items and knapsack's capacity
 n_{items}, capacity = 17, 40
 # Randomly generates items' weights and values
 weights = torch.FloatTensor(n_items).uniform_(1, 9).to(device),
 values = torch.FloatTensor(n_items).uniform_(0.5, 20).to(device)
 # Creates the search space
 sspace_knapsack01 = {"capacity": capacity, "n_dims": n_items,
13
      "weights": weights, "values": weights}
 # Creates an instance of Knapsack01
15
 pi_knapsack01 = Knapsack01(sspace=sspace_knapsack01,
16
     ffunction=torch.matmul, min_=False)
 # Defines maximum number of items' copies
18
 max_rep = 4
19
 # Copies the search space for the KnapsackBounded problem
20
 sspace_knapsack04 = sspace_knapsack01.copy()
  # Overrides capacity and adds bounds to the search space
 sspace_knapsack04["capacity"] = capacity*max_rep
 sspace_knapsack04["bounds"] = torch.stack((torch.zeros(n_items),
24
25
      max_rep*torch.ones(n_items))).to(device)
 # Creates an instance of KnapsackBounded
26
 pi_knapsack04 = KnapsackBounded(sspace=sspace_knapsack04,
27
      ffunction=torch.matmul, min_=False)
28
```

Figure A3. A demonstration of how to create instances of *Knapsack01* and *KnapsackBounded* problems.

Appendix A.4. Creating an Instance of SML

Figure A4 shows how to create an instance of *SML* to predict the median value of owner-occupied homes in Boston, a popular dataset for ML algorithm benchmarks [29], originally published by [63].

```
from torch.utils.data import TensorDataset, DataLoader
  from gpol.problems.inductive_programming import SML
  from gpol.utils.datasets import load_boston
  from gpol.utils.utils import train_test_split, rmse
  from gpol.utils.inductive_programming import function_map
  # Loads the data
 X, y = load_boston(X_y=True)
  # Defines parameters for the data usage
 batch_size, shuffle, p_test = 50, True, 0.3
10
  # Performs train/test split
12 X_train, X_test, y_train, y_test = train_test_split(X, y, p_test=p_test,
      seed=seed)
 # Creates training and test data sets
14 ds_train = TensorDataset(X_train, y_train)
 ds_test = TensorDataset(X_test, y_test)
  # Creates training and test data loaders
16
 dl_train = DataLoader(ds_train, batch_size, shuffle)
17
 dl_test = DataLoader(ds_test, batch_size, shuffle)
18
  # Characterizes the program elements: function and constant sets
19
 fset=[function_map["add"], function_map["sub"], function_map["mul"],
20
      function_map["div"]]
  cset=torch.tensor([-1.,-.5, .5, 1.], dtype=torch.float64, device=device)
 # Defines the search space
 sspace_sml = {"n_dims": X.shape[1], "function_set": fset,
      "constant_set": cset, "p_constants": 0.1, "max_init_depth": 5,
24
      "max_depth": 15, "n_batches": 1}
25
  # Creates an instance of SML
26
  pi_sml = SML(pi=sspace_sml, ffunction=rmse, dl_train=dl_train,
27
      dl_test=dl_test, min_=True, n_jobs=2)
```

Figure A4. A demonstration of how to create an instance of *SML* problem.

Appendix B. Algorithm Creation and Applications for Problem-Solving

This section shows and explains how to create different algorithm instances and apply them for problem solving. Each of the following subsections shows a conceptually different type of algorithm, and the order follows the presentation of metaheuristics in Section 3. It is necessary to mention that the code snippets of this section assume that variables created in Appendix A are "cached", and thus accessible in the "enclosing scope".

Appendix B.1. Applying Random Search

Figure A5 shows how to apply the RS algorithm to solve all the aforementioned problem instances, except *SMLGS* because it was specifically designed to work with *GSGP*. The script exemplifies how a given metaheuristic, such as RS, can be used to solve any type of problem in the scope of this library. The modular implementation allows one to reuse the code of *RandomSearch* for any type of problem easily by simply providing the algorithm's instance with a problem-specific initialization function. In this sense, the initialization functions generate initial solutions according to the instance's search space *S*.

```
from gpol.algorithms.random_search import RandomSearch
  from gpol.operators.initializers import rnd_vuniform, prm_rnd_vint,
      rnd_vshuffle, grow
  # Defines demos' computational resources
 ps, n_{iter} = 100, 20
  # Recomputes the resources for RandomSearch
 n_iter_rs = 100*20
  # Creates parameters' dictionary
 pars = {"Rastrigin": {"pi": pi_continuous, "initializer": rnd_vuniform,
              "seed": seed, "device": device},
10
      "Knapsack01": {"pi": pi_knapsack01, "initializer": prm_rnd_vint(),
          "seed": seed, "device": device},
      "KnapsackBounded": {"pi": pi_knapsack04, "initializer": prm_rnd_vint(
          0, max_rep+1), "seed": seed, "device": device},
14
      "TSP": {"pi": pi_tsp, "initializer": rnd_vshuffle, "seed": seed,
15
          "device": device},
16
      "Boston": {"pi": pi_sml, "initializer": grow, "seed": seed,
          "device": device}}
18
 # Applies RandomSearch on 5 different problem types
19
  for prob, pars_i in pars.items():
20
      print("Problem: {}".format(prob))
      mheuristic = RandomSearch(**pars_i) # creates RandomSearch's instance
      mheuristic.solve(n_iter_rs)
      print("Best fitness: {:.3f}".format(mheuristic.best_sol.fit.item()))
24
      print("Best solution:", mheuristic.best_sol.repr_, end="\n\n")
25
26
 >Problem: Rastrigin
27
 >Best solution's fitness: 1.084
28
 >Best solution: tensor([0.0184, -0.9844])
29
31 >Problem: Knapsack01
 >Best solution's fitness: 81.624
  >Best solution: tensor([0, 0, 1, 0, 0, 0, 0, 0, 1, 1, 0, 1, 0, 1, 1, 1,
33
     11)
34
  >Problem: KnapsackBounded
35
 >Best solution's fitness: 460.080
36
37
 >Best solution: tensor([1, 3, 3, 2, 3, 4, 0, 2, 3, 0, 0, 4, 2, 1, 3, 4,
      4])
 >Problem: TSP
  >Best solution's fitness: 10021.000
40
 >Best solution: tensor([3, 2, 11, 12, 8, 1, 4, 6, 5, 10, 9, 7])
41
42
 >Problem: Boston
43
 >Best solution's fitness: 7.629
44
 >Best solution: [div, 11, 10]
```

Figure A5. Examples of *RandomSearch* being used to solve various problems.

Appendix B.2. Applying Local Search

Figure A6 shows how to use one of the available LS algorithms—the SA—to solve the aforementioned problems; note that the variables defined and used in Figure A5 are assumed to be "cached", and thus accessible in the "enclosing scope" of this example. Figure A6 shows that the implementation of SA allows one to solve any type of problem easily, if provided the correct problem-specific initialization and neighborhood functions (the latter can accept the some parameters because Python closures were used in their implementation). The dictionary *neighborhood_functions* defines the problem-specific neighborhood functions that, in the *for* loop, are appended to the problem-specific dictionary of the algorithm's hyperparameters (*pars*). Once the set of algorithmic parameters is defined, *SimulatedAnnealing*'s constructor is provided the necessary parameters' dictionary, and the search is executed for a given number of iterations. Note that a detailed description of the neighborhood functions, along with other operators, can be found in Section 4.

```
from gpol.algorithms.local_search import SimulatedAnnealing
  from gpol.operators.initializers prm_grow
 from gpol.operators.variators prm_iball_mtn, prm_ibinary_flip, \
      prm_rnd_int_ibound, prm_iswap_mtn, prm_subtree_mtn
 # Creates a dictionary with problem-specific neighborhood functions
 neighborhood_functions = {"Rastrigin": prm_iball_mtn(prob=0.5, radius
     =0.3),
      "Knapsack01": prm_ibinary_flip(prob=0.5),
      "KnapsackBounded": prm_rnd_int_ibound(prob=0.5, lb=0, ub=max_rep+1),
      "TSP": prm_iswap_mtn(prob=0.5),
10
      "Boston": prm_subtree_mtn(initializer=prm_full(sspace_sml))}
 # Applies SimulatedAnnealing on 5 different problem types
 for prob, pars_i in pars.items():
     pars_i["nh_function"] = neighborhood_functions[prob]
14
     pars_i["nh_size"] = ps]
print("Problem: {}".format(prob))
15
16
     mheuristic = SimulatedAnnealing(**pars_i)
17
     mheuristic.solve(n_iter)
18
     print("Best fitness: {:.3f}".format(mheuristic.best_sol.fit.item()))
19
     print("Best solution:", mheuristic.best_sol.repr_, end="\n\n"))
20
 > Problem: Rastrigin
 > Best solution's fitness: 8.956
 > Best solution: tensor([7.1427e-04, 2.9878e+00])
24
 > Problem: Knapsack01
26
 > Best solution's fitness: 98.669
 > Best solution: tensor([0., 1., 0., 1., 0., 1., 1., 1., 1., 0., 0., 1.,
28
     0., 0., 0., 1., 1.])
29
 > Problem: KnapsackBounded
30
 > Best solution's fitness: 468.809
31
 32
33
34
 > Problem: TSP
 > Best solution's fitness: 8225.000
35
 > Best solution: tensor([7, 9, 12, 6, 8, 1, 11, 10, 5, 4, 3, 2])
36
37
38
 > Problem: Boston
 > Best solution's fitness: 4.568
39
40
 > Best solution: [sub, add, div, 5, 4, 5, div, 6, add, mul, add, -0.5,
      12, add, -0.5, -1.0, div, 7, 5]
```

Figure A6. Examples of *SimulatedAnnealing* being used to solve various problems.

Appendix B.3. Applying Genetic Algorithms

Figure A7 shows how to apply the GAs to solve the aforementioned problems. The reason why this example was placed after presenting GP relates to the aforementioned paragraph: the flexible design of the library, and particularly, the class *GeneticAlgorithm*,

allows using the GA (and LS) for any kind of representation, including trees. Note that this example follows the variables defined in previous demonstrations, where the reader was shown how to apply RS and SA for solving different types of problems, which are assumed to be cached. The current example shows how GA can be applied to solve any type of problem when provided problem-specific initialization, mutation, and crossover functions. Note that, in context of GA, the LS's neighborhood's size and functions are seen as the GA's population's size and mutation operators, respectively, and vice-versa.

From the figure, two dictionaries are created to store the problem-specific initialization and crossover functions: *pb_initializers* and *pb_crossovers*, respectively. In the *for* loop, these are appended to the problem-specific dictionary of the algorithm's parameters (*pars*). Once the set of algorithmic parameters is defined, the *GeneticAlgorithm* constructor is provided the necessary parameters' dictionary, and the search is executed for a given number of iterations. Note that a detailed description of the crossover functions, along with the other operators, can be found in Section 4.

```
from gpol.algorithms.genetic_algorithm import GeneticAlgorithm
  from gpol.operators.initializers import rnd_muniform, prm_rnd_mint, rnd_mshuffle, rhh
 from gpol.operators.variators geometric_xo, one_point_xo, partially_mapped_xo, swap_crossover
  # Creates a dictionary with problem-specific PB initializers
5
 initializers = {"Rastrigin": rnd_muniform, "Knapsack01": prm_rnd_mint(),
6
  "KnapsackBounded": prm_rnd_mint(0, max_rep+1), "TSP": rnd_mshuffle, "Boston": rhh}
7
  # Creates a dictionary with problem-specific crossovers
 crossovers = {"Rastrigin": geometric_xo, "Knapsack01": one_point_xo,
      "KnapsackBounded": one_point_xo, "TSP": partially_mapped_xo,
10
      "Boston": swap_crossover}
  # Applies GeneticAlgorithm on 5 different problems types
 for prob, pars_i in pars.items():
14
      # Updates the initializer, and adds the selector and the crossover
      pars_i["initializer"] = pb_initializers[prob]
      pars_i["selector"] = prm_tournament(pressure=0.1)
16
      pars_i["crossover"] = pb_crossovers[prob]
# Renames 'nf_function' with 'mutator' and 'nh_size' with 'pop_size'
17
18
19
      pars_i["mutator"] = pars_i.pop("nf_function")
      pars_i["pop_size"] = pars_i.pop("nh_size")
print("Problem: {}".format(prob))
20
      mheuristic = GeneticAlgorithm(**pars_i, p_m=0.3, p_c=0.7, elitism=True,
          reproduction=False if "Boston" in prob else True)
23
24
      mheuristic.solve(n_iter)
      print("Best fitness: {:.3f}".format(mheuristic.best_sol.fit.item()))
25
      print("Best solution:", mheuristic.best_sol.repr_, end="\n\n"))
26
27
 > Problem: Rastrigin
28
 > Best solution's fitness: 0.0
29
  > Best solution: tensor([-9.9587e-04, -2.3533e-05])
30
32 > Problem: Knapsack01
33
   Best solution's fitness: 97.061
 > Best solution: tensor([1, 1, 0, 0, 0, 1, 1, 1, 1, 0, 0, 1, 0, 1, 0, 0, 1])
34
35
 > Problem: KnapsackBounded
36
 > Best solution's fitness: 457,866
37
 > Best solution: tensor([4, 1, 3, 2, 4, 2, 0, 0, 1, 0, 4, 0, 0, 0, 4, 4, 3])
38
39
40
 > Problem: TSP
41
 > Best solution's fitness: 8062.000
 > Best solution: tensor([3, 4, 11, 12, 6, 8, 1, 10, 5, 9, 2, 7])
42
44 > Problem: Boston
45 > Best solution's fitness: 5.061
 > Best solution: [add, add, add, div, 11, 10, div, 5, add, add, div, 11, 10, div, 11, 10, 7,
46
      div, 5, 12, div, div, 11, 10, 12, div, 5, 12]
```

Figure A7. Examples of *GeneticAlgorithm* being used to solve various problems.

Appendix B.4. Applying GSGP

Figure A8 shows how to use the GSGP algorithm to predict the median value of owneroccupied homes in Boston. Consider the main differences in the API's usage. First, unlike what happened when solving an instance of the *SML* problem type, an instance of *SMLGS* receives two tensors instead: X representing the input data and y the real-valued target. Second, to create an algorithm's instance, one must specify two additional parameters: *path_init_pop* and *path_rts*, which represent the connection strings toward the initial and random trees' repositories, respectively. During GSGP's execution, constructed trees are stored in those folders to make individual reconstruction possible.

```
1 import os
2
 from gpol.algorithms.genetic_algorithm import GSGP
  from gpol.problems.inductive_programming import SMLGS
 from gpol.operators.variators import prm_efficient_gs_xo,
      prm_efficient_gs_mtn
  # Creates the search space
  sspace_sml_gs = {"n_dims": X.shape[1], "function_set": f_set,
      "constant_set": c_set, "p_constants": 0.1, "max_init_depth": 5}
  # Splits the data: gets partitions' indices only
 train_indices, test_indices = train_test_split(X=X, y=y, p_test=p_test,
10
     shuffle=shuffle, indices_only=True, seed=seed)
 # Creates as instance of SMLGS, a specially adapted SML type for GSOs
 pi_sml_gs = SMLGS(sspace=sspace_sml_gs, ffunction=rmse, X=X, y=y,
      train_indices=train_indices, test_indices=test_indices,
      batch_size=batch_size, min_=True)
14
 # Setup logging properties
16 path=os.path.join(os.path.dirname(os.path.realpath(__file__)), "logFiles"
 path_rts = os.path.join(path, "reconstruct", "rts")
 path_init_pop = os.path.join(path, "reconstruct", "init_pop")
18
19
  for path_i in [path, path_init, path_rts]:
      if not os.path.exists(path_i):
20
         os.makedirs(path_i)
  # Defines GSM's steps
 to, by = 5.0, 0.25
 ms = torch.arange(by, to + by, by, device=device)
24
  # Creates GSGP's instance
 mheuristic = GSGP(pi=pi_sml_gs, path_init_pop=path_init_pop, path_rts=
26
      path_rts, pop_size=pop_size, initializer=rhh, selector=prm_tournament
      (0.1), mutator=prm_efficient_gs_mtn(X, prm_grow(pi_sml_gs), ms),
      crossover=prm_efficient_gs_xo(X, prm_grow(pi_sml_gs)), p_m=.3,
     p_c=.7, reproduction=False, seed=seed, device=device)
28
29
 mheuristic.solve(n_iter=n_iters, test_elite=True)
  print("Best training fitness = {:.3f}".format(mheuristic.best_sol.fit))
30
  print("Best test fitness = {:.3f}".format(mheuristic.best_sol.test_fit))
  print("Best solution's depth:", mheuristic.best_sol.depth)
32
  # Writes history for individuals' reconstruction
33
34 mheuristic.write_history(path+"GSGP_history.xlsx")
35
36
  > Best solution's training fitness: 5.089
 > Best solution's test fitness: 5,449
37
 > Best solution's depth: 64
```

Figure A8. An example of GSGP being used in symbolic regression problem solving.

Appendix B.5. Reconstructing Trees after GSGP

Figure A9 shows how to reconstruct individuals generated by means of GSGP (consult Appendix B.4 to see how these are created). From Figure A9, we can see that the user only needs to specify the path toward the initial population's trees (*path_init_pop*), the random trees that were generated throughout the evolutionary process (*path_rts*), and the path toward the table containing the historical records about all the individuals (*path_history*). Then, one has to create a reconstruction function, choose the index of the individual to reconstruct, and finally, reconstruct it.

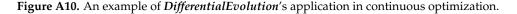
```
import pandas as pd
  from gpol.utils.inductive_programming import prm_reconstruct_tree,
      _get_tree_depth
 # Reads history file
 history = pd.read_excel(path + "GSGP_history.xlsx", index_col=0)
 # Creates a reconstruction function
 reconstructor = prm_reconstruct_tree(history, path_init_pop, path_rts,
      device)
 # Chooses the most fit individual to reconstruct (any other can be chosen
     )
  start_idx = history["Fitness"].idxmin()
  # Reconstructs the individual from the chosen index
10
 tree = reconstructor(start_idx)
  # Prints the individual's length, depth and representation
 print("Best solution's length:", len(tree))
print("Best solution's depth:", _get_tree_depth(tree))
14
  print("Best solution:", tree)
 > Best solution's length: 474178
 > Best solution's depth: 44
18
19
  > Best solution: [add, add, add, mul, lf, add, sub, 1.2, add, mul, 8, 9,
      div, 5, 9, -1.6, add, mul, lf, add, 12, sub, 3, ...]
```

Figure A9. An example of GSGP's reconstruction.

Appendix B.6. Applying Differential Evolution

Figure A10 shows how to use DE metaheuristic to solve a continuous optimization problem. In this example, we chose the previously defined instance with Rastrigin's function (see Figure A1), which was already explored in the context of LS and GA (see Figures A6 and A7, respectively). The example uses the so-called DE/rand/1/bin search strategy [49]: the base vector for the mutation is chosen at random ("rand"), there is one weighted difference of randomly selected vectors ("1"), and the crossover is binomial ("bin"). Since the number of weighted differences is 1, the mutation requires one weight parameter that is provided to the algorithm's constructor (*m_weights=torch.tensor([0.9], device=device)*). Given that this kind of DE mutation strategy requires the selection of three random individuals: the function *prm_dernd_selection* receives a value of 3.

```
from gpol.operators.selectors import prm_dernd_selection
  from gpol.operators.variators import de_rand, de_binomial_xo
 from gpol.algorithms.differential_evolution import DifferentialEvolution
 # Chooses the Rastrigin problem
 prob = "Rastrigin"
 print("> Problem: {}".format(prob))
  # Defines DifferentialEvolution's parameters
 mheuristic = DifferentialEvolution(pi=pars[prob]["pi"], pop_size=ps,
      initializer=pars[prob]["initializer"], selector=prm_dernd_selection(
      n_sols=3), mutator=de_rand, crossover=de_binomial_xo, m_weights=torch
      .tensor([0.9], device=device), c_rate=0.5, seed=pars[prob]["seed"],
      device=pars[prob]["device"])
 mheuristic.solve(n_iter)
10
 print("> Best fitness: {:.3f}".format(mheuristic.best_sol.fit.item()))
 print("> Best solution:", mheuristic.best_sol.repr_)
 > Problem: Rastrigin
14
 > Best fitness: 0.000
 > Best solution: tensor([0.0010, -0.0029])
16
```



Appendix B.7. Applying Particle Swarm Optimization

Figure A11 shows how to use one of the available PSO algorithms (S-PSO), to solve a continuous optimization problem. In this example, we decided to choose the previously

defined instance with Rastrigin's function (see Figure A1), which was already explored in the context of LS, DE, and GA (see Figures A6, A10 and A7, respectively).

```
from gpol.operators.variators import prm_pso
  from gpol.algorithms.swarm_intelligence import SPSO
 # Chooses the Rastrigin problem
 prob = "Rastrigin"
  print("> Problem: {}".format(prob))
 mheuristic = SPSO(pi=pars[prob]["pi"], pop_size=ps, initializer=pars[prob
      ["initializer"], mutator=prm_pso(c1=2.0, c2=2.0, w_max=0.9, w_min
      =0.4), seed=pars[prob]["seed"], device=pars[prob]["device"])
 mheuristic.solve(n_iter)
10
 print("> Best fitness: {:.3f}".format(mheuristic.best_sol.fit.item()))
 print("> Best solution:", mheuristic.best_sol.repr_)
13
 > Problem: Rastrigin
 > Best fitness: 0.000
14
 > Best solution: tensor([0.0009, 0.0010])
```

Figure A11. An example of SPSO's application in continuous optimization.

References

- Namkoong, J.E.; Henderson, M. Responding to Causal Uncertainty through Abstract Thinking. *Curr. Dir. Psychol. Sci.* 2019, 28, 547–651. [CrossRef]
- Smith, P.; Wigboldus, D.; Dijksterhuis, A. Abstract thinking increases one's sense of power. J. Exp. Soc. Psychol. 2008, 44, 378–385. [CrossRef]
- Vallacher, R.R.; Wegner, D.M. Levels of personal agency: Individual variation in action identification. J. Personal. Soc. Psychol. 1989, 660–671. [CrossRef]
- Optimize Live Editor Task—MATLAB & Simulink. Available online: https://www.mathworks.com/help/matlab/math/optim ize-live-editor-matlab.html (accessed on 16 February 2021).
- Optimization (scipy.optimize)—SciPy v1.6.0 Reference Guide. Available online: https://docs.scipy.org/doc/scipy/reference/tut orial/optimize.html (accessed on 16 February 2021).
- 6. DEAP Documentation | DEAP 1.3.1 Documentation. Available online: https://deap.readthedocs.io/en/master/ (accessed on 16 February 2021).
- Welcome to Gplearn's Documentation!—Gplearn 0.4.1 Documentation. Available online: https://gplearn.readthedocs.io/en/st able/ (accessed on 16 February 2021).
- Welcome to PySwarms's Documentation! | PySwarms 1.3.0 Documentation. Available online: https://pyswarms.readthedocs.io/ en/latest/index.html (accessed on 16 February 2021).
- 9. Benitez-Hidalgo, A.; Nebro, A.J.; Garcia-Nieto, J.; Oregi, I.; Del Ser, J. jMetalPy: A Python framework for multi-objective optimization with metaheuristics. *Swarm Evol. Comput.* **2019**, *51*, 100598. [CrossRef]
- 10. Project-Platypus/Platypus: A Free and Open Source Python Library for Multiobjective Optimization. Available online: https://github.com/Project-Platypus/Platypus (accessed on 20 April 2021).
- 11. Karban, P.; Pánek, D.; Orosz, T.; Petrášová, I.; Doležel, I. FEM based robust design optimization with Agros and Ārtap. *Comput. Math. Appl.* **2021**, *81*, 618–633. [CrossRef]
- 12. OR-Tools | Google Developers. Available online: https://developers.google.com/optimization (accessed on 16 February 2021).
- 13. Voß, S. MetaheuristicsMetaheuristics. In *Encyclopedia of Optimization*; Floudas, C.A., Pardalos, P.M., Eds.; Springer: Boston, MA, USA, 2009; pp. 2061–2075. [CrossRef]
- 14. Aarts, E.; Korst, J. Simulated Annealing and Boltzmann Machines: A Stochastic Approach to Combinatorial Optimization and Neural Computing; Wiley-Interscience Series in Discrete Mathematics and Optimization; Wiley: Hoboken, NJ, USA, 1989.
- 15. Kitzelmann, E.; Steiglitz, K. Combinatorial Optimization: Algorithms and Complexity; Taylor & Francis: Abingdon, UK, 1984.
- 16. Fletcher, R.; Leyffer, S. Nonlinear programming without a penalty function. Math. Program. 1999, 91, 239–269. [CrossRef]
- 17. Price, K.; Storn, R.M.; Lampinen, J.A. *Differential Evolution: A Practical Approach to Global Optimization (Natural Computing Series)*; Springer: Berlin/Heidelberg, Germany, 2005.
- 18. Jeyakumar, V.; Rubinov, A. Continuous Optimization: Current Trends and Modern Applications; Springer: Berlin/Heidelberg, Germany, 2005.
- Bartashevich, P.; Grimaldi, L.; Mostaghim, S. PSO-based Search mechanism in dynamic environments: Swarms in Vector Fields. In Proceedings of the 2017 IEEE Congress on Evolutionary Computation (CEC), Donostia, Spain, 5–8 June 2017; pp. 1263–1270. [CrossRef]

- Liang, J.J.; Qu, B.Y.; Suganthan, P.N. Problem definitions and evaluation criteria for the CEC 2014 special session and competition on single objective real-parameter numerical optimization. *Comput. Intell. Lab. Zhengzhou Univ. Zhengzhou China Tech. Rep. Nanyang Technol. Univ. Singap.* 2014, 635, 490.
- 21. GEATbx-Genetic and Evolutionary Algorithms Toolbox in Matlab-Main Page. Available online: http://www.geatbx.com (accessed on 16 February 2021).
- 22. Applegate, D.L.; Bixby, R.E.; Chvatal, V.; Cook, W.J. *The Traveling Salesman Problem: A Computational Study (Princeton Series in Applied Mathematics)*; Princeton University Press: St. Princeton, NJ, USA, 2007.
- 23. Martello, S.; Toth, P. Knapsack Problems: Algorithms and Computer Implementations; John Wiley & Sons, Inc.: Hoboken, NJ, USA, 1990.
- 24. Kitzelmann, E.; Schmid, U. Inductive Synthesis of Functional Programs: An Explanation Based Generalization Approach. J. Mach. Learn. Res. 2006, 7, 429–454.
- 25. Schmid, U. Inductive Synthesis of Functional Programs, Universal Planning, Folding of Finite Programs, and Schema Abstraction by Analogical Reasoning; Springer Science & Business Media: Berlin/Heidelberg, Germany, 2003; Volume 2654, [CrossRef]
- Castelli, M.; Silva, S.; Vanneschi, L. A C++ framework for geometric semantic genetic programming. *Genet. Program. Evolvable Mach.* 2014, 16, 73–81. [CrossRef]
- 27. PyTorch, an Open Source Machine Learning Framework that Accelerates the Path from Research Prototyping to Production Deployment. Available online: https://pytorch.org/ (accessed on 16 April 2021).
- Joblib: Running Python Functions as Pipeline Jobs. Available online: https://joblib.readthedocs.io/en/latest/ (accessed on 16 April 2021).
- 29. Pedregosa, F.; Varoquaux, G.; Gramfort, A.; Michel, V.; Thirion, B.; Grisel, O.; Blondel, M.; Prettenhofer, P.; Weiss, R.; Dubourg, V.; et al. Scikit-learn: Machine Learning in Python. *J. Mach. Learn. Res.* **2011**, *12*, 2825–2830.
- 30. Mitchell, T.M. Machine Learning, 1st ed.; McGraw-Hill, Inc.: New York, NY, USA, 1997.
- 31. Hoos, H.; Sttzle, T. *Stochastic Local Search: Foundations & Applications*; Morgan Kaufmann Publishers Inc.: San Francisco, CA, USA, 2004.
- Gonçalves, I.; Silva, S.; Fonseca, C.M. Semantic Learning Machine: A Feedforward Neural Network Construction Algorithm Inspired by Geometric Semantic Genetic Programming. In *Progress in Artificial Intelligence*; Pereira, F., Machado, P., Costa, E., Cardoso, A., Eds.; Springer International Publishing: Cham, Switzerland, 2015; pp. 280–285.
- 33. Holland, J.H. Adaptation in Natural and Artificial Systems: An Introductory Analysis with Applications to Biology, Control and Artificial Intelligence; MIT Press: Cambridge, MA, USA, 1992.
- 34. Darwin, C. On the Origins of Species by Means of Natural Selection; Murray: London, UK, 1859.
- 35. Mitchell, M. An Introduction to Genetic Algorithms; MIT Press: Cambridge, MA, USA, 1998.
- 36. Koza, J.R. *Genetic Programming: On the Programming of Computers by Means of Natural Selection;* MIT Press: Cambridge, MA, USA, 1992.
- 37. Vanneschi, L.; Poli, R. Genetic Programming—Introduction, Applications, Theory and Open Issues. In *Handbook of Natural Computing*; Springer: Berlin/Heidelberg, Germany, 2012; pp. 709–739. [CrossRef]
- Moraglio, A.; Krawiec, K.; Johnson, C.G. Geometric semantic genetic programming. In *International Conference on Parallel Problem* Solving from Nature; Springer: Berlin/Heidelberg, Germany, 2012; pp. 21–31.
- Vanneschi, L.; Castelli, M.; Silva, S. A survey of semantic methods in genetic programming. *Genet. Program. Evolvable Mach.* 2014, 15, 195–214. [CrossRef]
- Vanneschi, L.; Silva, S.; Castelli, M.; Manzoni, L. Geometric semantic genetic programming for real life applications. In *Genetic Programming Theory and Practice xi*; Springer: Berlin/Heidelberg, Germany, 2014; pp. 191–209.
- 41. Castelli, M.; Vanneschi, L.; Popovič, A. Parameter evaluation of geometric semantic genetic programming in pharmacokinetics. *Int. J. Bio Inspired Comput.* **2016**, *8*, 42–50. [CrossRef]
- Bartashevich, P.; Bakurov, I.; Mostaghim, S.; Vanneschi, L. PSO-Based Search Rules for Aerial Swarms Against Unexplored Vector Fields via Genetic Programming. In *International Conference on Parallel Problem Solving from Nature*; Springer: Berlin/Heidelberg, Germany, 2018; pp. 41–53.
- Bakurov, I.; Castelli, M.; Vanneschi, L.; Freitas, M. Supporting medical decisions for treating rare diseases through genetic programming. In *Applications of Evolutionary Computation*; Kaufmann, P., Castillo, P., Eds.; Lecture Notes in Computer Science (Including Subseries Lecture Notes in Artificial Intelligence and Lecture Notes in Bioinformatics); Springer: Berlin/Heidelberg, Germany, 2019; pp. 187–203. [CrossRef]
- 44. Vanneschi, L. An Introduction to Geometric Semantic Genetic Programming. In *NEO 2015;* Springer: Berlin/Heidelberg, Germany, 2017; Volume 663, pp. 3–42. [CrossRef]
- Castelli, M.; Castaldi, D.; Giordani, I.; Silva, S.; Vanneschi, L.; Archetti, F.; Maccagnola, D. An efficient implementation of geometric semantic genetic programming for anticoagulation level prediction in pharmacogenetics. In *Portuguese Conference on Artificial Intelligence*; Springer: Berlin/Heidelberg, Germany, 2013; pp. 78–89.
- 46. Storn, R.; Price, K. Differential Evolution: A Simple and Efficient Adaptive Scheme for Global Optimization Over Continuous Spaces. *Tech. Rep. TR-95-012 ICSI* **1995**, *23*, 341–359.
- 47. Storn, R. On the usage of differential evolution for function optimization. In Proceedings of the Proceedings of North American Fuzzy Information Processing, Berkeley, CA, USA, 19–22 June 1996; pp. 519–523. [CrossRef]

- Guo, S.M.; Yang, C.C.; Hsu, P.H.; Tsai, J.S.H. Improving Differential Evolution With a Successful-Parent-Selecting Framework. *IEEE Trans. Evol. Comput.* 2015, 19, 717–730. [CrossRef]
- 49. Eltaeib, T.; Mahmood, A. Differential Evolution: A Survey and Analysis. Appl. Sci. 2018, 8, 1945. [CrossRef]
- 50. Das, S.; Suganthan, P. Differential Evolution: A Survey of the State-of-the-Art. IEEE Trans. Evol. Comput. 2011, 15, 4–31. [CrossRef]
- 51. Kennedy, J.; Eberhart, R. Particle swarm optimization. In Proceedings of the ICNN'95—International Conference on Neural Networks, Perth, WA, Australia, 27 November–1 December 1995; Volume 4, pp. 1942–1948. [CrossRef]
- 52. Shi, Y.; Eberhart, R. A modified particle swarm optimizer. In Proceedings of the 1998 IEEE International Conference on Evolutionary Computation Proceedings. IEEE World Congress on Computational Intelligence (Cat. No.98TH8360), Anchorage, AK, USA, 4–9 May 1998; pp. 69–73.
- 53. Kennedy, J.; Eberhart, R.C. Swarm Intelligence; Morgan Kaufmann Publishers Inc.: San Francisco, CA, USA, 2001.
- Carlisle, A.; Dozier, G. An off-the-shelf pso. In Proceedings of the Workshop on Particle Swarm Optimization, Purdue School of Engineering and Technology, Indianapolis, IN, USA, 6–7 April 2001.
- Mussi, L.; Cagnoni, S.; Daolio, F. Empirical assessment of the effects of update synchronization in Particle Swarm Optimization. In Proceedings of the 2009 AI*IA Workshop on Complexity, Evolution and Emergent Intelligence, Reggio Emilia, Italy, 9–12 December 2009; pp. 1–10.
- Rada-Vilela, J.; Zhang, M.; Seah, W. A Performance Study on Synchronous and Asynchronous Updates in Particle Swarm Optimization. In Proceedings of the 13th Annual Conference on Genetic and Evolutionary Computation, Dublin, Ireland, 12–16 July 2011; ACM: New York, NY, USA, 2011; pp. 21–28.
- 57. Vanneschi, L.; Bakurov, I.; Castelli, M. An initialization technique for geometric semantic GP based on demes evolution and despeciation. In Proceedings of the Congress on Evolutionary Computation (CEC), San Sebastian, Spain, 5–8 June 2017; IEEE: Piscataway, NJ, USA, 2017; pp. 113–120.
- Bakurov, I.; Vanneschi, L.; Castelli, M.; Fontanella, F. EDDA-V2–An Improvement of the Evolutionary Demes Despeciation Algorithm. In *International Conference on Parallel Problem Solving from Nature*; Springer: Berlin/Heidelberg, Germany, 2018; pp. 185–196.
- 59. Moraglio, A. Towards a Geometric Unification of Evolutionary Algorithms. Ph.D. Thesis, Department of Computer Science— University of Essex, Colchester, UK, 2007.
- 60. Bajpai, P.; Kumar, M. Genetic Algorithm—An Approach to Solve Global Optimization Problems. *Indian J. Comput. Sci. Eng.* **2010**, *1*, 199–206.
- 61. Mühlenbein, H.; Schomisch, M.; Born, J. The parallel genetic algorithm as function optimizer. *Parallel Comput.* **1991**, *17*, 619–632. [CrossRef]
- 62. Traveling Salesman Problem | OR-Tools | Google Developers. Available online: https://developers.google.com/optimization/r outing/tsp (accessed on 16 February 2021).
- 63. Harrison, D.; Rubinfeld, D.L. Hedonic housing prices and the demand for clean air. *J. Environ. Econ. Manag.* **1978**, *5*, 81–102. [CrossRef]