



Brewing Characteristics of the Maltotriose-Positive Yeast Zygotorulaspora florentina Isolated from Oak

Jarkko Nikulin^{1,2}, Ronja Eerikäinen^{1,3}, Mathias Hutzler⁴ and Brian Gibson^{1,*}

- ¹ VTT Technical Research Centre of Finland Ltd., Tietotie 2, P.O. Box 1000, VTT, FI-02044 Espoo, Finland; ext-jarkko.nikulin@vtt.fi (J.N.); ext-ronja.eerikainen@vtt.fi (R.E.)
- ² Chemical Process Engineering, Faculty of Technology, University of Oulu, P.O. Box 8000, FI-90014 Oulun Yliopisto, Finland
- ³ Metropolia University of Applied Sciences, Biotechnology and Food Engineering, P.O. Box 4000, FI-00079 Metropolia, Finland
- ⁴ Research Centre Weihenstephan for Brewing and Food Quality, Technical University of Munich, Alte Akademie 3, 85354 Freising-Weihenstephan, Germany; m.hutzler@tum.de
- * Correspondence: brian.gibson@vtt.fi; Tel.: +358-207226603; Fax: +358-207227071

Received: 5 August 2020; Accepted: 16 September 2020; Published: 24 September 2020



Abstract: The use of wild yeasts in fermentation is becoming a viable option for the differentiation of beers. To achieve good fermentation rates and alcohol yields, however, such yeasts must have the ability to utilize the wort sugars maltose and maltotriose, a relatively rare trait amongst non-domesticated yeasts. *Zygotorulaspora florentina* is a species with the ability to utilize both sugars, and was evaluated here with respect to its brewing potential. The strain studied (VTT C-201041) was isolated from bark of an oak tree (*Quercus robur*) in Espoo, Finland. The fermentation performance of the strain was compared to that of two ale yeasts as well as the species type strain (VTT C-94199). Both *Z. florentina* strains fermented wort efficiently (apparent attenuation levels >77%). While the type strain had the highest yield, the Finnish strain produced more volatile aroma compounds. The species is capable of decarboxylating ferulic acid to produce the spice/clove-like compound 4-vinylguaiacol, which was present in beers at a concentration above the typical flavor threshold. The characteristic flavor of 4-vinylguaiacol was not however perceptible in taste trials, possibly due to the masking effect of other compounds. The potential of this species for industrial application is discussed, particularly in relation to its apparent ethanol sensitivity.

Keywords: *Zygotorulaspora florentina*; wild yeast; non-conventional yeast; fermentation; maltotriose; beer; oak (*Quercus robur*)

1. Introduction

The past decade has witnessed significant upheavals in the brewing industry. First, a long trend of increasing beer production volumes peaked in 2013 at 1.97 billion hL [1], but has been steadily decreasing ever since [2]. Second, the craft beer boom made small-scale breweries serious players in beer markets and third, towards the end of the decade, the low and non-alcoholic beer category started to live up to the expectations set up for years [3]. These trends reflect the changes in the habits of beer drinkers. Although consumers are still spending more money on beer products [4], there is greater focus on the overall experience and the health aspects rather than volume. Hence, there is a general interest in new processes to differentiate beers and a growing appreciation of the potential of non-conventional yeast species to create novel flavor profiles, or limit alcohol content [3,5,6].

The suitability of novel yeast species for the production of specialty beers is often limited by their inability to utilize maltose and maltotriose, the two most abundant sugars in wort. Steensels



and Verstrepen [7] reported that only 12% of the wild yeast they studied were able to ferment 50% or more of the sugars available in wort. In the work of Methner et al. [8], 110 non-*Saccharomyces* yeast strains were studied and only about 30% of the strains were able to utilize maltose and 25% maltotriose. Strain-dependent variance was notable, as most species included both maltose-positive and -negative strains, highlighting the importance of strain screening in addition to species screening. Maltotriose-positive strains (which were also maltose-positive) belonged to six different species (*Debaryomyces hansenii, Kazachstania servazzii, Saccharomycopsis fibuligera, Schizosaccharomyces pombe, Wickerhamomyces anomalus* and *Zygosaccharomyces rouxii*) [8]. In a study of Nikulin et al. [9], it was further shown that the ability to ferment maltose may also be revealed only after a long exposure to the sugar, thereby complicating the categorization of strains with respect to sugar use.

The type strain of the yeast Zygotorulaspora florentina (VTT C-94199; CBS 746) has been isolated from must. Other strains have been isolated from grapes [10], plant material and soft drinks [11]. The former name of the species was Zygosaccharomyces florentinus, but based on DNA analysis it was reclassified as a Zygotorulaspora species, joining Zygotorulaspora mrakii, in the genus [12]. A difference between the type strains of the species can be found in sugar utilization: Z. florentina is able to ferment maltose and assimilate trehalose, maltose and melezitose, whereas these traits are lacking in the sister species, Z. mrakii [12]. The sister clade of the genus is Torulaspora [12], making Torulaspora delbrueckii the closest brewing-related species. Culture collection strains of Z. florentina are also cited to be able to ferment maltose, but suitability of the species for brewing has only been investigated in a few studies to date [8,13,14]. Although Holt et al. [14] mentioned the possible suitability of the species for brewing on its own, due to maltose consumption, more attention has been paid to co- and sequential-fermentations with Saccharomyces cerevisiae. In cofermentation with a commercial ale yeast, the species was found to affect positively beer flavor [13]. The species has also been studied for winemaking [10,15,16], and in those studies, the species has been found to promote the levels of higher alcohols and esters, and to reduce volatile acidity in cofermentations with a commercial wine strain of S. cerevisiae. The positive effects on aroma, maltose-fermentation capability and the reported inability to grow at 37 °C (culture collection data, [11]) make the species an interesting candidate for brewing trials.

Here, we present results relating to the brewing potential of a maltose- and maltotriose-positive *Z. florentina* strain isolated from oak in Espoo, Finland. A number of brewing-relevant features were assessed, and these included the fermentation performance under different conditions. Sugar utilization and the ability to produce aroma compounds were assessed and results were compared to those of the type strain of the species and to two ale strains. The sensorial quality of the beer produced was assessed by a professional sensory panel. The suitability of the strain for use in breweries was also assessed with regard to the ability of the species to tolerate ethanol and a number of preservatives commonly used in other beverages.

2. Materials and Methods

2.1. Isolation

Three natural stands of oak (*Quercus robur*) in Otaniemi, Espoo, Finland, were sampled in late December 2017. Samples were collected using the method by Sniegowski et al. [17], which has been used previously for the isolation of yeasts from oak bark [9]: a sterile cotton swab was dipped in sterile glycerol (85%), gently rubbed against the bark and transferred to a sterile 15 mL tube. Enrichment media (yeast extract 0.3%, malt extract 0.3%, peptone 0.5%, sucrose 1%, ethanol 7.6%, 1 M HCl 0.1% and chloramphenicol 0.0001% [17]) was added to the tubes under aseptic conditions. Samples were then incubated for 2 weeks at 12 °C prior to plating of the suspension (120 μ L) on Sniegowski agar selection media (methyl- α -d-glucopyranoside 2%, Yeast Nitrogen Base (YNB)/without amino acids 0.67%, 1 M HCl 0.4% and agar 1.5% [17]). Emerging colonies were streaked on a YPD agar plate (1% yeast extract, 2% peptone, 2% glucose and 2% agar) and single colonies from this plate were grown up in YPD (2%) and stored at –80 °C in 30% glycerol.

2.2. Identification

The isolated strain VTT C-201041, referred to here as *Z. flo* OTA, was identified based on the internal transcribe spacer (ITS) sequence. The DNA was extracted as described by Pham et al. (2011). Polymerase chain reaction (PCR) of the ITS1-5.8S-ITS2 region of the ribosomal DNA (rDNA) region was performed using universal primers ITS1 (5'-TCCGTAGGTGAACCTGCGG-3') and ITS4 (5'-TCCTCCGCTTATTGATATGC-3'). The DNA was purified with the Qiagen MinElute PCR Purification Kit (Venio, The Netherlands) and sequenced at SeqLab (Göttingen, Germany). The obtained ITS sequence was identified using BLAST search (https://blast.ncbi.nlm.nih.gov/Blast.cgi, National Center for Biotechnology Information, U.S. National Library of Medicine, Bethesda MD, USA) in the NCBI nucleotide (nt) database.

2.3. Wort Preparation

At the VTT in-house pilot brewery (1 hL) 100%-malt wort of 15 °P was prepared using municipal Espoo City water. An infusion mash was carried out and involved the following profile: 30 min at 48 °C, 30 min at 63 °C, 30 min at 72 °C and 10 min at 78 °C. Wort was filtered with a Meura filter (Meura, Belgium) and boiled 60 min prior to the whirlpool. The wort was collected hot (>90 °C) in sterile kegs and stored at 0 °C. When not specified, pilsner malt (Viking Malt, Lahti, Finland) was used together with magnum hops, with a target of 45 IBU in the wort. For wheat beer, 40% of the malt bill was wheat malt (Viking Malt). Prior to fermentations, the wort was diluted to the appropriate strength using sterile, degassed Espoo City water.

2.4. Prefermentations

Screenings were carried out in the form of small-scale fermentations and confirmed in 2 L-scale fermentations. Single-cell colonies were inoculated from agar plates into Erlenmeyer flasks with 50 mL of YPD and incubated for 48 h on a shaker (120 rpm) at room temperature. For 2 L-scale fermentation, an additional propagation step was taken by adding the 50 mL into 200 mL of fresh YPD and incubated another 48 h on a shaker. The suspensions were centrifuged (4000 rpm; 5 min; 4 °C) and 20% slurries (200 mg fresh yeast/mL supernatant) were prepared. The fermentations were conducted in duplicate in 100 mL of 9 °P wort at a pitching rate of 1 g of fresh yeast/L. The fermentation vessels were 250 mL Erlenmeyer flasks, capped with airlocks filled with glycerol (85%). The fermentations were conducted on a shaker with low agitation (40 rpm) until no mass-change was observed in consecutive days. This was 10 days at 25 °C and 17 days at 15 °C. The 2 L-scale fermentations were conducted statically in stainless steel cylindrical fermentation vessels with 8 °P wort at 20 °C using the same pitching rate. The latter fermentation was monitored through regular sampling with an Anton Paar DMA 5000 M Density Meter and Alcolyzer (Anton Paar GmbH, Graz, Austria).

2.5. Ferulic Acid Usage

Ability to form the phenolic flavor compound 4-vinyl guaiacol (4-VG) was assessed as described by Mertens et al. (2017). The yeasts, Z. flo OTA and reference strains VTT A-81062 (producing 4-VG) and VTT A-63015 (not producing 4-VG), were inoculated $(0.5-2 \times 10^7 \text{ cells/mL})$ from YPD agar plates into 1.5 mL of YPD (2%) supplemented with ferulic acid (100 mg/L) in Eppendorf tubes and incubated five days on a shaker (120 rpm) in duplicate. The absorbances of yeast cultures and the blank YPD media, with and without the supplemented ferulic acid, were measured at ABS₃₂₀. A decrease in the absorbance greater than 10% relative to the blank (uninoculated YPD supplemented with ferulic acid) was considered as an indication of the ability to form phenolic flavor compounds from ferulic acid. The production of 4-vinylguaiacol was confirmed by smelling the cultures after incubation.

4-vinylphenol and 4-vinylguaiacol in bottled beers were analyzed according to the MEBAK method 2.21.3.3 Wort, Beer, Beer-based Beverages [18].

2.6. Temperature Tolerance

The ability of the yeasts to grow at different temperatures was screened using spot plates. Yeasts were propagated overnight in 20 mL of liquid YPD, centrifuged and resuspended to OD_{600} of 0.5 (1–5 × 10⁶ cells per mL) using sterile Milli-Q-filtered H₂O, and further-diluted to concentrations of 0.05, 0.005 and 0.0005 prior to pipetting spots (5 µL) of each dilution on YPD agar plates. The plates were incubated at 10 °C, 21 °C and 37 °C until colonies appeared. A lager yeast strain VTT A-63015 (psychrotolerant) and an ale yeast strain WLP380 (mesophilic) were used as references.

2.7. Dextrin Usage

Agar plate screening was performed using starch agar plates as described by Krogerus et al. (2019). The yeasts, *Z. flo* OTA and VTT A-81062, were grown overnight in YPD (2%), washed twice with sterile saline water (centrifuging 4000 rpm; 5 min; 4 °C) and resuspended to OD₆₀₀ 1.0 with sterile Milli-Q-filtered H₂O. The suspension (100 μ L) was spread on a starch agar plate (0.67% YNB/wo amino acids, 1.5% soluble starch (Merck, Darmstadt, Germany) and 40 mg/L of bromophenol blue with pH adjusted to 5.2 with 0.1 M HCl). The plates were incubated in an anaerobic jar (Anoxomat AN2CTS, Mart Microbiology, Drachten, The Netherlands) at 20 °C for 6 weeks.

2.8. Alcohol Sensitivity

Wort of 15 °P was diluted to 9 °P using autoclaved Espoo City water with and without supplemented ethanol (ABV 10%) to attain starting concentrations of 0%, 2% and 4% of ethanol. Yeasts were propagated in 50 mL of YPD 4% and in 200 mL of 9 °P wort on a shaker (120 rpm) prior to pitching at a rate of 5 g of fresh yeast mass/L into a wort with varying levels of ethanol. Static fermentations were performed in duplicate and were followed by monitoring the change in mass due to CO_2 loss over time. Sensitivity was determined based on the weight-loss curves. The lager yeast strain VTT A-63015 was used as a reference.

2.9. Preservative Tolerance

The tolerance of the strain *Z. flo* OTA towards common food preservatives was assessed in microplate cultivations using a Bioscreen C MBR incubator and plate reader (Oy Growth Curves Ab, Helsinki, Finland). The yeast was propagated by taking a loopful of fresh yeast mass from YPD agar and inoculating into 30 mL of liquid YPD. After two days on a shaker (120 rpm), the culture was centrifuged (4000 rpm, 5 min, 1 °C) and the pellet was washed with 30 mL of sterile 0.9% NaCl. A 20%-slurry was prepared and cell density measured using the NucleoCounter YC-100. Wells were filled with YPD (1% glucose w/v) with one of the following preservatives: ethanol 5% (v/v) (AaS, Rajamäki, Finland), sorbate 250 mg/L (potassium sorbate, Sigma-Aldrich, Darmstadt, Germany), benzoate 150 mg/L (sodium benzoate, Sigma-Aldrich, Darmstadt, Germany) and sulfite 200 mg/L (potassium metabisulfite, Brown, Poland). All media were adjusted to a pH of 4 prior to pitching approximately 2000 cells per well. The final volume was 300 µL per well and the cultivations were carried out at 20 °C with moderate shaking. Cultivations were conducted in triplicate.

2.10. Fermentations

With the isolated *Z. florentina* strain (Z. flo OTA) 2 L-scale fermentations were conducted, together with the type strain of *Z. florentina* VTT C-94199 (Z. flo C199) and an ale yeast VTT A-81062 (A62; a high-attenuating ale yeast strain). The yeasts were propagated first in 25 mL of YPD and the volume was increased to 500 mL the following day. Cultures were incubated on a shaker (120 rpm) and after 48 h in 500 mL, 20%-slurries were prepared and cell densities determined with a NucleoCounter YC-100TM (Chemometec, Denmark). The total pitching rate was 1.2×10^7 cells/mL and normal pilsner type wort at a strength of 12 °P was used. The wort was aerated to 10 ppm prior to pitching and the progression of fermentation was monitored by regular sampling and determination of alcohol,

wort gravity, pH and yeast mass. Samples for the HPLC analysis of sugars were collected at each sampling time.

For 10 L-scale fermentations, yeasts were propagated as follows: a loopful of yeast was inoculated into YPD and incubated aerobically on a shaker (inoculation into 25 mL, continued in 500 mL on the following day). The suspension was centrifuged, 20%-slurry prepared and inoculated into 1.5 L of 12 °P wort in a 2 L Schott-bottle capped with an airlock. After five days of static fermentation, the yeast was removed by centrifugation (4000 rpm; 5 min; 4 °C) and a 20% slurry was prepared. Cell number was determined as above and a pitching rate of 7×10^6 cells/mL was used. Fermentations were carried out in 12 °P wheat wort using the wheat beer yeast strain WLP380 as a reference. The wort was aerated to 10 ppm of oxygen prior to pitching and the fermentations were monitored through regular sampling as before. The young beers, so-called green beers, were transferred from fermenters to kegs, matured for four days at 12 °C and stabilized seven days at 0 °C before depth filtration (Seitz EK, Pall Corporation, New York, NY, USA). Prior to bottling, the beers were carbonated to 5 g/L. The bottled beers were stored at 0 °C. Samples for further analysis (sugars and aroma volatiles) were collected from both green beers.

2.11. Analyses

The samples collected from fermentations were centrifuged and supernatants were used in analyses after manual degassing. The specific gravity, alcohol level (v/v) and pH of samples were determined using an Anton Paar Density Meter DMA 5000 M with Alcolyzer Beer ME and pH ME modules (Anton Paar GmbH, Graz, Austria).

The yeast mass content of the samples (i.e., yeast in suspension) was determined by washing the yeast pellets twice with 25 mL of deionized H_2O in a centrifuge tube, resuspending in Milli-Q-filtered H_2O and drying overnight in preweighed crucibles at 105 °C. Where necessary, the yeasts were analyzed for cell viability using the Chemometec Nucleocounter.

Sugar content of wort was analyzed by HPLC. A Waters 2695 Separation Module and Waters System Interphase Module liquid chromatograph coupled with a Waters 2414 differential refractometer (Waters Co., Milford, MA, USA) was used. An Aminex HPX-87H Organic Acid Analysis Column (300 mm × 7.8 mm; Bio-Rad, Hercules, CA, USA) was equilibrated with 5 mM H₂SO₄ (Titrisol, Merck, Germany) in water at 55 °C, and samples were eluted with 5 mM H₂SO₄ in water at a 0.3 mL/min flow rate.

Yeast-derived volatile aroma compounds (acetaldehyde, higher alcohols and esters) were determined by headspace gas chromatography with a flame ionization detector (HS-GC-FID). Samples of 4 mL were filtered (0.45 μ m), incubated at 60 °C for 30 min and then 1 mL of the gas phase was injected (split mode; 225 °C; split flow of 30 mL/min) into a gas chromatograph equipped with an FID detector and headspace autosampler (Agilent 7890 Series; Palo Alto, CA, USA). Analytes were separated on a HP-5 capillary column (50 m × 320 μ m × 1.05 μ m column, Agilent, Santa Clara, CA, USA). The carrier gas was helium (constant flow of 1.4 mL/min). The temperature program was 50 °C for 3 min, 10 °C/min to 100 °C, 5 °C/min to 140 °C, 15 °C/min to 260 °C and then isothermal for 1 min. Compounds were identified by comparison with authentic standards and were quantified using standard curves. 1-Butanol was used as the internal standard.

Biogenic amine levels in bottled beer were determined by Eurofins Food Testing Belgium NV (Venecoweg 5, 9810 Nazareth, Belgium) using a liquid chromatograph with a method described by Smělá et al. [19].

2.12. Sensory Analysis

Bottled beer samples (matured as described in Section 2.10) were tasted and judged by a trained sensory panel of seven panelists certified by the Deutsche Landwirtschafts-Gesellschaft (DLG, Frankfurt, Germany). Tasting was performed in a dedicated tasting room (individual tasting chambers, white-colored room, no distracting influences and brown glasses with three-digit number labels) to

exclude all external misleading factors. The main flavor impressions were determined at a range from 1 (almost no perception) to 5 (very high perception). Flavor impressions were chosen according to Meier-Dörnberg et al. [20] (for a list of descriptors used, please see the Supplementary Material Figure S1). In addition, a tasting was performed under the same circumstances with the DLG scheme, in which the beer is judged by its aroma, taste, carbonation, body and bitterness in a range of 1–5, 1 being the lowest value (negative) and 5 being the highest value (positive).

2.13. Statistical Analysis and Graphs

Statistical analysis was performed on the fermentation data with a one-way ANOVA and Tukey's test using the "agricolae" package in R (RStudio Inc, Boston MA, U.S.A.; R Core Team, r-project; http://www.r-project.org/) and *t*-test in Excel. The significance level analysis was performed for pairwise sensory testing of single attributes according to MEBAK Sensory 3.1.1 and DIN EN ISO 5495:2007. The graphs were constructed in Excel.

3. Results

The weather in Espoo in December 2017 was exceptionally mild, being over 3.3 °C above the long-term average of -2 °C of the region [21,22] and daily max (T_{max}) rose above +0 °C in the area in each day of December [22] supporting the idea that there could still exist viable yeast on the bark of oak trees. To test the idea, a small sampling survey among oak trees in Otaniemi, Espoo was conducted. We used the same sampling procedure as in our previous study on oaks [9] to maintain comparability between the samplings. Indeed, many yeast colonies appeared on the isolation plates, but two of the plates were heavily contaminated by molds. From the third plate, we identified three colonies, of which two belonged to *Z. florentina* (with a query coverage 99%, ITS region identity to type strain was 100% in a BLAST search of the NCBI Nucleotide database, https://blast.ncbi.nlm.nih.gov/Blast.cgi, National Center for Biotechnology Information, U.S. National Library of Medicine, Bethesda, MD, USA) and one to *Saccharomyces paradoxus* (query cover 100%; identity 99.87%). The exceptional time of the year for sampling yeasts from nature in Finland yielded yeast as we hypothesized, but still no other species of the genus *Saccharomyces* were found. The brewing potential of *S. paradoxus* was already investigated [9], and thus, we continued with the other species, *Z. florentina*. As the two isolates of the species were from the same tree, they were considered as the same strain.

3.1. Screening Brewing Potential

Apparent attenuation levels achieved in preliminary fermentation trials were relatively high under all conditions tested, being highest (84.6%) at 15 °C (Table 1). The attenuation levels decreased as the temperature was increased, reaching 79.6% at 25 °C. However, higher temperature seemed to favor volatile aroma production (Supplementary Material Figure S2). To confirm these results, fermentation volume was increased to 2 L, and temperature was adjusted to 20 °C as a compromise between temperatures that support a high attenuation rate and aroma compound productivity. Indeed, the attenuation rate achieved (82.6%) was the median of the previous fermentations and the aroma production. Exceptions were 3-methylbutanol, 2-methylbutanol and 2-phenylethanol, which were actually increased (Supplementary Material Figure S2).

To confirm the ability to generate the characteristic spice/clove aroma of 4-vinylguaiacol (produced as a result of ferulic acid decarboxylation), the isolated *Z. florentina* strain was incubated in YPD supplemented with ferulic acid. The relative absorbance (ABS₃₂₀) was 77.4% of the blank and at the same level as the positive control strain A62, indicating reduced concentrations of ferulic acid.

	100 mL 15 $^\circ C$	100 mL 25 °C	2 L 20 °C
ABV%	3.73 ± 0.01 ^a	3.53 ± 0.04 ^b	3.5 ± 0.01
°Plato	1.28 ± 0.05 ^a	1.69 ± 0.12^{a}	1.41 ± 0.02
pН	4.41 ± 0.04 ^a	4.44 ± 0.21 ^a	4.33 ± 0.11
App. attenuation%	84.6 ± 0.4 $^{\rm a}$	79.6 ± 1.4 $^{\rm a}$	82.3 ± 0.3

Table 1. Fermentation results for *Z. flo* OTA strain in 9 °P wort in a 100 mL-scale and in 8 °P wort in a 2 L-scale. The results are the means of two independent fermentations.

Superscript letters (a–b): values in the same row with different letter differ significantly (*t*-test, p < 0.05; 2 L scale fermentation results were not included in the statistical analysis due to a different initial strength of wort).

3.2. 2 L-Scale Fermentations

The isolated *Z. flo* OTA strain was further characterized in 2 L-scale fermentations together with the type strain of *Z. florentina* VTT C-94199 (referred to as *Z. flo* C199 in this study) and—as high attenuation levels were achieved in the previous trials—with an ale yeast strain VTT A-81062 (A62). This ale strain utilized effectively maltose and maltotriose, giving an indication of the attenuation limit. In 12 °P wort, the highest apparent attenuation level achieved by A62 was 85.2%, followed by the type strain *Z.* flo C199 with an attenuation of 82.3% (Figure 1; Table 2). The Finnish isolate achieved an attenuation level of 77.3% (residual maltotriose was 5.3 g/L, i.e., approximately 60% of this sugar was consumed; Figure 2). The type strain produced beers with 1.5 g/L of maltotriose (89% consumed), whereas A62 consumed all maltotriose. With both *Z. florentina* strains, the maltotriose was utilized efficiently only after it had become the most abundant sugar in the wort, i.e., when all the other fermentable sugars—fructose, glucose and maltose—were fully consumed. The lack of diastatic activity was confirmed on the starch agar plates [23]; no color changes were observed with the Finnish *Z. florentina* strain, nor with the ale strain A62. These results indicate that high attenuation levels were not due to dextrin utilization, and are presumably due only to transmembrane sugar transport and consumption.

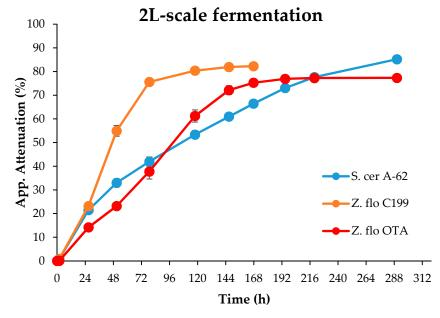


Figure 1. Progress of 2 L-scale fermentations (in 12 °P wort, at 20 °C) in relation to apparent attenuation. Values are the means from two independent fermentations. Error bars—when visible—represent the range between the duplicates.

	Z. flo OTA	Z. flo C199	A62	Threshold *
ABV%	5.03 ± 0.07 ^b	5.38 ± 0.02 ^a	5.55 ± 0.06 ^a	
°Plato	2.71 ± 0.15^{a}	2.12 ± 0.03 ^b	$1.77 \pm 0.12^{\text{ b}}$	
pH	4.24 ± 0.01 ^a	4.27 ± 0.01 ^a	$4.14 \pm 0.01 {}^{b}$	
App. attenuation%	77.3 ± 0.9 ^b	82.3 ± 0.23 ^a	85.2 ± 0.7 ^a	
Viability%	86.1 ± 1.4 ^a	71.0 ± 0.7 ^b	92.0 ± 3.3^{a}	
Acetaldehyde	13 ± 1^{a}	5.6 ± 0.2^{b}	11.7 ± 1^{a}	25 mg/L
Propanol	12.6 ± 0.7 ^b	$14 \pm 0.1 {}^{b}$	17.9 ± 0.3^{a}	800 mg/L
2-methylbutanol	9.8 ± 0.4 ^b	7.3 ± 0^{c}	14.2 ± 0.2^{a}	65 mg/L
3-methylbutanol	37.8 ± 0.9 ^b	$37 \pm 0.1 ^{b}$	45.4 ± 0.5^{a}	70 mg/L
2-methylpropanol	20.3 ± 0.7 ^a	15.9 ± 0.1 ^c	$18.2 \pm 0.1 {}^{b}$	-
2-phenylethanol	9.9 ± 0.7^{a}	7.2 ± 0.3 ^b	$8.4 \pm 0.5 \ ^{ab}$	125 mg/L
3-methylbutyl acetate	ND ^b	ND ^b	0.8 ± 0^{a}	1.6 mg/L
2-phenylethyl acetate	2.1 ± 0.3^{a}	$0.8 \pm 0.1 {}^{b}$	0.2 ± 0^{b}	3.8 mg/L
Ethyl acetate	22.8 ± 0.5 ^b	13.8 ± 0.1 ^c	31.4 ± 0.2 ^a	33 mg/L
Ethyl hexanoate	0.05 ± 0^{b}	0.08 ± 0^{b}	0.58 ± 0.04 ^a	0.23 mg/L
Ethyl octanoate	ND ^c	0.1 ± 0^{b}	0.3 ± 0^{a}	0.9 mg/L
Ethyl decanoate	0.1 ± 0^{a}	0.1 ± 0^{a}	ND ^a	1.5 mg/L

Table 2. Results of 2 L-scale fermentations in 12 °P wort at 20 °C. Volatile aroma values are all expressed as mg/L.

* Flavor threshold values according to Meilgaard [24]; ND—not detected; Superscript letters (a–c): values in the same row with different letter differ significantly (p < 0.05) as determined by a one-way ANOVA and Tukey's test.

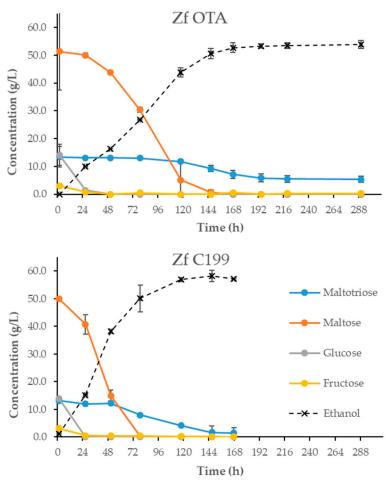


Figure 2. Cont.

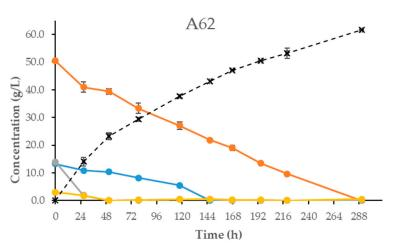


Figure 2. Consumption of individual sugars during the fermentation. The dotted line represents the progress of the fermentation with respect to the ethanol level. Values are the means from two independent fermentations. Error bars—when visible—represent the deviation between duplicates.

The Finnish strain *Z. flo* OTA had higher values compared to the type strain *Z. flo* C199 for most of the volatile aroma compounds analyzed (Table 2). Although none of the values exceeded the indicative flavor threshold values [24], aroma levels were comparable to the levels of the reference ale strain A62. The Finnish isolate had three aroma values—ethyl acetate (fruity), 3-methylbutanol (banana) and 2-phenylethyl acetate (floral)—over the lower flavor impact values (i.e., the value that could be affecting the taste, although the compound itself is not recognized; definition: aroma level divided by threshold value > 0.5 [24]). The A62 strain had the lower impact values exceeded by four compounds (including ethyl hexanoate (apple and aniseed), which was over the flavor threshold value of 0.58 mg/L). In addition, the concentrations of 2-methylpropanol (alcoholic and bitter), 2-phenylethanol (rose and honey), 2-phenylethyl acetate (rose and perfume) and ethyl decanoate (pear) in beers produced by *Z. flo* OTA were above those produced by the reference ale strain. Although the type strain *Z. flo* C199 had a shorter fermentation time than the Finnish strain (seven days and nine days, respectively) and reached a higher attenuation level, the Finnish strain maintained higher viability after the fermentations (71% and 86%, respectively), enabling possible recirculating for subsequent batches, and performed better with respect to the production of aroma volatiles.

3.3. 10 L-Scale Fermentations

In the next step, we compared the Finnish isolate to commercial wheat beer yeast WLP380 at the 10 L-scale. We chose wheat beer as our target style as the Finnish strain demonstrated the potential to produce the phenolic compound 4-vinylguaiacol—a flavor that is desirable in wheat beers. Both bottled beers had concentrations of 4-vinylgauiacol (clove-like, smoky phenolic flavor) and 4-vinylphenol (spicy, medical, phenolic flavor) above the flavor threshold (Table 3). According to the results of the chemical analyses, both beers should contain perceptible phenolic aromas. WLP380 performed strongly, reaching an attenuation level of 69% in less than two days (35 h), whereas it took nine days for the *Z. florentina* strain to complete the fermentation (Figure 3). The final attenuation level (74.0%) of *Z. florentina* was higher than WLP380 (71.8%; Table 3), but lower than in the previous 2 L-scale fermentation (77.3%). The deviation between maltotriose levels in the final gravity (3.33 and 3.09 °P, respectively). The maltotriose left in the *Z. florentina* beer corresponded to 42.6% consumption, which is less than the previously observed consumption of 60% at the 2 L-scale.

10 of 19

	WLP380 Green Beer	Zf OTA Green Beer	WLP380 Bottled	Zf OTA Bottled	Threshold *
ABV%	4.62 ± 0.04 ^a	4.77 ± 0.04 ^a			
°Plato	3.30 ± 0.07 ^a	3.09 ± 0.1^{a}			
pН	4.62 ± 0.00^{a}	4.25 ± 0.00 ^b			
Attenuation%	71.8 ± 0.6 ^a	74.1 ± 0.8 ^a			
Residual maltotriose g/L	10.8 ± 0.6 ^a	$7.4 \pm 0.5 {}^{b}$			
Acetaldehyde	1.36 ± 0.23 ^b	8.02 ± 0.26 ^a	4.11	1.06	25 mg/L
Propanol	15.29 ± 1.11 ^a	12.43 ± 0.15^{a}	15.43	9.10	800 mg/L
2-methylbutanol	17.43 ± 1.11 ^a	7.9 ± 0.06^{a}	17.70	6.28	65 mg/L
3-methylbutanol	48.71 ± 3.24 ^a	35.65 ± 0.29 ^a	49.51	27.98	70 mg/L
2-methylpropanol	41.07 ± 3.07 ^a	17.58 ± 0.08^{a}	41.51	13.31	-
2-phenylethanol	15.36 ± 0.9^{a}	6.17 ± 0.19 ^b	16.40	5.10	125 mg/L
3-methylbutyl acetate	5 ± 0.3^{a}	0.02 ± 0^{b}	4.40	0.02	1.6 mg/L
2-phenylethyl acetate	1.1 ± 0.02^{a}	1.16 ± 0.06^{a}	1.27	1.15	3.8 mg/L
Ethyl acetate	45.84 ± 3.44 ^a	17.76 ± 0.51 ^a	44.25	13.40	33 mg/L
Ethyl hexanoate	0.14 ± 0^{a}	0.08 ± 0^{b}	0.15	0.06	0.23 mg/L
Ethyl octanoate	0.46 ± 0^{a}	0.05 ± 0^{b}	0.60	0.05	0.9 mg/L
Ethyl decanoate	0.13 ± 0.01 ^a	0.03 ± 0^{b}	0.23	0.09	1.5 mg/L
4-vinylguaicol			1.4	1.3	0.25 mg/L
4-vinylphenol			1.2	1.2	0.25 mg/L

Table 3. 10 L-scale fermentation results. Green beer, (i.e., the beer after the primary fermentation, but prior to the maturation step) values are the means of duplicate-fermentations; prior to bottling, duplicates were combined and the results are means of technical replicates.

* Flavor threshold values according to Meilgaard [24]; Superscript letters (a,b): values in the same row with different letter differ significantly (p < 0.05) as determined by a one-way ANOVA and Tukey's test.

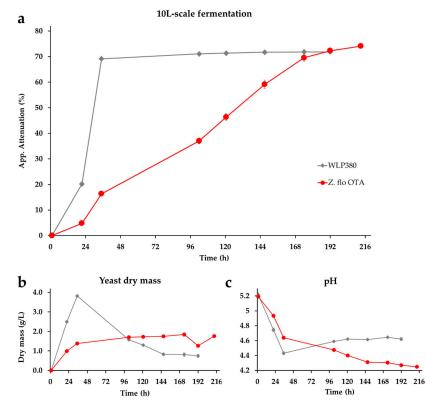


Figure 3. Fermentation characteristics of the *Z. florentina* strain *Z. flo* OTA and the reference ale yeast strain WLP380 in regard to (**a**) apparent attenuation, (**b**) dry mass and (**c**) pH. Original strength of the wort was 12 °P and the fermentations were conducted at 20 °C. Error bars—when visible—represent the range between the duplicates.

As expected, the classic wheat beer strain WLP380 produced high levels of fruity esters of ethyl acetate (fruity and solvent) and 3-methylbutyl acetate (i.e., isoamyl acetate; banana) having levels (45.8 mg/L and 5 mg/L, respectively) over the threshold values (33 mg/L and 1.6 mg/L, respectively) (Table 3). Additionally, the 3-methylbutanol level (48.7 mg/L; banana) was over the minor flavor impact value. In green beers, the only aroma compound at similar levels between WLP380 beer and *Z. florentina* beer was 2-phenylethyl acetate (1.1 mg/L and 1.2 mg/L, respectively); otherwise, the aroma levels of *Z. florentina* were clearly lower, having only one volatile compound at a concentration over the minor flavor impact value (3-methylbutanol, 35.7 mg/L). The levels of most aroma compounds were slightly below the results obtained in the previous 2 L-scale fermentation as well. Although the *Z. florentina* strain lacked the distinct peak in dry mass values (Figure 4) that is characteristic of a flocculent strain, after the maturation step the beer was easier to filter than the reference ale yeast, indicating a good flocculation after the main fermentation (data not shown).

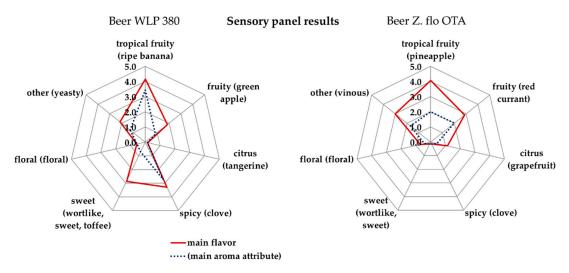


Figure 4. Comparison of the flavors grouped according to the main categories and the respective main aroma attribute for beer produced with the yeast strains *S. cerevisiae* WLP 380 (**left**) and *Z. florentina Z. flo* OTA (**right**).

3.4. Sensory

Beer "WLP380 bottled" was described as pure, pleasant top-fermented with clove and ripe banana in smell and as pure, pleasant top-fermented with clove and ripe banana, full-bodied, delicate and harmonic finish in taste with good carbonation. Beer "Zf OTA" was described as emphatically fruity, wine-like in smell and as emphatically fruity, wine-like, slightly acidic, thin/dry and slightly astringent bitterness in taste, with good carbonation. Both beers were evaluated with grades above 4 according to the DLG tasting scheme (Table 4). Values below 4 indicate off-flavors. Hence, no off-flavors were recognized or described. Beer "WLP380 bottled" was evaluated with very high grades. Beers above 4.5 are above the average. All grades of "WLP380 bottled" were above 4.5. Beer "Zf OTA" was rated with 4.7 and 4.6 in body and carbonation. Purity of taste and aroma (smell) were rated as 4.3 and 4.1, indicating acceptable beer taste. Bitterness of beer "Zf OTA" had 4.0 and indicated that bitterness is still acceptable but not harmonic. This is also indicated in the descriptive tasting result "slightly astringent bitterness". In summary beer "WLP380 bottled" was rated better than beer "Zf OTA", whereas beer "WLP380 bottled" was more wheat beer-like with phenolic aromas and "Zf OTA" was fruitier and wine-like without any descriptions of phenolic aromas.

	-	
	WLP380 Bottled	Z. flo OTA Bottled
Aroma (smell) *	5.0	4.3
Purity of taste *	4.6	4.1
Body	5.0	4.7
Carbonation	4.9	4.6
Quality of bitterness	5.0	4.0

Table 4. Results according to the Deutsche Landwirtschafts-Gesellschaft (DLG) scheme, in which the beer is judged by its aroma, taste, carbonation, body and bitterness in a range of 1–5, 1 being the lowest value (negative) and 5 being the highest value (positive); arithmetic mean of results of 10 tasters.

* no off-flavors were recognized.

Results of a sensory scheme with a focus on yeast-derived aromas according to Meier-Dörnberg et al. [20] are shown in Figure 4. The two beers produced with S. cerevisiae WLP 380 (left) and Z. florentina Z. flo OTA (right) have different aroma profiles. Spicy, clove-like aroma was recognized for beer WLP 380, whereas spicy/phenolic was not recognized by the tasting panel for beer Z. flo OTA. The significance level of important the following main aroma attributes was of $\alpha = 0.05$ according to the method pairwise test of MEBAK sensory 3.1.1 and DIN EN ISO 5495:2007: ripe banana, tropical fruity, clove for beer WLP 380 and tropical fruity for beer Z flo. OTA. An absence of the spicy attributes juniper, pepper and cinnamon and the attribute smoky was also tasted for beer Z. flo OTA with a significance level 0.05. The result for the spicy/phenolic attributes was not expected given that chemical results for 4-vinylgauaicol and 4-vinylphenol concentrations were above the aroma threshold (Table 3). The beer Z. florentina OTA had fruity (main attribute red currant), tropical fruity (main attribute pineapple) and other flavors (main attribute vinous) with grades of 3 and higher. The authors hypothesize that the fruity and vinous aroma covers or integrates the spicy, phenolic, clove-like flavor so that it is not perceived as the wheat-beer typical clove-like spicy flavor. The beer WLP 380 had a strong tropical fruity flavor (main attribute ripe banana), fruity flavor with grade 2 (main attribute green apple) strong sweet flavors (main attributes wort-like and toffee). Sweet flavors were not recognized in beer Z flo OTA. This beer had a higher fermentation degree and a lower maltotriose concentration, which may explain this difference in the aroma profile. In summary, aroma profiles of the beers were completely different, whereupon spicy, clove-like phenolic aroma, vinous aroma and different fruity characteristics can be identified as key differences together with the differing bitterness (Table 4, descriptive tasting, Figure 4).

3.5. Ethanol Concentration and Fermentation Performance

Good results (i.e., no clear off-flavors) from the sensory analysis urged us to analyze the strain further. The apparent attenuation levels at the 10 L-scale were evidently down from the 80%-values at the beginning. There was a clear drop from the 2 L-scale to a 10 L-scale (77% and 74%, respectively), but the drop was even greater from 8 °P wort to 12 °P wort at the 2 L-scale. It was also observed that high attenuation levels achieved in pretrials were maintained when the volume was increased from the 100 mL to 2 L-scale, but decreased when the wort OG was increased in the following fermentations. These findings suggested that elevated ethanol levels could play a crucial role here. To assess the relative ethanol sensitivity of the strain, we set up a small-scale (100 mL) fermentation in 9 °P wort supplemented with ethanol levels of 0%, 2% and 4%. Indeed, as can be seen from the weight-loss curves (Figure 5), the elevated ethanol levels impeded the *Z. florentina* fermentation, while they had no effect on the reference lager strain A15. With 4% ethanol supplementation, the progress of the fermentation at the beginning was comparable to other *Z. florentina* fermentations, but decreased already after 0.36 g of weight-loss suggesting that ABV levels slightly above 4% were already limiting fermentation performance.

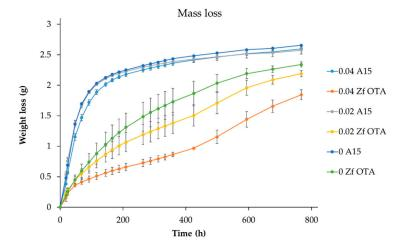


Figure 5. Weight-loss curves of 9 °P wort supplemented with 0%, 2% and 4% of ethanol with the isolated *Z. florentina* strain and lager yeast strain A15. Error bars—when visible—represent the range between duplicates.

3.6. Suitability of the Strain for Commercial Breweries

In the final step, we wanted to explore the suitability of the strain for commercial use in breweries. A precondition for any product is safety. To assess the safety of the *Z. flo* OTA beer, biogenic amine levels were measured in bottled beers. Only low levels of cadaverine $(1.55 \pm 0.22 \text{ mg/kg})$ and putrescine $(5.48 \pm 1.42 \text{ mg/kg})$ were found. These levels are comparable to levels found in commercial beers [25] suggesting minimal risk from biogenic amines.

The other aspect is the usability of the strain in general. Strains of *Z. florentina* were isolated from soft drinks. As soft drinks and other alcoholic and non-alcoholic beverages are often prepared in the same facilities where beers are produced, an essential part of the coherent evaluation of the strain is to assess the usability in regards to other beverages, i.e., the ability of the strain to tolerate different preservatives. Although all the studied preservatives delayed the growth of *Z. florentina*, only sorbate (250 ppm) was able to completely inhibit growth throughout (Figure 6). Even the high level of sulfite (200 ppm) was not sufficient to prevent the eventual growth of the strain and, once adapted to sulfite, the growth rate was similar to that of the control.

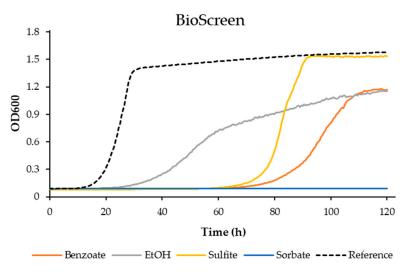


Figure 6. The effects of different preservatives on the growth (OD600) of *Z. florentina* in microplate cultivations. The curves are the means of three replicates. For deviation between the replicates, please see the Supplementary Material, Figure S3.

4. Discussion

The most notable feature of Z. florentina strains was their ability to utilize the main wort sugars and, as a consequence, to reach good apparent attenuation levels. In 12 °P wort, the alcohol by volume (ABV) levels produced were comparable to a commercial ale yeast due, in particular, to their ability to utilize maltotriose. Maltose was fully depleted in all fermentation conditions and, although the consumption of maltotriose was reduced in stronger wort, the apparent attenuation levels of 74% are still comparable to those of many commercial brewing yeast strains. This is a relatively rare trait among wild yeasts [7], as many of the reported wild yeasts shown to have beer brewing potential still lack the ability to ferment maltotriose [26–28]. This applies to wild S. cerevisiae strains as well [29]. Contrary to wild strains, most domesticated brewing strains of S. cerevisiae have an AGT1 gene, which codes transporters for the uptake of common sugars in wort, including maltotriose [29,30]. The other important genes for maltotriose utilization can be found in the MAL gene family [30]. This gene family is also found from wild *Saccharomyces*, but without recombination, these genes have not been found to code transporters for maltotriose utilization [31,32], emphasizing the role of domestication in the evolution of maltotriose utilization. Less is known about the genes behind maltotriose consumption within the non-Saccharomyces species. With the diastatic strains, the consumption of maltotriose can be explained by α -glucosidase secreted outside the cell to break down the longer-chain sugars. However, as the strain of Z. florentina studied here was not able to grow on starch-agar, indicating no diastatic power, it is more likely that the sugar was taken up into the cell through transmembrane transporters. Considering that maltotriose-positive species in nature are rare, as is maltotriose itself, a possibility is that these transporters were originally designed for uptake of some other sugars. For the genetic studies of yeast metabolism, all maltotriose-positive wild yeasts offer valuable material.

A further requirement for a brewing strain is the ability to tolerate the levels of ethanol found in standard beers. Results suggest that the Finnish Z. *florentina* strain is most effective when the wort's starting gravity is below 10 °P. At higher gravities, the relative ABV yields decreased and this can be, at least partly, attributed to ethanol levels reaching 5% ABV. Although growth was observed eventually during microplate screening experiments at ethanol levels of 5%, the lag-phase was clearly extended. Fermentation trials with worts supplemented with different levels of ethanol confirmed the inhibitory effect. Interestingly, however, once fermentation was initiated, the fermentation rates were relatively similar, with or without ethanol exposure, suggesting that ethanol tolerance may be achieved through physiological adaptation. In the study of Methner et al. [8], only one of the further-selected yeast strains (belonging to species S. pombe) reached ABV-values over 5% within 14 days. Maltotriose-negative, but maltose-positive wild Saccharomyces spp. have been reported to reach ABV values of around 6% of ethanol [9,26]. High ethanol levels require high sugar levels, limiting the occurrence of such environments in nature, and the ability to take advantage of such occasions is often attributed to the Saccharomyces spp., especially to S. cerevisiae [33]. The sensitivity of Z. florentina to ethanol may limit its potential application in brewing. Ethanol tolerance is, however, a malleable trait and evolutionary engineering has been applied successfully to brewing strains to improve their ability to withstand the conditions associated with high gravity wort [34]. Similar strategies could feasibly be applied to Z. florentina.

The fermentation efficiency of *Z. florentina* was reduced also at greater fermentation volumes. Increasing from the 2 L-scale to the 10 L-scale cut down the attenuation rates. In higher volumes, especially in cylindroconical vessels, the hydrostatic pressure and carbon dioxide pressure in suspension increase, affecting the conditions of cells in suspension [35]. Thus, a slightly weakened performance with the *Z. florentina* strain could be expected. Scaling-up often necessitates the optimization of conditions—like pitching rate, wort aeration and fermentation temperature—and this may be the case here. However, as the strain of *Z. florentina* used in this study has had no history of domestication, and had only one fermentation step prior to the main fermentation, the preferred option would be adaptive steps to increase tolerance against higher volumes and ethanol levels. The simplest option would be repeated repitching. While investigating the suitability of the *Lachancea thremotolerans* strain

The advantageous traits possessed by *Z. florentina* can only be considered relevant if they are accompanied by the production of metabolites that contribute positively to beer quality. In this respect, the generation of volatile aroma compounds (higher alcohols and esters) is particularly important. Relative to flavor threshold values, the highest aroma compound productivities were observed with 3-methylbutanol, ethyl acetate and 2-phenylethyl acetate. These compounds are frequently mentioned in wild yeast studies and produce banana, fruity and honey-like flavor notes [8,36]. As the levels of these compounds, however, remained under the flavor threshold values, none of the individual aromas dominated. Overall, the production of aroma compounds was decreased as the fermentation volume was increased. In regards to aroma volatile productivity, the most optimal conditions in this study were at the 2 L-scale at 20 °C. To what extent this outcome was due to suitable circumstances (volume and temperature) and how much to other conditions (pitching rate, wort strength, etc.) remains a subject for further studies.

The beer produced with *Z. florentina* was of an acceptable quality and, importantly, had distinct flavor notes, distinguishing it from the reference beer produced by the commercial ale strain WLP 380. In particular, there was a specific fruity (main attribute red currant), tropical fruity (main attribute pineapple) and wine-like aroma profile according to the tasting scheme of Meier-Dörnberg et al. [20]. Distinctive beer aroma profiles have similarly been described for other non-*Saccharoymces* species used for beer production [14,27,37–41]. Both yeast strains included in the sensory trials are POF⁺ and produced 4-vinylgauaicol and 4-vinylphenol in concentrations above the aroma threshold. Interestingly though, in *Z. florentina* beer, no phenolic/spicy/clove-like flavor notes were recognized by the tasting panel. Therefore, the authors hypothesize that the fruity and vinous aroma covers, or integrates, the phenolic flavor, so that the beers did not have the expected wheat-beer flavor profile. This phenomenon has not been reported previously, but comparable observations have been made for other flavor compounds. The corn-like flavor of dimethylsulfide, for example, may be masked by the presence of phenylethanol [42], and the worty flavor notes of various aldehydes can be covered by esters [43] or ethanol [44]. A positive outcome of the sensory analysis was the absence of any notable off-flavor, further strengthening the case for *Z. florentina* as a potentially valuable brewing strain.

Irrespective of functional properties, any species considered for application in the food industry must be completely safe to handle, produce a safe product and not pose a contamination risk in the production facility. In this regard, Z. florentina can be found on the inventory list of microorganisms with technological beneficial use [45] with a recorded history in food production. In addition, there are no reported pathogenicity cases related to the species, which is line with the strains' reported inability to grow at 37 °C (culture collection data, [11]). To assess the safety of the product, biogenic amine levels in the beers were measured also, but only trace levels were found and these were comparable to levels found in beers produced by commercial yeasts [25]. Although there are no known health concerns related to the species, in order for the strain to be considered suitable for commercial production, its genome should be sequenced and potential for pathogenicity determined at the gene level to prevent possible health implications if the strain acquired a higher temperature tolerance. Additionally, the ability of the species to tolerate antifungal compounds could be assessed to ensure that any emergent pathogenicity was treatable. With regard to the risk of cross-contamination within brewing facilities, there are several strains of the species available from culture collections that were originally isolated from soft drinks [11], suggesting that the species may have contamination capability. Indeed, our strain was able to tolerate a range of common preservatives including benzoate, ethanol and sulfite. Sorbate was the only preservative effective against the strain. Thus, in order to deploy the strain, a brewer should pay attention to hygiene and be careful not to introduce the yeast into other products produced in or near the same bottling lines.

A trait relevant to the potential application is temperature tolerance, as this has an impact on permissible process conditions, microbiological control and potential pathogenicity. Although the studied strain was not extremely cold tolerant, it clearly preferred cooler temperatures. This trait appears to be consistent amongst culture collection strains of the species [11], as none of them were reported to be able to grow at human body temperature. Thus, optimizing fermentation conditions could involve lowering the fermentation temperatures, and ethanol tolerance could be further assessed at these lower temperatures. Temperature preference has also been shown to be crucial for successful isolation from the nature of different species [46]. Multiple species often coexist and those that prefer ambient temperatures can have a competitive advantage relative to those with lower temperature optima for growth. Although, *Z. florentina* is not cryophilic, preference for cooler temperatures was evident based on isolation time and the enrichment temperature of 12 °C. Lower enrichment temperature may also have helped the strain to tolerate the relatively high concentrations of ethanol (7.8% ABV) used in the isolation protocol. As the strain did not prefer the higher ethanol levels, streaking the enrichment media, even those without any signs of growth (haze, pressure), was a prerequisite for successful isolation.

While temperature preference may have played a role in the isolation of the species, the environmental niche (oak bark) is likely to have been just as important. A strong connection between oaks and Saccharomyces spp. is well-established [17,46,47], but oak trees host a diverse range of yeasts, many of which have been found to have traits suitable for brewing. While isolating *Saccharomyces* spp. from oak in a previous study [9], among the few identified non-Saccharomyces isolates were species such as T. delbrueckii and L. thermotolerans, which have also shown promise as alternative brewing strains [28,48,49]. Though less well characterized with respect to brewing performance, Z. florentina also appears to show considerable potential in this regard. Why *Saccharomyces* spp. and other yeast species appear to prefer oak is not yet understood. It may be that oaks are simply a safe harbor for the otherwise nomadic yeasts, as suggested by Goddard and Greig [33]. Sampaio et al. [46] demonstrated a positive correlation between the sugar content of bark (tree-species specific) and incidence of certain species, suggesting that species composition could be, at least partly, related to the availability of fermentable sugar. However, to validate this assumption, more data about the sugary exudates of the bark of different tree-species should be determined, and comprehensive sampling of tree species should be carried out. Current knowledge may be biased towards oaks as these are often the preferred choice to sample, as in the current study.

Overall, the isolated strain illustrated many interesting characteristics in regards to potential brewing application. The ability to utilize maltose and maltotriose in particular is an interesting feature from a brewing perspective. Additionally, the distinctive flavor profile of the beer suggests that the species may be suitable for product differentiation. Promising results obtained also with the type strain demonstrated that there is a significant potential in screening further strains of the species for their brewing potential. Future research could focus on adaptive evolution of the strain/species to tolerate higher ethanol levels and larger fermentation volumes. Additionally, tracking the sugar transporters responsible for maltose and maltotriose utilization could help to better understand the occurrence of these traits in nature.

Supplementary Materials: The following are available online at http://www.mdpi.com/2306-5710/6/4/58/s1, Figure S1: Flavor descriptors used in sensory analysis, Figure S2: Screening fermentation results with volatile aroma compounds, Figure S3: Individual curves for BioScreen runs.

Author Contributions: Conceptualization, J.N., B.G. and M.H.; methodology, J.N., B.G. and M.H.; formal analysis, J.N., R.E. and M.H.; investigation, J.N., R.E., M.H. and B.G.; writing—original draft preparation, review and editing, J.N., M.H. and B.G.; supervision, B.G.; project administration, B.G.; funding acquisition, B.G. All authors have read and agreed to the published version of the manuscript.

Funding: This research was supported by the Baillet Latour Fund within the framework of a scholarship for doctoral students.

Acknowledgments: The authors would like to thank Aila Siltala, Eero Mattila, Liisa Änäkäinen, Atte Mikkelson, Riikka Juvonen and Kristoffer Krogerus from VTT Technical Research Centre for their assistance; and Stijn De Graeve and Yannick Vervoort from AB InBev Global Innovation and Technology Center for reviewing the paper.

Conflicts of Interest: The authors declare no conflict of interest.

References

- 1. Beer Production Worldwide from 1998 to 2018. Available online: https://www.statista.com/statistics/270275/ worldwide-beer-production/ (accessed on 15 July 2020).
- Sänger, F.; Estevez Rutishauser, G.; Rickert, S. A Perfect Storm Brewing in the Global Beer Business | McKinsey & Company. Available online: https://www.mckinsey.com/business-functions/marketing-and-sales/ourinsights/a-perfect-storm-brewing-in-the-global-beer-business# (accessed on 15 July 2020).
- 3. Bellut, K.; Arendt, E.K. Chance and Challenge: Non-*Saccharomyces* yeasts in nonalcoholic and low alcohol beer brewing—A review. *J. Am. Soc. Brew. Chem.* **2019**, *77*, 77–91. [CrossRef]
- 4. Beer—worldwide | Statista Market Forecast. Available online: https://www.statista.com/outlook/10010000/ 100/beer/worldwide?currency=eur (accessed on 15 July 2020).
- 5. Cubillos, F.A.; Gibson, B.; Grijalva-Vallejos, N.; Krogerus, K.; Nikulin, J. Bioprospecting for brewers: Exploiting natural diversity for naturally diverse beers. *Yeast* **2019**, *36*, 383–398. [CrossRef] [PubMed]
- 6. Hittinger, C.T.; Steele, J.L.; Ryder, D.S. Diverse yeasts for diverse fermented beverages and foods. *Curr. Opin. Biotechnol.* **2018**, *49*, 199–206. [CrossRef] [PubMed]
- 7. Steensels, J.; Verstrepen, K.J. Taming wild yeast: Potential of conventional and non-conventional yeasts in industrial fermentations. *Annu. Rev. Microbiol.* **2014**, *68*, 61–80. [CrossRef] [PubMed]
- 8. Methner, Y.; Hutzler, M.; Matoulková, D.; Jacob, F.; Michel, M. Screening for the brewing ability of different non-*Saccharomyces* yeasts. *Fermentation* **2019**, *5*, 101. [CrossRef]
- 9. Nikulin, J.; Vidgren, V.; Krogerus, K.; Magalhães, F.; Valkeemäki, S.; Kangas-Heiska, T.; Gibson, B. Brewing potential of the wild yeast species *Saccharomyces paradoxus*. *Eur. Food Res. Technol.* **2020**, *1*, 1–15. [CrossRef]
- 10. Lencioni, L.; Taccari, M.; Ciani, M.; Domizio, P. *Zygotorulaspora florentina* and *Starmerella bacillaris* in multistarter fermentation with *Saccharomyces cerevisiae* to reduce volatile acidity of high sugar musts. *Aust. J. Grape Wine Res.* **2017**, *24*, 368–372. [CrossRef]
- 11. CBS Database CBS Database. Available online: http://www.wi.knaw.nl/Collections/Biolomics.aspx?Table=CBSstraindatabase (accessed on 26 July 2020).
- 12. Kurtzman, C.P. *Zygotorulaspora* Kurtzman (2003). In *The Yeasts;* Elsevier: Amsterdam, The Netherlands, 2011; Volume 2, pp. 949–951, ISBN 9780444521491.
- 13. Canonico, L.; Galli, E.; Ciani, E.; Comitini, F.; Ciani, M. Exploitation of three non-conventional yeast species in the brewing process. *Microorganisms* **2019**, *7*, 11. [CrossRef]
- 14. Holt, S.; Mukherjee, V.; Lievens, B.; Verstrepen, K.J.; Thevelein, J.M. Bioflavoring by non-conventional yeasts in sequential beer fermentations. *Food Microbiol.* **2018**, *72*, 55–66. [CrossRef] [PubMed]
- Lencioni, L.; Romani, C.; Gobbi, M.; Comitini, F.; Ciani, M.; Domizio, P. Controlled mixed fermentation at winery scale using *Zygotorulaspora florentina* and *Saccharomyces cerevisiae*. *Int. J. Food Microbiol.* 2016, 234, 36–44. [CrossRef] [PubMed]
- 16. Domizio, P.; Romani, C.; Lencioni, L.; Comitini, F.; Gobbi, M.; Mannazzu, I.; Ciani, M. Outlining a future for non-*Saccharomyces* yeasts: Selection of putative spoilage wine strains to be used in association with *Saccharomyces cerevisiae* for grape juice fermentation. *Int. J. Food Microbiol.* **2011**, *147*, 170–180. [CrossRef]
- 17. Sniegowski, P.D.; Dombrowski, P.G.; Fingerman, E. *Saccharomyces cerevisiae* and *Saccharomyces paradoxus* coexist in a natural woodland site in North America and display different levels of reproductive isolation from European conspecifics. *FEMS Yeast Res.* **2002**, *1*, 299–306.
- 18. Jacob, F. MEBAK Wort, Beer, Beer-Based Beverages, 1st ed.; MEBAK: Freising-Weihenstephan, Germany, 2013.
- Smělá, D.; Pechová, P.; Komprda, T.; Klejdus, B.; Kubán, V. Liquid chromatographic determination of biogenic amines in a meat product during fermentation and long-term storage. *Czech J. Food Sci.* 2011, 21, 167–175. [CrossRef]
- 20. Meier-Dörnberg, T.; Hutzler, M.; Michel, M.; Methner, F.-J.; Jacob, F. The importance of a comparative characterization of *Saccharomyces cerevisiae* and *Saccharomyces pastorianus* strains for brewing. *Fermentation* **2017**, *3*, 41. [CrossRef]

- Pirinen, P.; Simola, H.; Aalto, J.; Kaukoranta, J.P.; Karlsson, P. Ruuhela R Tilastoja Suomen Ilmastosta 1981–2010—Climatological Statistics of Finland 1981–2010; Finnish Meteorological Institute (Erik Palménin aukio 1): Helsinki, Finland, 2012; ISBN 978-951-697-766-2.
- 22. Download observations—Finnish Meteorological Institute. Available online: https://en.ilmatieteenlaitos.fi/ download-observations (accessed on 15 July 2020).
- Krogerus, K.; Magalhães, F.; Kuivanen, J.; Gibson, B. A deletion in the STA1 promoter determines maltotriose and starch utilization in STA1+ *Saccharomyces cerevisiae* strains. *Appl. Microbiol. Biotechnol.* 2019, 103, 7597–7615. [CrossRef] [PubMed]
- 24. Meilgaard, M.C. Flavor chemistry of beer: Part II: Flavour and threshold of 239 aroma volatiles. *Tech. Q Master Brew. Assoc. Am.* **1975**, *12*, 151–168.
- 25. Boulton, C.; Quain, D. Brewing Yeast and Fermentation; Blackwell Science: Oxford, UK, 2008; pp. 356–357.
- 26. Magalhães, F.; Vidgren, V.; Ruohonen, L.; Gibson, B. Maltose and maltotriose utilisation by group I strains of the hybrid lager yeast *Saccharomyces pastorianus*. *FEMS Yeast Res.* **2016**, *16*, 380–381. [CrossRef]
- 27. Bellut, K.; Michel, M.; Hutzler, M.; Zarnkow, M.; Jacob, F.; De Schutter, D.P.; Daenen, L.; Lynch, K.M.; Zannini, E.; Arendt, E.K. Investigation into the potential of *Lachancea fermentati* strain KBI 12.1 for low alcohol beer brewing. *J. Am. Soc. Brew. Chem.* **2019**, *77*, 157–169. [CrossRef]
- 28. Domizio, P.; House, J.F.; Joseph, C.M.L.; Bisson, L.F.; Bamforth, C.W. *Lachancea thermotolerans* as an alternative yeast for the production of beer. *J. Inst. Brew.* **2016**, 122, 599–604. [CrossRef]
- Gallone, B.; Steensels, J.; Prahl, T.; Soriaga, L.; Saels, V.; Herrera-Malaver, B.; Merlevede, A.; Roncoroni, M.; Voordeckers, K.; Miraglia, L.; et al. Domestication and divergence of *Saccharomyces cerevisiae* beer yeasts. *Cell* 2016, 166, 1397–1410. [CrossRef]
- 30. Vidgren, V. Maltose and Maltotriose Transport into Ale and Lager Brewer's Yeast Strains. Ph.D. Thesis, University of Helsinki, Helsinki, Finland, 2010.
- 31. Baker, E.P.; Hittinger, C.T. Evolution of a novel chimeric maltotriose transporter in *Saccharomyces eubayanus* from parent proteins unable to perform this function. *PLoS Genet.* **2019**, *15*, e1007786. [CrossRef] [PubMed]
- 32. Brouwers, N.; De Vries, A.R.G.; Broek, M.V.D.; Weening, S.M.; Schuurman, T.D.E.; Kuijpers, N.G.A.; Pronk, J.; Daran, J.-M. In vivo recombination of *Saccharomyces eubayanus* maltose-transporter genes yields a chimeric transporter that enables maltotriose fermentation. *PLoS Genet.* **2019**, *15*, e1007853. [CrossRef] [PubMed]
- Goddard, M.; Greig, D. Saccharomyces cerevisiae: A nomadic yeast with no niche? FEMS Yeast Res. 2015, 15, 15. [CrossRef] [PubMed]
- Gibson, B.; Dahabieh, M.; Krogerus, K.; Jouhten, P.; Magalhães, F.; Pereira, R.; Siewers, V.; Vidgren, V. Adaptive laboratory evolution of ale and lager yeasts for improved brewing efficiency and beer quality. *Annu. Rev. Food Sci. Technol.* 2020, 11, 23–44. [CrossRef]
- 35. Dufour, J.-P.; Malcorps, P.; Silcock, P. Control of ester synthesis during brewery fermentation. In *Brewing Yeast Fermentation Performance*; Wiley: Hoboken, NJ, USA, 2008; pp. 213–233.
- Mardones, W.; Villarroel, C.A.; Krogerus, K.; Tapia, S.M.; Urbina, K.; Oporto, C.I.; O'Donnell, S.; Minebois, R.; Nespolo, R.; Fischer, G.; et al. Molecular profiling of beer wort fermentation diversity across natural *Saccharomyces eubayanus* isolates. *Microb. Biotechnol.* 2020, *13*, 1012–1025. [CrossRef]
- Callejo, M.J.; Navas, J.J.G.; Alba, R.; Escott, C.; Loira, I.; González, M.C.; Morata, A. Wort fermentation and beer conditioning with selected non-*Saccharomyces* yeasts in craft beers. *Eur. Food Res. Technol.* 2019, 245, 1229–1238. [CrossRef]
- 38. Bellut, K.; Michel, M.; Zarnkow, M.; Hutzler, M.; Jacob, F.; De Schutter, D.P.; Daenen, L.; Lynch, K.; Zannini, E.; Arendt, E.K. Application of non-*Saccharomyces* yeasts isolated from kombucha in the production of alcohol-free beer. *Fermentation* **2018**, *4*, 66. [CrossRef]
- 39. Michel, M.; Kopecká, J.; Meier-Dörnberg, T.; Zarnkow, M.; Jacob, F.; Hutzler, M. Screening for new brewing yeasts in the non-*Saccharomyces* sector with *Torulaspora delbrueckii* as model. *Yeast* **2016**, *33*, 129–144. [CrossRef]
- 40. Michel, M. Use of Non-Saccharomyces Yeast for Beer Fermentation as Illustrated by Torulaspora Delbrueckii. Ph.D. Thesis, Technischen Universität München, München, Germany, 28 June 2017; p. 112.
- 41. Gibson, B.R.; Krogerus, K.; Ekberg, J.; Mikkelson, A.; Pentikäinen, S.; Wilpola, A.; Vidgren, V. Non-conventional yeast as a new tool for beer flavour modification. In Proceedings of the EBC Congress, Porto, Portugal, 24–28 May 2015; EBC Congress: Porto, Portugal, 2015.
- 42. Bamforth, C.W. The Horace Brown Medal. Forever in focus: Researches in malting and brewing sciences. *J. Inst. Brew.* **2020**, *126*, 4–13. [CrossRef]

- Saison, D.; De Schutter, D.P.; Uyttenhove, B.; Delvaux, F.; Delvaux, F.R. Contribution of staling compounds to the aged flavour of lager beer by studying their flavour thresholds. *Food Chem.* 2009, 114, 1206–1215. [CrossRef]
- 44. Perpète, P.; Collin, S. *Influence of beer ethanol content on the wort flavour perception. Food Chemistry*; Elsevier: Amsterdam, The Netherlands, 2000; Volume 71, pp. 379–385.
- 45. Bourdichon, F.; Casaregola, S.; Farrokh, C.; Frisvad, J.C.; Gerds, M.L.; Hammes, W.P.; Harnett, J.; Huys, G.; Laulund, S.; Ouwehand, A.C.; et al. Food fermentations: Microorganisms with technological beneficial use. *Int. J. Food Microbiol.* **2012**, *154*, 87–97. [CrossRef] [PubMed]
- 46. Sampaio, J.P.; Gonçalves, P. Natural populations of *Saccharomyces kudriavzevii* in Portugal are associated with oak bark and are sympatric with *S. cerevisiae* and *S. paradoxus. Appl. Environ. Microbiol.* **2008**, 74, 2144–2152. [CrossRef] [PubMed]
- Libkind, D.; Hittinger, C.T.; Valério, E.; Gonçalves, C.; Dover, J.; Johnston, M.; Sampaio, J.P.; Gonçalves, P. Microbe domestication and the identification of the wild genetic stock of lager-brewing yeast. *Proc. Natl. Acad. Sci. USA* 2011, 108, 14539–14544. [CrossRef] [PubMed]
- 48. Canonico, L.; Agarbati, A.; Comitini, F.; Ciani, M. *Torulaspora delbrueckii* in the brewing process: A new approach to enhance bioflavour and to reduce ethanol content. *Food Microbiol.* **2016**, *56*, 45–51. [CrossRef]
- 49. Tataridis, P.; Kanelis, A.; Logotetis, S.; Nerancis, E. Use of non-*Saccharomyces Torulaspora delbrueckii* yeast strains in winemaking and brewing. *Zb. Matice Srp. za Prir. Nauk. Nat. Sci. Matica Srp.* **2013**, 415–426. [CrossRef]



© 2020 by the authors. Licensee MDPI, Basel, Switzerland. This article is an open access article distributed under the terms and conditions of the Creative Commons Attribution (CC BY) license (http://creativecommons.org/licenses/by/4.0/).