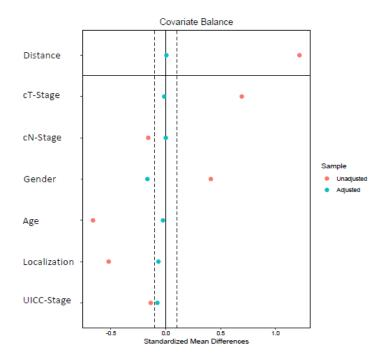




Supplementary Materials

## Significance of Lauren Classification in Patients Undergoing Neoadjuvant/Perioperative Chemotherapy for Locally Advanced Gastric or Gastroesophageal Junction Cancers – Analysis from a Large Single Center Cohort in Germany

Rebekka Schirren, Alexander Novotny, Christian Oesterlin, Julia Slotta-Huspenina, Helmut Friess and Daniel Reim



**Figure S1:** Love plot for propensity-score matching of confounding variables within the respective Lauren type subgroups.

Cancers 2021, 13 2 of 3

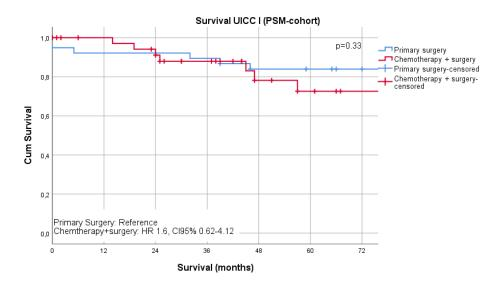


Figure S2. Kaplan Meier curve for OS in UICC stage I of PSM-cohort.

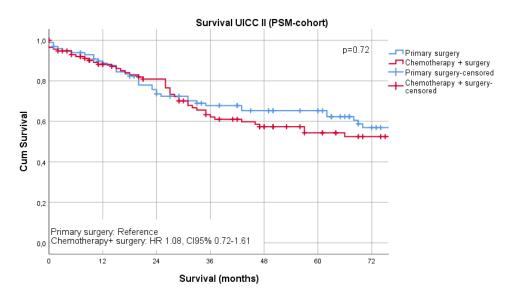


Figure S3. Kaplan Meier curve for OS in UICC stage II of PSM-cohort.

Cancers 2021, 13 3 of 3

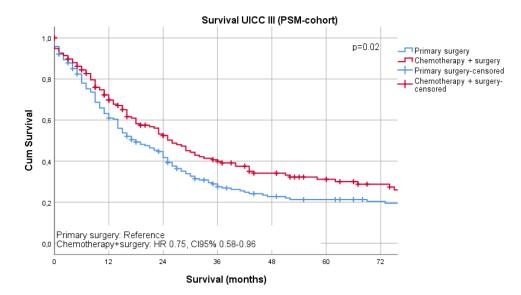
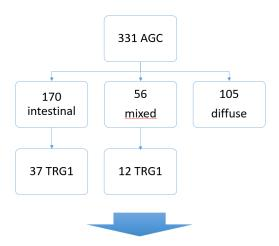


Figure S4. Kaplan Meier curve for OS in UICC stage III of PSM-cohort.



15 % of AGC benefit from neoadjuvant/perioperative CTx

**Figure S5.** From 331 patients only 49 (15%) revealed histopathologic response and thus survival benefit.