



Article

# High Performance and Sustainable Copper-Modified Hydroxyapatite Catalysts for Catalytic Transfer Hydrogenation of Furfural

Balla Putrakumar <sup>1,\*</sup> D, Prem Kumar Seelam <sup>2,\*</sup> D, Ginjupalli Srinivasarao <sup>3</sup>, Karthikeyan Rajan <sup>1</sup>, Rajendiran Rajesh <sup>4</sup>, K. Ramachandra Rao <sup>5</sup> D and Tongxiang Liang <sup>1,\*</sup>

- College of Rare Earths (CoRE), Jiangxi University of Science and Technology, Ganzhou 341000, China; karthikeyan148@yahoo.com
- Environmental and Chemical Engineering Research Unit, Faculty of Technology, University of Oulu, P.O. Box 4300, 90014 Oulu, Finland
- Department of Basic Science and Humanities, Swarnandhra College of Engineering and Technology, Narasapur 534280, India; gsrao260@gmail.com
- Department of Chemistry, Pondicherry University, Puducherry 605014, India; rrajchem7@gmail.com
- Crystal Growth & Nano Research Centre, Department of Physics, Government College (Autonomous), Rajahmundry, Andhra Pradesh 533105, India; drkrcr@gmail.com
- \* Correspondence: bputrakumar@yahoo.com (B.P.); prem.seelam@oulu.fi (P.K.S.); txliang@jxust.edu.cn (T.L.); Tel.: +86-0797-8312733 (B.P. & T.L.); +358-440780045 (P.K.S.)

Received: 30 July 2020; Accepted: 24 August 2020; Published: 11 September 2020



**Abstract:** Designing and developing non-noble metal-based heterogeneous catalysts have a substantial importance in biomass conversion. Meerwein-Ponndorf-Verley (MPV) reaction is a significant pathway for eco-friendly catalytic transfer hydrogenation (CTH) of biomass derived furfural into furfuryl alcohol. In this work, a series of copper-supported hydroxyapatite (HAp) catalysts with different copper loadings (2–20 wt.%) were prepared by a facile impregnation method and tested in the reduction of furfural to furfuryl alcohol using 2-propanol as a hydrogen donor. The structural and chemical properties of the synthesised catalysts were analysed by using various techniques (XRD, N<sub>2</sub> sorption, SEM, TEM, UV-DRS, ICP, FTIR, TPR, TPD-CO<sub>2</sub> and N<sub>2</sub>O titration). The effect of copper loading was found to be significant on the total performance of the catalysts. The results demonstrate that 5CuHAp catalyst possess highly dispersed copper particles and high basicity compared to all other catalysts. Overall, 5CuHAp exhibited highest conversion (96%) and selectivity (100%) at 140 °C at 4 h time on stream. The optimised reaction conditions were also determined to gain the high activity.

Keywords: catalytic hydrogen transfer; furfural; furfuryl alcohol; copper

#### 1. Introduction

Energy and chemical intermediates are primarily derived from conventional sources such as natural gas, oil and coal. This causes, exacerbation of environmental problems and depletion of resources [1]. There is an urgent need to analyse the renewability, economy and inexhaustible substitutes that can produce equal or higher energy yields to replace and avoiding usage of fossil fuels. Biomass-derived products often expose superior qualities related to the environment than their fossil fuel-based counterparts [2,3].

Furfural (FA) is widely used platform molecule which is derived from lignocellulosic biomass via acid hydrolysis [4]. FA is a versatile starting material for many intermediate chemicals, monomers and fuels [5]. Catalytic transformation of biomass-based furfural is one of the efficient valorisation

Catalysts 2020, 10, 1045 2 of 17

processes that can offer in producing useful fuels, polymers and fuel additives such as ethyl levulinate, 2-methyl tetrahydrofuran,  $\delta$ -valerolactone, 2-methyl furan and ethyl furfuryl ether [6,7]. Direct transformation of furfural into furfuryl alcohol, furans and methyl furan via metal-catalysed hydrogenation, decarbonylation and reduction process is a key and important commercial application in producing wider range of derivatives [8].

Furfuryl alcohol (FAOL) has been used in rocket fuels which combust immediately and energetically when contacted with oxidisers [9]. FAOL is used in improving the moisture-dimensional stability, hardness, decay and insect resistance for the wood and furniture materials [10]. In polymer industry, it is most used in the fabrication of thermostat polymers, production of various synthetic fibres, rubbers-resins and liquid resins in ceramic industry. It is also used as a starting material for various industrial products such as lubricants, lysine, plasticisers, dispersing agents, vitamin C and agro-chemicals [11,12].

Catalytic transformation of FA to FAOL can be achieved either via gas or liquid phase reactions, later one is advantageous than the former in terms of energy consumption and product selectivity [13]. In literature, two main synthesis approaches were reported for liquid phase hydrogenation of FA to FAOL. The first approach describes that dihydrogen gas (H<sub>2</sub>) as a H-donor, exhibits superior hydrogenation efficiency over the transition metal catalysts, preferably over noble metals (Au, Pd, Pt, Ru, Rh and Re) [14–18]. However, in the first approach, the use of pure hydrogen gas has several drawbacks including the need of costly infrastructure and the difficulty of transportation, safety and efficient storage. Second approach is simpler in terms of required laboratory equipment. The alcohols or formic acid was used as H-donors instead of pure H<sub>2</sub> and also acts as a solvent media in liquid phase reaction [19,20].

CTH of FA has been widely investigated over various materials such as metal-based catalysts supported on oxides, carbon, zeolites and other promising support materials [21–27]. Most commonly used basic oxides in particular MgO, CaO and mixed oxides have been developed for MPV reaction, which are inexpensive, commercially available and environmentally benign [28]. In one study, Solera et al. demonstrated that basicity is a key factor that plays an important role in MPV reaction than acidity [29]. Many promising support materials were optimised and studied in furfural hydrogenation in combination with Cu. A bifunctional activity was presented by the Cu-supported mixed oxides such as zeolites, MgO-Al<sub>2</sub>O<sub>3</sub>, CaO and CeO<sub>2</sub>-ZrO<sub>2</sub>. Wang et al. reported the effect of support in specific acidity type such as Cu/ZSM-5 and Cu/Al<sub>2</sub>O<sub>3</sub> resulted in the formation of oligomers and over Cu/MgO basic catalyst which had a better mass balance and reaction performance towards FAOL [30]. Recently, Fan et al. suggested that the basic mixed oxide  $\gamma$ -Fe<sub>2</sub>O<sub>3</sub>@HAP catalyst had dual functionality, first hydrogen transfer from 2-propanol, and then H<sub>2</sub> to FA [31]. Wenjie Shen et al. reported that Cu/La<sub>2</sub>O<sub>3</sub> catalyst exhibited high activity in the transfer dehydrogenation of primary alcohols and also stated that the effective conversion is mainly due to the high basicity of the catalyst [32]. Further, the proton abstraction was favoured by La<sub>2</sub>O<sub>3</sub> under anaerobic conditions and the Cu particles are needed for hydrogen transfer to intermediate species.

Both noble (Pt, Ru, Pd) and non-noble (Ni, Co, Cu) based metal catalysts show good performance in catalytic FA hydrogenation [33,34]. Because of their cost and availability, non-noble transition metal catalysts are feasible for the future industrial applications. Among all the catalysts reported in the literature, Cu-based catalysts presented as the promising choice for selective hydrogenation of furfural due to moderately high activity compared to noble metal catalysts and cost effective [21,35,36]. It is known that the Cu-Cr catalyst was used in the industrial production of FA as it has best features [37]. According to environmental point of view Cr is toxic in nature, hence, non-chromium-based Cu catalysts were developed for both gas and liquid-phase hydrogenation. There are several challenges that still exist in developing sustainable and eco-friendly catalysts for the catalytic hydrogenation of FA. Henceforth, a sustainable and efficient catalyst support is needed in combination with robust Cu for selective catalytic hydrogenation of FA. In this context, we introduced hydroxyapatite support for Cu catalyst with simple preparation methods and precise Cu loading. The calcium-hydroxyapatite

Catalysts 2020, 10, 1045 3 of 17

 $(Ca_{10}(PO_4)_6(OH)_2)$ , which is commonly known as hydroxyapatite (HAp), is a naturally occurring inorganic material known for being a basic support catalyst with cationic exchange properties for various applications [38]. Recently, HAp has attracted considerable attention as a catalyst-support material for transition metal-catalysed reactions [39,40].

In the present work, CuHAp catalysts were synthesised by a facile preparation method and tested in catalytic transfer hydrogenation of furfural to furfuryl alcohol using 2-propanol as hydrogen donor and solvent. The physico-chemical and morphological properties of the synthesised catalysts were obtained by various techniques including XRD,  $N_2$  sorption, SEM, TEM, UV-DRS, ICP, FTIR, TPD-CO<sub>2</sub> and  $N_2$ O titration. It was found that basicity and active Cu surface area had a great impact on the catalytic performances. The influences of reaction parameters including catalyst loading, temperature, time and  $N_2$  initial pressure were systematically investigated in detail. Finally, the recyclability of the best-performed catalyst was also studied.

## 2. Results and Discussion

## 2.1. Characterisation

Figure 1 shows the X-ray diffraction patterns of pure HAp and Cu-modified HAp catalysts. Well defined diffraction characteristics were observed for pure HAp support and matched with reference patterns of JCPDS Ref. 09-0432 [41]. After Cu loading on HAp support, the XRD patterns were compared with the pure HAp support. However, the absence of Cu peaks for the samples with 2 and 5 wt.% loading was evident because of the fact that small crystallites and a highly dispersed CuO phase was formed over the HAp support. Above 5 wt.% copper loading, the reflections at the  $2\theta$  values of 35.57° and 38.67° are broader due to the appearance of copper oxide phase and the corresponding planes are (11-1) and (111), respectively [42]. With further increase in copper loading up to 20 wt.%, the peak intensity of CuO was found to increase to a greater extent. This designates that the increase in copper loading leads to the growth of CuO crystallites. Absence of any other Cu phase was evident in different Cu loading on HAp support which can be seen in the XRD pattern.

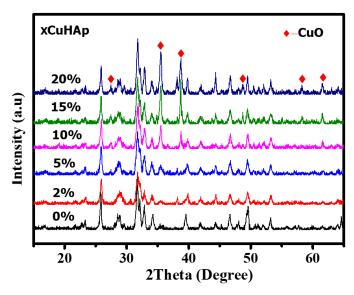


Figure 1. X-ray diffractograms of CuHAp catalysts with different Cu loadings.

The FTIR spectra of pure HAp and the Cu-supported catalysts were analysed in the range of wavelength 400–4000 cm<sup>-1</sup>, as shown in Figure 2. The strong characteristic functional groups on HAp are phosphate and hydroxyl groups. In theory, four kinds of vibrational modes are present for phosphate ions such as  $\nu_1$ ,  $\nu_2$ ,  $\nu_3$  and  $\nu_4$  [41]. All these modes were observed for all catalysts that are intrinsically infrared active in nature. Two intensive peaks at 500–700 cm<sup>-1</sup> and 900–1200 cm<sup>-1</sup>

Catalysts 2020, 10, 1045 4 of 17

ranges were observed. The absorption band  $(v_1)$  at ~962 cm<sup>-1</sup> is related to P-O symmetric stretching. Similarly, the band  $(v_2)$  with weak intensity at ~472 cm<sup>-1</sup> is a characteristic peak of O-P-O bending vibrations. The IR band  $(v_3)$  observed at ~1040 cm<sup>-1</sup> was due to the asymmetric stretching vibrations of P-O phosphate group. The intense band  $(v_4)$  was observed in the region of 500–700 cm<sup>-1</sup> is due to P-O symmetric and asymmetric bending modes of P=O bond. The low site symmetry bonding of the molecule causes splitting of vibration band  $(v_4)$ . The OH stretching vibration of water molecules was evident and the corresponding broad peak was appeared at 3440 cm<sup>-1</sup> wavelengths. The sharp and low intense band at 3570 cm<sup>-1</sup> related to the O-H vibration modes hosted by the hydroxyapatite lattice.

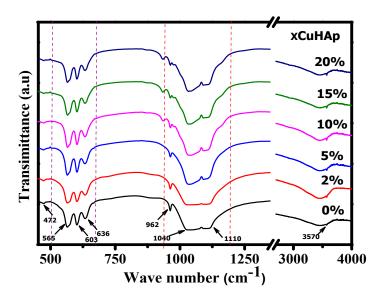


Figure 2. FTIR spectra of CuHAp catalysts with different Cu loadings.

The textural properties of CuHAp catalysts were investigated by nitrogen physisorption measurements and results are reported in Table 1. In case of pure HAp sample, the measured specific surface area found to be  $76~\text{m}^2\cdot\text{g}^{-1}$  which is the highest BET value compared to rest of the catalysts. From Table 1, it is clearly shown that after Cu incorporation, the surface areas of all Cu-modified are lower than the pure HAp support. The surface area is decreased with Cu loading mainly due to the existence of Cu in bulk and covered on the surface of the HAp matrix.

<b>Table 1.</b> Catalytic properties from ICP, BET, N <sub>2</sub> O titration and H <sub>2</sub> -TPR results of CuHAp catalysts with
different Cu loadings were summarised.

Catalyst	Cu (wt.%) <sup>a</sup>	BET Surface Area (m²/gm) <sup>b</sup>			H <sub>2</sub> Uptake (μmol/g) <sup>d</sup>
HAp	-	76	-	-	-
2CuHAp	1.81	62	204	3.3	51
5CuHAp	4.57	52	210	3.20	127
10CuHAp	8.9	46	143	4.70	152
15CuHAp	14.1	43	92	7.30	160
20CuHAp	18.7	37	62	10.8	174

 $<sup>^{</sup>a}$  Results from ICP-OES,  $^{b}$  results from BET measurements;  $^{c}$  results from  $N_{2}O$  titration;  $^{d}$  results from  $H_{2}$ -TPR.

The  $N_2O$  titration experiments were performed to find out the average particle size and active Cu surface area of CuHAp catalysts and the results are tabulated in Table 1. Increase in copper surface area was evident with Cu loading from 2 to 5 wt.% and the average particle size was found to be smaller up to 5 wt.% Cu loading. Hence, at low Cu loadings i.e., up to 5 wt.% a uniform dispersion of copper sites over HAp surface was formed. In case of higher Cu loading (above 5 wt.%) metal surface area is found to decrease, while the average particle size is increased due to Cu aggregation. These findings

Catalysts 2020, 10, 1045 5 of 17

conclude that copper oxide is highly dispersed at lower loadings on HAp support i.e., for the 2 and 5 wt.% Cu catalysts. These results are well matched with XRD patterns.

The UV-visible spectroscopic analysis was carried out for various CuHAp catalysts and the results are shown in Figure 3. The characteristic charge transfer bands depict an idea of environment in the proximity of  $Cu^{2+}$  ions [43]. The spectra exhibited a maximum peak at 255 nm, which is related to charge transfer transition between ligand to metal, i.e.,  $Cu^{2+}$  ion and oxygen in a mononuclear species located at the surface. The blue shift was observed from 255 nm to 330 nm with copper loadings (2–20 wt.%) over the HAp surface and this resulted in the aggregation of isolated copper particles and crystal growth of the linear sized copper oxide species. Thus, the axial  $Cu^{2+}$ – $O^{2-}$  bonds grow weaker while the in-plane  $Cu^{2+}$ – $O^{2-}$  bonds form stronger [44]. In addition to the charge transfer, a shoulder peak at 370 nm was found for 2 and 5 wt.% copper loadings, which indicates that the formation of a highly dispersed and homogeneous Cu clusters was observed. According to the literature, at higher copper loadings a band at 350–450 nm was exhibited in the UV-DRS spectra, which was attribute to three-dimensional  $Cu^+$  clusters in the CuO matrix [45]. At 650–750 nm, a low intense peak corresponds to the d-d transitions of  $Cu^{2+}$  ions, which was situated in the octahedral geometry surrounded by OH symmetry.

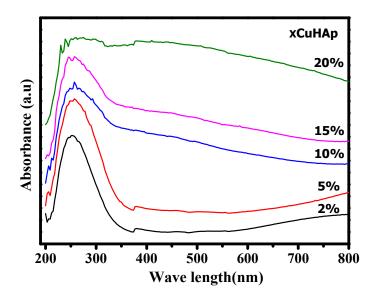


Figure 3. UVDRS spectra of CuHAp catalysts with different Cu loadings.

The TPR experiments were carried out to evaluate the reducibility of copper species in CuHAp catalysts and the profiles are shown in Figure 4. A significant change in the reduction peaks were noticed with different copper loadings along with bulk and surface copper oxides reduction occurred at different temperatures. At relatively low Cu content i.e., below 10 wt.%, low temperature region was found to have two overlapping reduction peaks [46]. Highly dispersed CuO particles were presented in the 2CuHAp and 5CuHAp samples, which are reduced easily at low temperature region [47]. Furthermore, at higher copper loadings, i.e., ≥10 wt.%, more than three peaks were observed related to higher temperature reduction of bulk copper species (above 300 °C). In the case of 10CuHAp catalyst, the reduction profile resulted in four peaks, in which three peaks are between 180 to 400 °C and a small peak found at 450-600 °C. With the increase in Cu loading from 10 wt.% to 20 wt.%, a peak was observed towards higher temperature region at 270 °C. Moreover, combination of small peak at 300–320 °C was also appeared. The peak broadening and the shifting of the T<sub>max</sub> towards the high temperature region was observed for the higher Cu loadings, which could be due to the increased crystallinity of CuO. Herein, the shoulder peak represents the two-step reduction process of bulk CuO species. From literature, the reduction process of bulk CuO to metallic Cu take place via Cu<sup>2+</sup> to Cu<sup>1+</sup> and Cu<sup>1+</sup> to Cu<sup>0</sup>. The peak position between 350 and 400 °C was corresponding to the reduction of Catalysts 2020, 10, 1045 6 of 17

 $\text{Cu}^{2+}$  ions (CuO) in  $\text{Cu}_2(\text{OH})(\text{PO}_4)$  matrix, which is a new solid phase-libethenite [41]. The fourth peak could be the result of surface carbonates reduction between 450 and 600 °C.

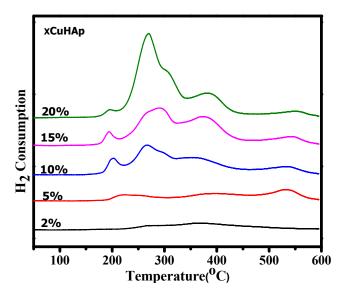


Figure 4. TPR profiles of CuHAp catalysts with various Cu loadings.

The basicity type and strength of various Cu-supported HAp samples were measured by CO<sub>2</sub>—TPD and the CO<sub>2</sub> desorbed profiles are displayed in Figure 5. In general, the basicity of metal oxide is of three types (weak, medium and strong) [44]. In Figure 5, the TPD profiles had three desorption peaks for all the studied catalysts in the region of 50–200 °C, 200–500 °C and 500–650 °C, which are assigned as weak, medium and strong basic sites, respectively. The surface -OH groups are associated with the weak basic sites, the medium basic sites are related to metal-oxygen pairs and the low-coordination oxygen anions are ascribed to the strong basic sites [48]. 2CuHAp and 5CuHAp samples show similar trend but the intensities differ; later one exhibited more intense peaks than the former one. With the increase in Cu loading from 5 wt.% to 20 wt.%, the intensities of the three peaks are gradually decreased due to the surface coverage of bulk CuO phase. Interestingly, the appearance of new peak for 10CuHAp, 15CuHAp and 20CuHAp samples in the region of 500–650 °C might be due to desorption of CO<sub>2</sub> from CuCO<sub>3</sub> [49]. Moreover, the T<sub>max</sub> of new peak is shifted to lower temperature region. Finally, TPD-CO<sub>2</sub> results revealed that the 5CuHAp sample possess maximum number of surface basic sites compared to all investigated samples.

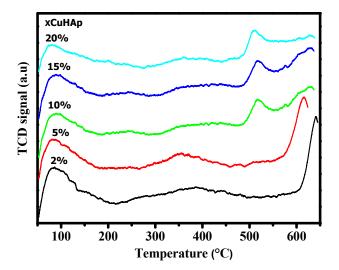
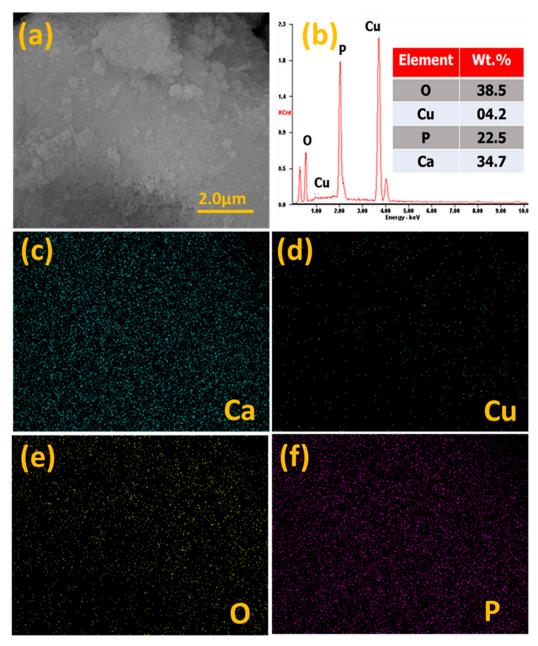


Figure 5. CO<sub>2</sub>-TPD profiles of CuHAp catalysts with different Cu loadings.

Catalysts 2020, 10, 1045 7 of 17

The morphology of the pure HAp- and Cu-modified HAp catalytic materials were analysed using scanning electron microscopy (SEM-EDS) and transmission electron microscopy (TEM). SEM image and corresponding EDX-mapping of 5CuHAp (Figure 6) show the distribution of Ca, Cu, O and P atoms are presented in the Cu-modified HAp support. The EDX analysis attached to electron microscope revealed that the Cu content of 5CuHAP sample is 4.2 wt.%, which was almost similar to the value determined by ICP and Ca/P ratio was found to be 1.54. The TEM image of HAp (Figure 7) indicated that the mixed oxide phase and hybrid structure with nanorods were seen and have lateral sizes ranging from 50 nm to 200 nm.



**Figure 6.** (a) SEM image, (b) EDS results and (c–f) are corresponding EDS elemental mapping images of 5CuHAp catalyst.

Catalysts 2020, 10, 1045 8 of 17




Figure 7. TEM images of (a) HAp, (b) 5 CuHAp (c) 20 CuHAp and (d) Spent 5Cu/HAp catalysts.

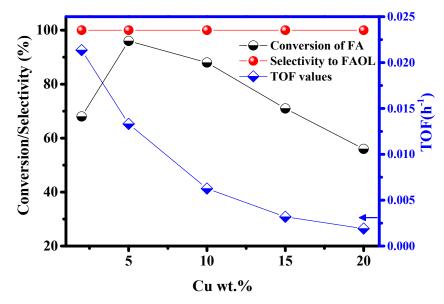
# 2.2. Catalytic Activity

The liquid phase conversion of FA to FAOL was carried out by using 2-propanol as the H-donor for the prepared catalysts. The solubility of 2-propanol with FA was found to be better for the liquid phase catalytic transformation of FA. He et al. reported that highest FA conversion and FAOL selectivity was achieved by using 2-propanol as the H donor when compared to other solvents such as ethanol, 1-butanol, 2-butanol, tert-butanol and n-propanol [22].

## 2.2.1. Effect of Cu Loading on CTH of FA

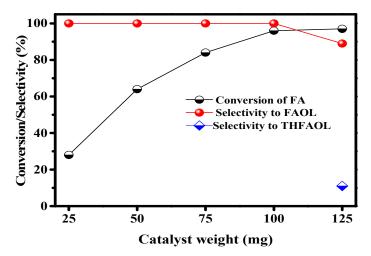
The effect of copper loading on the catalytic transfer hydrogenation of FA to FAOL was investigated and the results are presented in Figure 8. Initially, pure HAp support was tested in the FA hydrogenation at 140 °C and exhibited relatively low FA conversion of 6% and moderately FAOL selectivity of 61% was attained. Copper modified HAp catalysts were tested and found to be complete selective to FAOL and exhibited different conversion values based on the copper loading (2–20 wt.%). Thus, enhanced activity in FA conversion and FAOL selectivity was achieved because of the introduction of copper. However, the FA conversion varies between 56 and 96% with the Cu loadings which had significant role in the final activity of the catalysts. Highest conversion of FA was obtained over 5CuHAp catalyst and thereafter, the conversion declined with copper loading. Fan et al. reported that the basic  $\gamma$ -Fe<sub>2</sub>O<sub>3</sub>@HAP catalyst exhibited 96.2% of FA conversion at 180 °C in 10 h reaction time [31]. Chen et al. reported that Cu/MgO-Al<sub>2</sub>O<sub>3</sub> catalyst shows complete conversion of FA and 89.3% of FAOL selectivity at 210 °C in 1 h reaction time [50]. In this work, we found that 5CuHAp catalyst exhibited highest conversion of FA (96%) and selectivity (100%) to FAOL at 140 °C in 4 h reaction time.

Catalysts 2020, 10, 1045 9 of 17



**Figure 8.** The effect of copper loadings (2–20 wt.%) on the CTH of FA to FAOL and corresponding TOF values are presented. Reaction Conditions: The catalyst amount (100 mg), 2-propanol (5 mL), FA (480 mg), reaction temperature—140  $^{\circ}$ C at 2 MPa N2 pressure and reaction time—4 h.

The catalytic activity results are well correlated with the physico-chemical properties of the catalysts which are obtained by using different characterisation techniques. From XRD results, increasing the loadings above 5 wt.% Cu leads to aggregation of Cu on the surface of HAp. UVDRS analysis also suggests that the successful impregnation of Cu-ion into HAp structure at the same time was found to be increasing the crystallinity at higher loadings. In addition, over 5 wt.% Cu catalyst,  $N_2O$  and TPD- $CO_2$  results demonstrated that 5CuHAp owned maximum number of basic sites and copper active surface area compared to all the investigated catalysts. The plot between turn over frequency (TOF) versus Cu loading describes the relation between catalytic activity and the Cu loading (Figure 9), wherein the TOF is proportional to the rate of FA molecules converted per second per site of copper. TOF is much higher for the 2CuHAp catalyst could be due to existence of isolated copper ions in the sample. The similar observation was also reported by Chary et al. in the case of Cu-Al $_2O_3$  catalysts [51]. TOF values were gradually declined with copper loading and obtained higher TOF values at lower Cu loading.



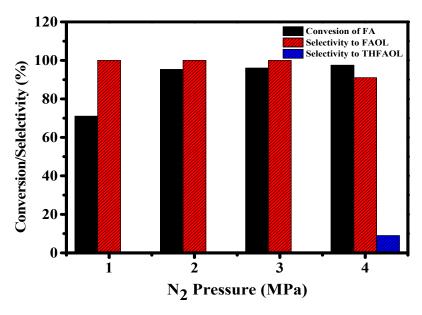
**Figure 9.** The effect of catalyst weight (mg) on the CTH of FA over 5CuHAp catalyst. Reaction conditions: catalyst amount (25–125 mg), 2-propanol (5 mL), FF (480 mg), reaction temperature—140  $\,^{\circ}$ C at 2 MPa N<sub>2</sub> pressure and reaction time—4 h.

## 2.2.2. Effect of Catalyst Weight on CTH of FA

To evaluate the catalyst effectiveness in the hydrogen transfer during FA conversion to FAOL, the amount of catalyst was varied from 25 to 125 mg. FA conversion is increased with the catalyst mass from 25 to 125 mg (Figure 9). The selectivity remained constant until 100 mg and thereafter, slightly declined at 125 mg of catalyst. As the catalyst amount increased from 25 to 100 mg, the FA conversion increased from 28% to 96% while the selectivity towards FAOL was constant at 100%. Henceforth, 100 mg catalyst loading was selected as the optimal weight for the better performance and chosen for the further catalytic activity tests.

## 2.2.3. Effect of N<sub>2</sub> Pressure on CTH of FA

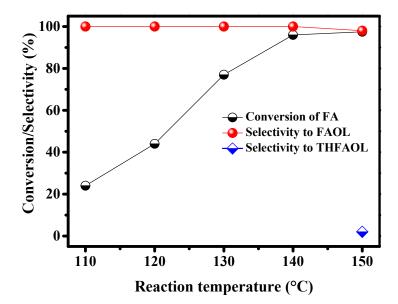
The effect of reaction pressure on the catalytic activity was evaluated for 5CuHAp catalyst. Figure 5 represents the influence of reaction pressure on the catalytic performances. It was found that the reaction pressure had significant influence on FA conversion and selectivity. From Figure 10, conversion and selectivity increased with the reaction pressure up to 2 MPa and the values are almost similar at 3 MPa as well. Above 3 MPa, the selectivity slightly declined caused by the formation tetrahydro furfuryl alcohol (THFAOL). Finally, 2 MPa was found to be the most optimised pressure where the highest performance can be achieved.



**Figure 10.** The effect of  $N_2$  pressure on the CTH of FA over 5CuHAp. Reaction Conditions: The catalyst amount (100 mg), 2-propanol (5 mL), FF (480 mg), reaction temperature—140 °C at (1–4) MPa  $N_2$  pressure and reaction time—4 h.

# 2.2.4. Effect of Reaction Temperature on CTH of FA

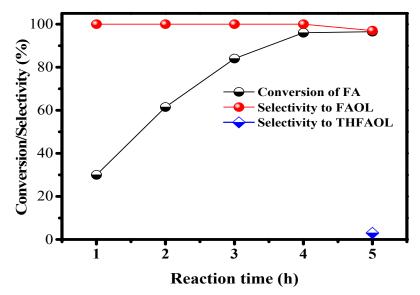
The effect of temperature on CTH of FA to FAOL with 5CuHAp catalyst was investigated with temperature between 110 and 150 °C and at reaction time of 4 h, with 100 mg of catalyst (Figure 11). The reaction temperature was one of the key parameters in the catalytic hydrogen transfer of FA to FAOL. As shown in Figure 11, within 4 h of reaction at 110 °C, the conversion of furfural was only 24%. When the reaction temperature increased from 110 to 150 °C, the FA conversion increased from 24% to 98% but the reaction is highly selective towards FAOL. However, the FAOL selectivity was independent of temperature, at 150 °C the reaction was accompanied with the formation of small amount of THFAOL as confirmed from GC-MS spectra, suggesting the high selectivity performance of 5CuHAp catalyst.



**Figure 11.** The effect of reaction temperature on the CTH of FA over 5CuHAp. Reaction Conditions: The catalyst weight (100 mg), 2-propanol (5 mL), FF (480 mg), reaction temperature—(110–150  $^{\circ}$ C) at 2 MPa N<sub>2</sub> pressure and reaction time—4 h.

### 2.2.5. Effect of Reaction Time on CTH of FA

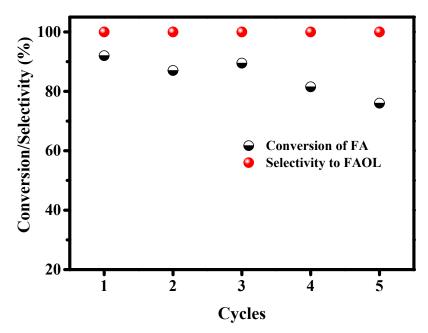
The effect of reaction time over 5CuHAp catalyst was investigated on the FA conversion and product selectivity. As shown in Figure 12, the conversion of FA increased upon increasing the reaction time. More specifically, after 3 h, conversion of 85% was achieved, which increased steadily to 96% after 4 h. The selectivity of FAOL was maximum from starting time to 4 h reaction time. However, at extended time to 5 h there is a slight decline in the selectivity of FAOL and very small amount of THFAOL formed.



**Figure 12.** The effect of reaction time on the CTH of FA over 5CuHAp. Reaction Conditions: The catalyst amount (100 mg), 2-propanol (5 mL), FF (480 mg), reaction temperature—140  $^{\circ}$ C at 2 MPa N<sub>2</sub> pressure and reaction time—(1–5 h).

## 2.2.6. Recyclibity of 5CuHAp

To examine the stability of the catalysts we carried out recyclability experiments for 5CuHAp catalyst under optimised conditions. In each cycle, the catalyst was removed from the reaction mixture by simple centrifugation, and washed with ethanol before drying at 60 °C under vacuum for 6 h. After drying, the catalyst was tested for the reproducibility of the results in similar conditions (Figure 13). The regeneration and reproducibility of the results were repeated in five successive cycles. From Figure 13, a slight drop in the FA conversion from cycle 1 to cycle 5 was noticed, while the selectivity to furfuryl alcohol remained constant. The decline in conversion is mainly due to the catalyst deactivation occurred through surface oxidation of metallic copper during recycling process. This phenomenon was confirmed by carrying out additional test with spent catalyst recycling. After five cycles, spent catalyst was re-calcined and reduced in 5% H<sub>2</sub>/Ar flow and tested for CTH of FA. The tested catalyst achieved 91% conversion of FA and 100% selectivity to FAOL and regeneration of the initial catalyst activity was gained. The morphology of the spent 5CuHAp catalyst is shown in Figure 7 and significant HAp rods accumulation can be noticed. The catalytic performance for the CTH reaction of FA to FAOL over CuHAp is compared in Table 2 with different copper catalysts reported in recent literature.



**Figure 13.** Recyclability test for 5CuHAp catalyst. Reaction Conditions: The catalyst amount (100 mg), 2-propanol (5 mL), FF (480 mg), reaction temperature—140  $^{\circ}$ C at 2 MPa N<sub>2</sub> pressure and reaction time—(4 h).

**Table 2.** Comparison of the catalytic activity of Cu-based catalysts with various copper loadings published in the literature on CTH of FA to FAOL reaction.

Catalyst	H-Donor	T (°C)	P (MPa)	Time (h)	X <sub>FA</sub> (%)	S <sub>FAOL</sub> (%)	Ref.
Cu/AC-SO <sub>3</sub> H	2-PrOH	150	4	5	100	100	[52]
Cu-Al	MeOH	200	1	2.5	100	94	[35]
Cu-Mg-Al	2-PrOH	150	-	6	100	100	[21]
Cu-Mg-Al <sub>2</sub> O <sub>3</sub>	2-PrOH	210	-	1	100	89.3	[50]
CuCs-MCM	HCOOH	170	-	1	100	99.6	[53]
CuHAp	2-PrOH	140	2	4	96	100	This work

2-PrOH = 2-propanol, MeOH = methanol, X—conversion, S—selectivity.

#### 3. Materials and Methods

# 3.1. Synthesis of Catalysts

The double decomposition method was used to synthesise calcium hydroxyapatite. The synthesis procedure is as follows: a mixture of ammonium hydrogen phosphate solution (Sinopharm Chemical Reagent Co., Ltd., Shanghai, China) (0.4 M) with calcium nitrate solution (Sinopharm Chemical Reagent Co., Ltd., China) (0.5 M) was prepared in the presence of ammonia. The mixture of ammonium hydrogen phosphate (Sinopharm Chemical Reagent Co., Ltd., China) (7.92 gm in 100 mL) and ammonia (Kermel Reagents Co., Ltd., Tianjing, China) (70 mL) is added dropwise to the boiling calcium nitrate solution (23.6 gm in 100 mL). The resulting mixture was further heated under reflux for 3 h at 80 °C and filtered in warm condition. The recovered precipitate solids were washed thoroughly with ultrapure hot water to eliminate the traces of nitrates before drying at 110 °C for 24 h. Finally, the dried solids were calcined at 400 °C for 2 h in ambient air atmosphere.

Copper catalysts with varying copper loadings (from 2.0 to 20.0 wt.%) were prepared on HAp supports by wet chemical impregnation method using aqueous copper nitrate solution. The prepared samples were dried at 110 °C in oven for 12 h and before calcining at 500 °C for 5 h in air atmosphere. All the catalysts are named as xCuHAp, where (x) represents the Cu loadings (%).

# 3.2. Activity Tests

CTH of FA was carried out in a stainless-steel autoclave reactor (10 mL) with an inserted glass liner. Reaction temperature was insured with an oil bath on a digital hotplate by a thermocouple. In a typical CTH experiment, the catalyst (100 mg), isopropanol as the solvent (5 mL), reactant FA (480 mg) and decane (50  $\mu$ L, internal standard for GC) were initially introduced into the reactor. Subsequently, the reaction autoclave was purged with H<sub>2</sub> gas. Prior to the activity tests, catalysts were activated ex situ in 5% H<sub>2</sub>/Ar flow (30 mL/min) at 350 °C for 2 h and then transferred to the reactor, under to an initial value of 2 MPa measured at room temperature. Further, the reactor was heated to the desired reaction temperature under a stirring rate of 700 rpm. The reaction products were analysed by a gas chromatograph (GC, Agilent, DB-WAX column) and further liquid by-products were analysed by GC–MS column (Agilent DB-WAX). To study the recyclability of the catalyst, at the end of hydrogenation run, the catalyst was removed from the reaction mixture by centrifugation and washed with ethanol before drying at 60 °C under vacuum for 6 h. The FA conversion is defined as the moles of FA reacted divided by the moles of initial introduced FA; similarly, the selectivity of FAOL is defined as the moles of FAOL produced divided by the moles of initial introduced FA.

# 3.3. Catalytic Characterisation

The synthesised catalysts were characterised to understand the structural and chemical properties such as basicity, surface area and morphology by using temperature programmed desorption (TPD),  $N_2$  sorption, scanning electron microscopy (SEM), X-ray diffraction (XRD) and FTIR techniques. XRD was performed using an Ultima IV diffractometer (Rigaku Corporation, Japan) with a Ni-filtered Cu K $\alpha$  radiation ( $\lambda$  = 1.5406 Å) operated at 40 kV and 30 mA. The FT-IR spectra were recorded at room temperature on a spectrometer (Bruker TENSOR 27) in the range of 400–3500 cm $^{-1}$ . The specific surface areas were measured by  $N_2$  sorption at -196 °C temperature in Autosorb-1C instrument (Quanta chrome instruments, USA). The morphological features of the samples were obtained by SEM (Model: EVO 18, Carl Zeiss) instrument. TEM images were captured on Hitachi HT7700 operated at 100 kV. The copper content was determined by elemental analysis by using ICP-OES (M/s Thermo Scientific, iCAP6500 DU). Temperature-programmed reduction (TPR) studies were carried out on AutoChem 2910 (Micromeritics, Norcross, GA, USA) instrument. In TPR experiment, 100 mg of oven-dried catalyst sample was taken in a U-shaped quartz sample tube. The catalyst was mounted on top of a quartz wool plug. Before the TPR experiments, the catalyst sample was pretreated at 200 °C

for 2 h under He flow. After pretreatment the sample was cooled to ambient temperature and TPR analysis was carried out in a flow of 5%  $\rm H_2$ -Ar from ambient temperature to 600 °C at a ramping rate of 10 °C/min. The surface basicity of catalyst samples was determined by using TPD (M/s Micromeritics, AutoChem 2910 instrument USA) and CO<sub>2</sub> as a probe molecule in basicity experiments. In a typical experiment, ~50 mg of sample was loaded in a U-shaped quartz tube and pre-treated at 300 °C for 1 h in the flow of pure He. Thereafter, pre-treated sample was saturated with CO<sub>2</sub> at 30 °C for 30 min. The physiosorbed CO<sub>2</sub> was removed by treating the sample at 100 °C for 30 min in He flow. Finally, the amount of desorbed CO<sub>2</sub> was estimated using TCD detector by heating the sample from 50–700 °C at a ramping rate of 10 °C/min. N<sub>2</sub>O decomposition experiments were also conducted on micrometric instruments (Auto Chem. 2910). Prior to analysis, the sample was reduced with H<sub>2</sub> gas at 350 °C for 2 h followed by He purges for 30 min and then cooled to 80 °C. Thereafter, sample was exposed to 2% N<sub>2</sub>O-He for 30 min to oxidise Cu to Cu<sub>2</sub>O. Reduction of surface copper oxide species was performed by the similar procedure as TPR. Moreover, Cu surface area, dispersion and crystal size were evaluated from the total amount of H<sub>2</sub> consumed during the TPR analysis and by N<sub>2</sub>O decomposition method.

#### 4. Conclusions

In this work, we designed and developed inexpensive and environmentally benign Cu-modified hydroxyapatite (HAp) catalyst for CTH of furfural to furfural alcohol using iso-propanol as an internal H<sub>2</sub> source. The Cu loading was found to have profound effect on the reaction performance. The X-ray diffraction patterns confirmed larger crystallites were formed with increasing copper loadings. Copper with 5 wt.% over HAp was the most optimal loading to exhibit desired catalytic properties. Systematic characterisation results revealed that over 5CuHAp catalyst, highly dispersed copper particles and high surface basicity was obtained. Complete selectivity and 96% conversion with high TOF values were achieved over the 5CuHAp catalyst. Moreover, optimised reaction conditions such as temperature, pressure and catalyst weight were determined. The stability of the catalysts was also studied with regeneration and reusability tests and scope to develop further to gain high catalyst durability for the commercial application. Henceforth, 5CuHAp catalyst is promising and shows better performance compared to other Cu-based catalysts published in the literature at relatively lower temperature.

**Author Contributions:** B.P. (conceptualisation) (writing—original draft) (software), P.K.S. (writing introduction, data analysis and curation) (methodology), G.S. (investigation), K.R. (software) R.R. (validation), K.R.R. (writing—review and editing), T.L. (supervision). All authors have read and agreed to the published version of the manuscript.

Funding: This research was funded by National Natural Science Foundation of China (Project No.51871114).

**Acknowledgments:** We gratefully acknowledge the financial support from National Natural Science Foundation of China.

Conflicts of Interest: The authors declare no conflict of interest.

#### References

- 1. Beims, R.F.; Hu, Y.; Shui, H.; Xu, C.C. Hydrothermal liquefaction of biomass to fuels and value-added chemicals: Products applications and challenges to develop large-scale operations. *Biomass Bioenerg.* **2020**, 135, 105510. [CrossRef]
- Kucherov, F.A.; Romashov, L.V.; Galkin, K.I.; Ananikov, V.P. Chemical Transformations of Biomass-Derived C6-Furanic Platform Chemicals for Sustainable Energy Research, Materials Science, and Synthetic Building Blocks. ACS Sustain. Chem. Eng. 2018, 6, 8064–8092. [CrossRef]
- 3. Wang, M.; Dewil, R.; Maniatis, K.; Wheeldon, J.; Tan, T.; Baeyens, J.; Fang, Y. Biomass-derived aviation fuels: Challenges and perspective. *Prog. Energy Combust. Sci.* **2019**, *74*, 31–49. [CrossRef]
- Audemar, M.; Wang, Y.; Zhao, D.; Royer, S.; Jérôme, F.; Len, C.; De Oliveira Vigier, K. Synthesis of Furfuryl Alcohol from Furfural: A Comparison between Batch and Continuous Flow Reactors. *Energies* 2020, 13, 1002. [CrossRef]

5. Xu, C.; Paone, E.; Rodríguez-Padrón, D.; Luque, R.; Mauriello, F. Recent catalytic routes for the preparation and the upgrading of biomass derived furfural and 5-hydroxymethylfurfura. *Chem. Soc. Rev.* **2020**, 49, 4273–4306. [CrossRef] [PubMed]

- 6. Wang, Y.; Zhao, D.; Rodríguez-Padrón, D.; Len, C. Recent Advances in Catalytic Hydrogenation of Furfural. *Catalysts* **2019**, *9*, 796. [CrossRef]
- 7. Zhang, Z.; Tong, X.; Zhang, H.; Li, Y. Versatile catalysis of iron: Tunable and selective transformation of biomass-derived furfural in aliphatic alcohol. *Green Chem.* **2018**, *20*, 3092–3100. [CrossRef]
- 8. Svetlana, A.S.; Andrey, A.S.; Alexander, V.F.; Olga, A.B.; Andrey, A.S.; Maksim, Y.L.; Vadim, A.Y. Highly Active Cu FeAl-containing Catalysts for Selective Hydrogenation of Furfural to Furfuryl Alcohol. *Catalysts* **2019**, *9*, 816.
- 9. Mariscal, R.; Maireles-Torres, P.; Ojeda, M.; Sádaba, I.; Granados, M.L. Furfural: A renewable and versatile platform molecule for the synthesis of chemicals and fuels. *Energy Environ. Sci.* **2016**, *9*, 1144–1189. [CrossRef]
- 10. Srivastava, S.; Jadeja, G.; Parikh, J.K. Copper-cobalt catalyzed liquid phase hydrogenation of furfural to 2-methylfuran: An optimization, kinetics and reaction mechanism study. *Chem. Eng. Res. Des.* **2018**, 132, 313–324. [CrossRef]
- 11. Gallezot, P. Conversion of biomass to selected chemical products. *Chem. Soc. Rev.* **2012**, *41*, 1538–1558. [CrossRef] [PubMed]
- 12. Rasina, D.; Lombi, A.; Santoro, S.; Ferlin, F.; Vaccaro, L. Searching for novel reusable biomass-derived solvents: Furfuryl alcohol/water azeotrope as a medium for waste-minimised copper-catalysed azide–alkyne cycloaddition. *Green Chem.* **2016**, *18*, 6380–6386. [CrossRef]
- 13. Yan, K.; Wu, G.; LaFleur, T.; Jarvis, C. Production, properties and catalytic hydrogenation of furfural to fuel additives and value-added chemicals. *Renew. Sustain. Energy Rev.* **2014**, *38*, 663–676. [CrossRef]
- Romano, P.N.; De Almeida, J.M.A.R.; Carvalho, Y.; Priecel, P.; Sousa-Aguiar, E.F.; Lopez-Sanchez, J.A. Microwave-Assisted Selective Hydrogenation of Furfural to Furfuryl Alcohol Employing a Green and Noble Metal-Free Copper Catalyst. ChemSusChem 2016, 9, 3387–3392. [CrossRef]
- Rodiansono, R.; Astuti, M.D.; Mujiyanti, D.R.; Santoso, U.T.; Shimazu, S. Novel preparation method of bimetallic Ni-In alloy catalysts supported on amorphous alumina for the highly selective hydrogenation of furfural. *Mol. Catal.* 2018, 445, 52–60. [CrossRef]
- Mironenko, R.M.; Belskaya, O.B.; Gulyaeva, T.I.; Nizovskii, A.I.; Kalinkin, A.V.; Bukhtiyarov, V.; Lavrenov, A.V.; Likholobov, V. Effect of the nature of carbon support on the formation of active sites in Pd/C and Ru/C catalysts for hydrogenation of furfural. *Catal. Today* 2015, 249, 145–152. [CrossRef]
- 17. Liu, L.; Lou, H.; Chen, M. Selective hydrogenation of furfural over Pt based and Pd based bimetallic catalysts supported on modified multiwalled carbon nanotubes (MWNT). *Appl. Catal. A Gen.* **2018**, *550*, 1–10. [CrossRef]
- 18. Aldosari, O.F.; Iqbal, S.; Miedziak, P.J.; Brett, G.L.; Jones, D.R.; Liu, X.; Edwards, J.K.; Morgan, D.J.; Knight, D.K.; Hutchings, G.J. Pd–Ru/TiO<sub>2</sub> catalyst—An active and selective catalyst for furfural hydrogenation. *Catal. Sci. Technol.* **2016**, *6*, 234–242. [CrossRef]
- 19. Chiara, P.; Laura, C.; Aguado-Molina, R.; Martin-Treceno, S.; Mark, A.K.; Cardenas-Lizana, F. Continuous furfuryl alcohol production via coupled dehydrogenation-hydrogenation over supported Cu and Au catalysts: A consideration of hydrogen generation and transfer. *Mol. Catal.* **2020**, 492, 110912. [CrossRef]
- 20. Du, J.; Zhang, J.; Sun, Y.; Jia, W.; Si, Z.; Gao, H.; Tang, X.; Zeng, X.; Lei, T.; Liu, S.; et al. Catalytic transfer hydrogenation of biomass-derived furfural to furfuryl alcohol over in-situ prepared nano Cu-Pd/C catalyst using formic acid as hydrogen source. *J. Catal.* **2018**, *368*, 69–78. [CrossRef]
- 21. Villaverde, M.M.; Garetto, T.F.; Marchi, A.J. Liquid-phase transfer hydrogenation of furfural to furfuryl alcohol on Cu–Mg–Al catalysts. *Catal. Commun.* **2015**, *58*, 6–10. [CrossRef]
- 22. He, J.; Yang, S.; Riisager, A. Magnetic nickel ferrite nanoparticles as highly durable catalysts for catalytic transfer hydrogenation of bio-based aldehydes. *Catal. Sci. Technol.* **2018**, *8*, 790–797. [CrossRef]
- 23. Gong, W.; Chen, C.; Fan, R.; Zhang, H.; Wang, G.; Zhao, H. Transfer-hydrogenation of furfural and levulinic acid over supported copper catalyst. *Fuel* **2018**, 231, 165–171. [CrossRef]
- 24. Guangzhi, X.; Chen, L.; Aiyun, H.; Shan, W.; Haijun, W. A novel synthesis of zirconium tannate with high stability: New insight into the structure of the catalyst for hydrogenation. *Appl. Catal. A Gen.* **2020**, 602, 117666. [CrossRef]

25. Jing, G.; Zhang, J.; Yazhuo, W.; Denian, L.; Hongyu, H.; Haoran, Y.; Yong, C. Efficient transfer hydrogenation of biomass derived furfural and levulinic acid via magnetic zirconium nanoparticles: Experimental and kinetic study. *Ind. Crop. Prod.* **2020**, *145*, 112133. [CrossRef]

- 26. Nagaiah, P.; Gidyonu, P.; Ashokraju, M.; Venkata, R.M.; Prathap, C.; David, R.B.; Seetha, R.R.K. Magnesium Aluminate Supported Cu Catalyst for Selective Transfer Hydrogenation of Biomass Derived Furfural to Furfuryl Alcohol with Formic Acid as Hydrogen Donor. *Chemistry* **2019**, *4*, 145–151. [CrossRef]
- 27. Ping, X.; Xu, X.; Shan, W.; Junjiang, Z.; Yujun, Z. One-pot synthesis of LaFeO<sub>3</sub>@C composites for catalytic transfer hydrogenation reactions: Effects of carbon precursors. *Appl. Catal. A Gen.* **2020**, *603*, 117742. [CrossRef]
- 28. Okamoto, Y.; Imanaka, T.; Teranishi, S. Hydrogen Transfer Reaction between Alcohols and Acetone over metal oxides. *Bul. Chem. Soc. Jpn.* **1972**, *45*, 938–939. [CrossRef]
- Maderuelo-Solera, R.; López-Asensio, R.; Cecilia, J.A.; Jiménez-Gómez, C.; García-Sancho, C.; Moreno-Tost, R.; Maireles-Torres, P. Catalytic transfer hydrogenation of furfural to furfuryl alcohol over calcined MgFe hydrotalcites. *Appl. Clay Sci.* 2019, 183, 105351. [CrossRef]
- 30. Wang, Y.; Zhu, W.; Sang, S.; Gao, L.; Xiao, G. Supported Cu catalysts for the hydrogenation of furfural in aqueous phase: Effect of support. *Asia Pac. J. Chem. Eng.* **2017**, 12, 422–431. [CrossRef]
- 31. Fan, W.; Zehui, Z. Catalytic Transfer Hydrogenation of Furfural into Furfuryl Alcohol over Magnetic γ-Fe<sub>2</sub>O<sub>3</sub>@HAP Catalyst. *ACS Sustain. Chem. Eng.* **2017**, *5*, 942–947.
- 32. Shi, R.; Wang, F.; Li, Y.; Huang, X.; Shen, W. A highly efficient Cu/La<sub>2</sub>O<sub>3</sub> catalyst for transfer dehydrogenation of primary aliphatic alcohols. *Green Chem.* **2010**, *12*, 108–113. [CrossRef]
- 33. Hu, Q.; Fan, G.; Yang, L.; Cao, X.; Zhang, P.; Wang, B.; Li, F. A gas-phase coupling process for simultaneous production of  $\gamma$ -butyrolactone and furfuryl alcohol without external hydrogen over bifunctional base-metal heterogeneous catalysts. *Green Chem.* **2016**, *18*, 2317–2322. [CrossRef]
- 34. Panagiotopoulou, P.; Vlachos, D. Liquid phase catalytic transfer hydrogenation of furfural over a Ru/C catalyst. *Appl. Catal. A Gen.* **2014**, 480, 17–24. [CrossRef]
- 35. Zhang, J.; Chen, J. Selective Transfer Hydrogenation of Biomass-Based Furfural and 5-Hydroxymethylfurfural over Hydrotalcite-Derived Copper Catalysts Using Methanol as a Hydrogen Donor. *ACS Sustain. Chem. Eng.* **2017**, *5*, 5982–5993. [CrossRef]
- 36. Yang, X.; Meng, Q.; Ding, G.; Wang, Y.; Chen, H.; Zhu, Y.L.; Li, Y.W. Construction of novel Cu/ZnO-Al<sub>2</sub>O<sub>3</sub> composites for furfural hydrogenation: The role of Al components. *Appl. Catal. A Gen.* **2018**, *561*, 78–86. [CrossRef]
- 37. Yan, K.; Chen, A.C. Efficient hydrogenation of biomass-derived furfural and levulinic acid on the facilely synthesized noble-metal-free Cu–Cr catalyst. *Energy* **2013**, *58*, 357–363. [CrossRef]
- 38. Elliot, J.C. *Structure and Chemistry of the Apatites and Other Calcium Orthophosphates*; Elsevier: Amsterdam, The Netherlands, 1994.
- 39. Zachary, D.Y.; Robert, J.D. Hydrogen transfer reactions relevant to Guerbet coupling of alcohols over hydroxyapatite and magnesium oxide catalysts. *Catal. Sci. Technol.* **2018**, *8*, 1722–1729.
- 40. Rodrigues, E.G.; Keller, T.C.; Mitchell, S.; Pérez-Ramírez, J. Hydroxyapatite, an exceptional catalyst for the gas-phase deoxygenation of bio-oil by aldol condensation. *Green Chem.* **2014**, *16*, 4870–4874. [CrossRef]
- 41. Hassib, T.; Samir, D.; Carolina, P.; Gérard, D. Copper loaded hydroxyapatite catalyst for selective catalytic reduction of nitric oxide with ammonia. *Appl. Catal. B Environ.* **2011**, 107, 158–163.
- 42. Putrakumar, B.; Nagaraju, N.; Kumar, V.P.; Chary, K.V. Hydrogenation of levulinic acid to  $\gamma$ -valerolactone over copper catalysts supported on  $\gamma$ -Al<sub>2</sub>O<sub>3</sub>. *Catal. Today* **2015**, 250, 209–217. [CrossRef]
- 43. Putrakumar, B.; Vijayanand, P.; Pavan, K.V.; Chary, K.V.R. Hydrogenation of biomass-derived levulinic acid to γ-valerolactone over copper catalysts supported on ZrO<sub>2</sub>. *J. Chem. Technol. Biotechnol.* **2015**, 91, 769–776. [CrossRef]
- 44. Praliaud, H.; Mikhailenko, S.; Chajar, Z.; Primet, M. Surface and bulk properties of Cu–ZSM-5 and Cu/Al<sub>2</sub>O<sub>3</sub> solids during redox treatments. Correlation with the selective reduction of nitric oxide by hydrocarbons. *Appl. Catal. B Environ.* **1998**, *16*, 359–374. [CrossRef]
- 45. Dow, W.P.; Wang, Y.P.; Huang, T.J. Yitria-stabilized zirconia supported copper oxide catalyst: I. Effect of oxygen vacancy of support on copper oxide reduction. *J. Catal.* **1996**, *160*, 155–170. [CrossRef]
- 46. Kim, K.-H.; Ihm, S.-K. Characteristics of titania supported copper oxide catalysts for wet air oxidation of phenol. *J. Hazard. Mater.* **2007**, *146*, 610–616. [CrossRef]

47. Aziz, M.; Jalil, A.; Wongsakulphasatch, S.; Vo, D.-V.N. Understanding the role of surface basic sites of catalysts in CO<sub>2</sub> activation in dry reforming of methane: A short review. *Catal. Sci. Technol.* **2020**, *10*, 35–45. [CrossRef]

- 48. Gao, P.; Li, F.; Zhan, H.; Zhao, N.; Xiao, F.; Wei, W.; Zhong, L.; Wang, H.; Sun, Y. Influence of Zr on the performance of Cu/Zn/Al/Zr catalysts via hydrotalcite-like precursors for CO<sub>2</sub> hydrogenation to methanol. *J. Catal.* 2013, 298, 51–60. [CrossRef]
- 49. Isahak, W.N.R.W.; Zatil, A.C.R.; Mohamad, W.I.; Khomah, I.; Rahimi, M.Y.; Mohamed, W.M.H.; Mohd, A.Y. Adsorption–desorption of CO<sub>2</sub> on different type of copper oxides surfaces: Physical and chemical attractions studies. *J. CO2 Util.* **2013**, 2, 8–15. [CrossRef]
- 50. Chen, H.; Ruan, H.; Lu, X.; Fu, J.; Langrish, T.; Lu, X. Efficient catalytic transfer hydrogenation of furfural to furfuryl alcohol in near-critical isopropanol over Cu/MgO-Al<sub>2</sub>O<sub>3</sub> catalyst. *Mol. Catal.* **2018**, 445, 94–101. [CrossRef]
- 51. Chary, K.V.R.; Guggilla, V.S.; Dhachapally, N.; Kottapalli, K.S.; Bojja, S. Characterization and Reactivity of Copper Oxide Catalysts Supported on TiO<sub>2</sub>–ZrO<sub>2</sub>. *J. Phys. Chem. B* **2005**, *109*, 9437–9444. [CrossRef]
- 52. Gong, W.; Chen, C.; Zhang, Y.; Zhou, H.; Wang, H.; Zhang, H.; Zhang, Y.; Wang, G.; Zhao, H. Efficient Synthesis of Furfuryl Alcohol from H2-Hydrogenation/Transfer Hydrogenation of Furfural Using Sulfonate Group Modified Cu Catalyst. ACS Sustain. Chem. Eng. 2017, 5, 2172–2180. [CrossRef]
- 53. Wang, T.; Du, J.; Sun, Y.; Tang, X.; Wei, Z.-J.; Zeng, X.; Liu, S.-J.; Lin, L. Catalytic transfer hydrogenation of biomass-derived furfural to furfuryl alcohol with formic acid as hydrogen donor over CuCs-MCM catalyst. *Chin. Chem. Lett.* 2020. [CrossRef]



© 2020 by the authors. Licensee MDPI, Basel, Switzerland. This article is an open access article distributed under the terms and conditions of the Creative Commons Attribution (CC BY) license (http://creativecommons.org/licenses/by/4.0/).