



# **A Survey on Big IoT Data Indexing: Potential Solutions, Recent Advancements, and Open Issues**

Zineddine Kouahla <sup>1</sup>, Ala-Eddine Benrazek <sup>1</sup>, Mohamed Amine Ferrag <sup>1,\*</sup>, Brahim Farou <sup>1</sup>, Hamid Seridi <sup>1</sup>, Muhammet Kurulay <sup>2</sup>, Adeel Anjum <sup>3</sup> and Alia Asheralieva <sup>3</sup>

- <sup>1</sup> Labstic Laboratory, Department of Computer Science, Guelma University, Guelma 24000, Algeria; kouahla.zineddine@univ-guelma.dz (Z.K.); benrazek.alaeddine@univ-guelma.dz (A.-E.B.); farou.brahim@univ-guelma.dz (B.F.); seridi.hamid@univ-guelma.dz (H.S.)
- <sup>2</sup> Department of Mathematics Engineering, University of Yildiz Technical, Istanbul 34349, Turkey; mkurulay@yildiz.edu.tr
- <sup>3</sup> Department of Computer Science and Engineering, Southern University of Science and Technology, Shenzhen 518055, China; adeelanjum2001@hotmail.com (A.A.); asheralievaa@sustech.edu.cn (A.A.)
- \* Correspondence: ferrag.mohamedamine@univ-guelma.dz

Abstract: The past decade has been characterized by the growing volumes of data due to the widespread use of the Internet of Things (IoT) applications, which introduced many challenges for efficient data storage and management. Thus, the efficient indexing and searching of large data collections is a very topical and urgent issue. Such solutions can provide users with valuable information about IoT data. However, efficient retrieval and management of such information in terms of index size and search time require optimization of indexing schemes which is rather difficult to implement. The purpose of this paper is to examine and review existing indexing techniques for large-scale data. A taxonomy of indexing techniques is proposed to enable researchers to understand and select the techniques that will serve as a basis for designing a new indexing scheme. The real-world applications of the existing indexing techniques in different areas, such as health, business, scientific experiments, and social networks, are presented. Open problems and research challenges, e.g., privacy and large-scale data mining, are also discussed.

Keywords: big data; Internet of Things; indexing; information retrieval; query

# 1. Introduction

Widespread utilization of Internet of Things (IoT) systems and applications has resulted in the massive data expansion promising greater benefits for businesses and individuals, but also introducing significant challenges for big data analytics. Such an expansion also plays an important role in the dynamics of large data. In particular, large data can be classified according to their volume, variety and velocity ("3V's" for short). These categories were first introduced by Gartner, Inc. to highlight some elements of the challenges associated with large volume data [1–5]. Afterwards, veracity and value have been incorporated as two additional categories ("5V's") [6,7]. Others have also expanded this big data category to 6V's and 7V's [8]. The capacity to process and use large amounts of IoT data, e.g., smart-city, smart-grid, e-health, Internet of Vehicles (IoV), Internet of Video Things (IoVT), agriculture, etc., is a key factor in the success of a project [9–11]. The process of indexing large amounts of IoT data comprises many phases where a range of IoT data is analyzed to highlight changes.

Throughout the last decade, privacy violations have increased dramatically. Although private data is emerging as an extremely important resource for business development, the activities of collecting, processing and personal trading data are leading to increasing privacy disclosure risks, and numerous privacy disclosure incidents [12,13].

The use of data indexing and IoT in large datasets is extremely resource-intensive, and IoT may be an exceptional alternative. The process of merging technologies increases



Citation: Kouahla, Z.; Benrazek, A.E.; Ferrag, M.A.; Farou, B.; Seridi, H.; Kurulay, M.; Anjum, A.; Asheralieva A. A Survey on Big IoT Data Indexing: Potential Solutions, Recent Advancements, and Open Issues. *Future Internet* 2022, *14*, 19. https://doi.org/10.3390/fi14010019

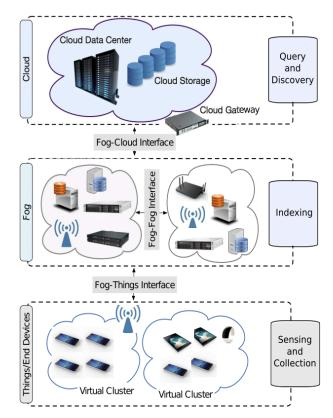
Academic Editor: Xiumin Wang

Received: 25 November 2021 Accepted: 27 December 2021 Published: 31 December 2021

**Publisher's Note:** MDPI stays neutral with regard to jurisdictional claims in published maps and institutional affiliations.



**Copyright:** © 2021 by the authors. Licensee MDPI, Basel, Switzerland. This article is an open access article distributed under the terms and conditions of the Creative Commons Attribution (CC BY) license (https:// creativecommons.org/licenses/by/ 4.0/). the possibilities of deploying IoT in more effective domains that attempt to extend the ideas of social interconnectedness to IoT; consider the most common ones, namely, the Social Internet of Things (SIoT) [14,15], the Multiple IoT Environment (MIE) [15,16], and the Multiple Internets of Things (MIoT) [15,17,18]. Figure 1 represents the process of discovering and searching large IoT indexing data from different IoT devices under a three-tier fog computing architecture. Implementing large-scale IoT data integration solutions in a fog computing architecture [19–21] can help overcome data and indexing issues.



**Figure 1.** Discoverable and searchable of Big IoT Data indexing from different IoT devices under three-tier fog computing architecture.

In addition, it can also contribute to improving collaboration and communication between different objects in a smart city. Hence, the management and indexing of largescale data has been the subject of several large-scale data reviews. In this study, the authors focus, however, on large IoT data in the context of indexing a massive amount of data.

#### 2. Motivation

The methods used to process IoT data must be efficient. However, the increase in data size with the appearance of new types of data (time series, fingerprints, DNA sequences, documents, etc.) has changed the problem.

Due to the diversity of IoT research, solutions developed in one application environment may not be compatible with others. For this reason, various survey papers are presented on IoT and big data for multiple applications see Table 1. A number of investigative papers related to different aspects of data IoT are published to date, covering various definitions of IoT, core technologies, architecture, and different applications IOT, for example [22–25].

Survey	Year	Architecture	Data Type	Dimension	Complexity	Applicatior	n Data Structure	Objectives
S. Pattar et al. [26]	2018	Yes	Yes	Partial	Partial	No	Partial	<ul> <li>Present a review of leading research methods for IoT and classify them according to their design principle and research approaches such as IoT data.</li> </ul>
Mohammadi et al. [27]	2018	Yes	Yes	No	No	Yes	No	<ul> <li>Identify the characteristics of the IoT data</li> <li>Focus on the challenges of research for a successful fusion of Deep Learning and IoT applications.</li> <li>Review current methods of advanced DL and their applicability in the field of IoT, both for large datasets and for continuous analysis.</li> </ul>
Saha et al. [28]	2018	No	No	No	No	Yes	No	<ul> <li>Propose a taxonomy of Big Data technologies in IoT fields.</li> <li>Suggest large-scale data technologies applicable in the field of IoT.</li> <li>Discuss the advantages and disadvantages of large-scale data technologies in IoT.</li> </ul>
Shabnam et al. [29]	2018	Yes	Yes	No	No	Yes	No	<ul> <li>Combine the systematic mapping and literature review</li> <li>Propose a taxonomy of three categories : Architecture and platform, framework and application.</li> </ul>
R. Ettiyan et al. [30]	2020	Yes	No	No	No	Yes	Yes	<ul> <li>Examine a various kind of applications including the Healthcare Management System experimented and implemented via IoT in recent years.</li> </ul>
Eceiza et al. [31]	2021	Yes	Partial	Partiel	No	No	Partial	<ul> <li>Present a review of fuzzy techniques and proposals, and their applications to embedded IoT devices. Fur- thermore, propose future research directions, highlighting the gaps identified in the analysis.</li> </ul>
Wei et al. [32]	2021	Yes	No	No	No	Yes	No	<ul><li>Presents a comprehensive review of the application of ML techniques for the analysis of important IOT data in the healthcare sector.</li><li>Discuss the benefits and challenges of existing techniques.</li></ul>
Baofeng et al. [33]	2021	Yes	No	No	No	Yes	No	<ul> <li>Examine the benefits, applications of critical infrastructure technologies-NIB-, typical use cases and IdE-based development trends.</li> </ul>
A.Shah et al. [34]	2021	Yes	No	No	No	Yes	No	<ul> <li>Investigate CME and network splitting for the provision of 5G service-orienteduse.</li> <li>Discusses recent progress in the implementation of E2E network slicing, its core technologies, solutions, and current standardization efforts</li> </ul>
S.Amin et al. [35]	2021	Yes	No	No	No	Yes	No	<ul> <li>Analyze the existing and evolving edge computing architectures and techniques for smart healthcare and recognize the demands and challenges of different application scenarios.</li> <li>Examine edge intelligence that targets health data classification with the tracking and identification of vital signs using state-of-the-art deep learning techniques.</li> <li>Presents a comprehensive analysis of the use of cutting-edge artificial intelligence-based classification and prediction techniques employed for edge intelligence.</li> </ul>
Chegini et al. [36]	2021	Yes	No	No	No	Yes	No	<ul><li>Examine, studie and analyze automatic functions.</li><li>Demonstrate the automatic functions through these searches according to each challenge.</li></ul>
Our survey	/	Yes	Yes	Yes	Yes	Yes	Yes	<ul> <li>Identify and evaluate the main data indexing techniques in the IoT system.</li> <li>Classify the indexing techniques used in large data.</li> <li>Design a taxonomy and analyze the indexing techniques according to the indexing needs of large data.</li> <li>Provide a structural comparison based on the construction and search algorithms related to these techniques</li> <li>Explore the opportunities and challenges for each of the reviewed methods and IoT environments.</li> <li>Review the emerging areas that would intrinsically benefit from Big data indexing and IoT.</li> </ul>

# **Table 1.** Comparison of past surveys.

The study of [22] reviews the state of art of different data mining techniques used in large and small-scale IoT applications. It provides the general context and reviews several related applications and technologies. However, it lacks the comparative study between the structures used and their efficiencies.

Other work [27,37] has studied the convergence of data mining with IoT. The study by [38] examined the power of large IoT data analysis in IoT applications. Along with the discussion on data analysis, method and techniques of IoT, they also presented a cloud oriented data architecture.

Most of this research is focused on technology, knowledge extraction or analysis. Some also have applications, but are specific to a particular application. This study presents a systematic and detailed review, oriented towards indexing structures, of various data construction and extraction algorithms that are well-used in an IoT environment. We have focused this work towards the main contributions of our research work are the following:

- Identify and evaluate the main data indexing techniques in the IoT system.
- Classify the indexing techniques used in large data.
- Provide a structural comparison based on the construction and search algorithms related to these techniques.
- Design a taxonomy and analyze the indexing techniques according to the indexing needs of large data.
- Explore the opportunities and challenges for each of the reviewed methods and IoT environments.
- Review the emerging areas that would intrinsically benefit from Big data indexing and IoT.

The amount of information about IoT has multiplied considerably in recent years. Therefore, having an efficient search system is currently one of the main challenges for researchers.

In particular, based on the prior work in [39], an overview of the high requirements of massive IoT data indexing is presented and a new taxonomy of indexing techniques is proposed. In addition, a comprehensive review of existing research on indexing techniques is presented for a better understanding of the differences between the Big IoT data indexing techniques. A thorough comparison of the existing research on indexing techniques is also provided according to the datasets used, types, advantages, disadvantages and challenges. The paper presents a comparative analysis of multidimensional indexing approaches and metric access methods. Finally, an enumeration of existing research challenges and potential opportunities for future research directions in the area of data indexing for large-scale IoT projects is presented.

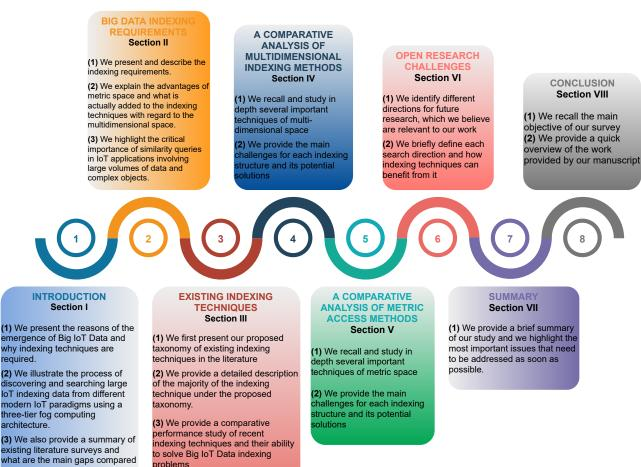
#### 2.1. Methodology for Selecting the Research Papers

The identification of literature for analysis in this paper was based on a keyword search, namely, "Indexing and searching", "Big IoT data indexing", "Indexing technique", and "indexing framework". Searching for these keywords in academic databases such as SCOPUS, Web of Science, and ACM Digital Library, an initial set of relevant sources were located. The search process produced a significant number of results. Although a systematic collection of literature has been performed, recent research has shown that relevant primary sources can be missed during searches and that multiple researchers working on the same methodology may collect differing bodies of articles. However, only proposed indexing and searching techniques for IoT applications were collected. Secondly, each collected source was evaluated against the following criteria: (1) reputation, (2) relevance, (3) originality, (4) date of publication, and (5) most influential papers in the field. The higher the overall score, the higher the source was ranked on our list. Using this ranking system allowed the prioritization of sources. The final pool of papers consists of the most important papers in the field of IoT data that focus on indexing and searching of large data collections as their objective. Our search started on 1 January 2019 and continued until the submission date of this paper.

# 2.2. Survey Organization

This survey article is organized around several sections, as shown in Figure 2. It consists of eight main sections:

- Section 1
  - We present the reasons of the emergence of Big IoT Data and why indexing techniques are required.
  - We illustrate the process of discovering and searching large IoT indexing data from different modern IoT paradigms using a three-tier fog computing architecture.
  - We also provide a summary of existing literature surveys and what are the main gaps compared to our review.
  - We highlight the different contribution of the proposed survey and they are organized in the manuscript
- Section 2
  - We present and describe the indexing requirements.
  - We explain the advantages of metric space and what is actually added to the indexing techniques with regard to the multidimensional space.
  - We highlight the critical importance of similarity queries in IoT applications involving large volumes of data and complex objects.
- Section 3
  - We first present our proposed taxonomy of existing indexing techniques in the literature
  - We provide a detailed description of the majority of the indexing technique under the proposed taxonomy.
  - We provide a comparative performance study of recent indexing techniques and their ability to solve Big IoT Data indexing problems
  - We summarize our analytical and comparative study for each indexing technique type in the Tables 1–15
- Section 4
  - We recall and study in depth several important techniques of multidimensional space
  - We provide the main challenges for each indexing structure and its potential solutions
- Section 5
  - We recall and study in depth several important techniques of metric space
  - We provide the main challenges for each indexing structure and its potential solutions solutions
- Section 6
  - We identify different directions for future research, which we believe are relevant to our work
  - We briefly define each search direction and how indexing techniques can benefit from it
- Section 7
  - We provide a brief summary of our study and we highlight the most important issues that need to be addressed as soon as possible.
- Section 8
  - We recall the main objective of our survey.
  - We provide a quick overview of the work provided by our manuscript



to our review. (4) We highlihgt the defferent contribution of the proposed survey and they are organized in the manuscipt

problems

(4) We summarize our analytical and comparative study for each indexing echnique type in the tables (1-15)

Figure 2. Organization of the survey.

To help readers navigate this paper, Figure 3 provides a detailed structure of the survey.

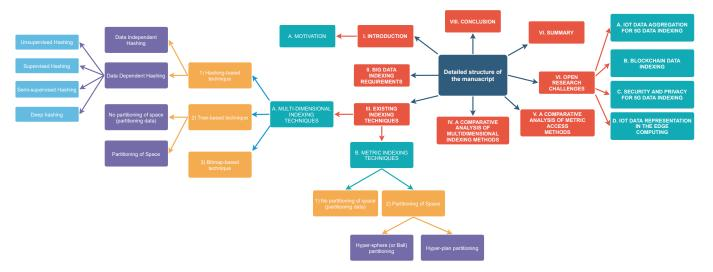


Figure 3. Detailed structure of the survey.

#### 3. Big IoT Data

Big Data results from the significant growth and data accumulation of Internet operations and online applications such as social networks and video streaming [40,41]. However, in the context of IoT, different end-devices such as Personal Computers (PCs), smartphones, Global Positioning System (GPS) devices, sensors, and Radio Frequency Identification (RFID) devices, monitoring devices, etc. used in different applications such as healthcare, manufacturing, industry, smart homes, smart cities, etc. collect a large amount of data continuously, making IoT one of the main sources of Big data. Besides, it is also important to mention that crowd-sourcing and crowd-sensing mechanisms and tools play a more important role in Big IoT Data collection nowadays [42,43].

The merging of Big data and IoT data (or Big IoT data) created new features in addition to the Big data features discussed in [44–48]. These additional data characteristics provoke the implementation of new data management techniques that consider the characteristics of Big IoT Data, presented in Figure 4. In other words, efficient Big IoT Data indexing and searching in large data collections is, therefore, a critical issue that requires choosing the appropriate structure.

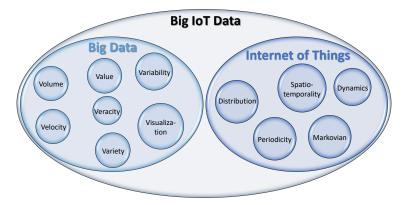


Figure 4. Big IoT data's characteristics.

#### 4. Big Data Indexing Requirements

Some recent studies on indexing techniques have highlighted how to optimize the search performance in large datasets with greater efficiency. This section discusses and describes some of the indexing needs that are more challenging than traditional data. Then, each indexing technique is analyzed based on these constraints to determine its applicability on a large scale.

The challenges of designing the indexing techniques are related to the need for generalization of multidimensional spaces to metric spaces and the additional constraints on the set of feasible solutions. The constraints in Figure 5 may include the constraints on data independence, scalability, or efficiency [49].

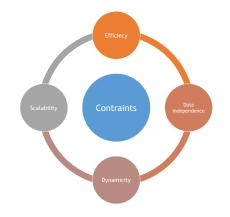


Figure 5. Big Data indexing requirements.

In general, the objects which require indexing are more complex than mere vectors [50–54]. This shifts the focus of indexing from multidimensional spaces to metric spaces. Formally, a metric space is defined for quantifying similarities or different elements through a given distance in such a way that smaller distances may correspond to more similar elements. Metric spaces are therefore a very general concept and can be applied to vectors as well as objects such as strings and graphs that can not easily be represented as vectors [55]. Several similarity measures exist for various types of objects, such as Minkowski distances. Manhattan and Euclidean distances are best known and can be used for any form of vector data, such as color histograms in multimedia databases.

Similarity queries are a very important operation in IoT applications involving large data volumes and complex objects. They focus on finding objects in a dataset similar to a query object, based on a similarity measure. In metric space, the similarity query refers to the selection of objects in a dataset  $\mathcal{O}$  that are at a certain distance  $d(\cdot, \cdot)$  from a given point  $o_q$ .

The main factor that affects the efficiency of the indexing algorithm when the dimension is increased is the dimensionality-curse problem [56,57]. The approaches available in the literature have proven to be unreliable, making it difficult to index, manage and analyze large volumes of data. This is due to the inherent deficiencies of spatial partitioning and also to the factor of overlap between regions. This question therefore remains open for future research.

# 5. Existing Indexing Techniques

Section 2 outlines requirements based on the need to index and retrieve increasingly numerous and complex data [58]. Thus, small data collections that include simple objects can be easily processed. However, managing large databases, like most databases used today, requires more sophisticated techniques, especially when they contain complex data types. The objects to be indexed are sometimes more complex than simple vectors (homogeneous—e.g., vector spaces; or heterogeneous—e.g., tuplets in a relational database) [59–62].

Several indexing techniques have been introduced to address the problems of indexing large data. This paper provides a comparative performance study of recent indexing techniques and their ability to solve large data indexing problems. In addition, these techniques are examined according to a proposed taxonomy (see Figure 6).

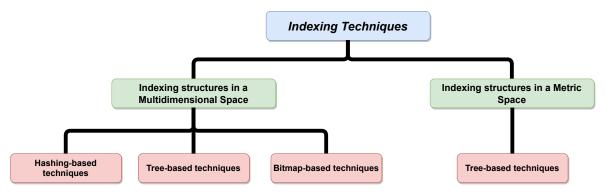


Figure 6. Global taxonomy of indexing techniques.

Figure 6 describes the classification of indexing techniques according to space. Indexing techniques can be classified into two main categories: (i) multidimensional space and (ii) metric space.

#### 5.1. Multidimensional Indexing Techniques

A multidimensional space is defined when the elements of the set are considered as vectors (i.e., the data has a given number of dimensions), homogeneous or heterogeneous, whose components are totally ordered. Thus, indexing techniques in multidimensional spaces can be classified into three main types according to the type of structure used:

(1) hashing-based technique, (2) tree-based technique, and (3) bitmap-based technique. In the following, we review the three types of multidimensional indexing techniques.

#### 5.1.1. Hashing-Based Technique

This is a more popular technique in the field of multidimensional data indexing due to its ability to transform a data item into a low-dimensional representation (short code composed of a few bits) [63]. Hashing-based indexing structures are more efficient in terms of time and storage space [64] and can detect duplicate data in a large dataset [65]. There are many methods based on the hashing technique applied to several real applications, such as computer vision, information retrieval and analysis (e.g., images, videos, documents) [66]. According to Figure 7, hash-based indexing structures can be classified into two main streams: *data independent hashing* and *data dependent hashing (or learning-based hashing)*.

**Data Independent Hashing:** Among the data independent hashing methods, the Locality-Sensitive Hashing (LSH) developed by Gionis et al. [67] is the most popular in the literature. It allows retrieving the sufficient set of Approximate Nearest Neighbors (ANNs) in high dimensional space. One of the main criteria of the LSH techniques family is the hash function which returns with high probabilities, the same bit for close data points in the original space [68]. Since LSH's proposal, several variants have been proposed to improve the SLH method as: MultiProbe LSH [69,70], BayesLSH [71], Boosted LSH [72], Superbit LSH [73], Non-metric LSH [74], Kernelized LSH (KLSH) [75] and Asymmetric LSH (ALSH) [76]. However, LSH-based techniques suffer from problems of increasing storage costs and search time due to the long binary codes and high hash functions required when the recovery precision is improved [68]. In general, data-independent hash methods are well suited for small data, but they are not sufficient to handle large data. Table 2 shows a summary of the advantages and disadvantages of the above methods, as well as their challenges.

**Data Dependent Hashing:** In the hash stream depending on the data, several methods have been proposed to overcome the problems and limitations of data independent hash methods. These methods are classified into three categories according to the degree of supervision, namely: (i) unsupervised hashing, (ii) supervised hashing, (iii) semi-supervised hashing, and (iiii) deep hashing.

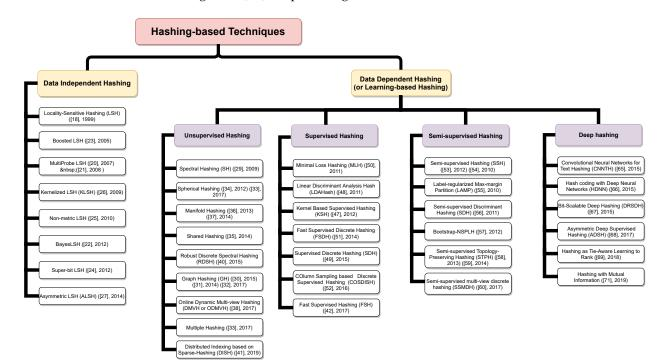


Figure 7. Taxonomy of hashing-based indexing techniques.

Proposition	Refs	Advantages	Disadvantages and Challenges	
LHS	[67]	• Returns with high probabilities the same bit for nearby data points in the original space by storing similar data in the same bucket	<ul> <li>High storage cost</li> <li>High search time</li> <li>Not sufficient to processes high dimensional data.</li> </ul>	
MultiProbe LSH	[69,70]	• Reduce the number of hash table, there- fore, reduce space and time compared to LSH method	• Insufficient number of neighborhood candidates to respond to KNN's requests	
Kernelized LSH	[75]	<ul> <li>Search for approximate similarity in sub- linear time</li> <li>No data distribution or data entry assump- tions are required</li> </ul>	<ul> <li>High memory consumption</li> <li>The search for the nearest neighbor is very difficult for high dimensional data</li> </ul>	Unsuitable to process large data
BayesLSH	[71]	High quality of search results	Less effective performance	
Super-bit LSH	[73]	<ul> <li>Significant error reduction</li> <li>More effective for approximate nearest neighbor recovery</li> </ul>	<ul> <li>Requires long hash codes and more hash tables</li> <li>High cost of space and time</li> </ul>	
Asymmetric LSH	[76]	Simple and easy     Efficient for maximum inner product re- search	Does not support exact search	

Table 2. Summary of advantage and disadvantage of data independent hashing techniques.

**Unsupervised Hashing:** For higher precision in the design of compact hash codes, unsupervised hashing methods aim to integrate data properties such as distributions and multiple structures [77]. Reference methods include spectral hashing [78], graph hashing [79–81], multiple hashing [82], spherical hashing [82,83], shared hashing [84], manifold hashing [85,86], etc.

Recently, a novel unsupervised online hashing method for online image retrieval was proposed by Liang et al. [87], called Online Dynamic Multi-View Hashing (ODMVH or DMVH) capable of adaptively increasing hash codes according to dynamic changes in the image. These hashing techniques also use multi-view features to achieve more efficient hashing performance. DMVH has limited performance because it is an unsupervised method and has not exploited any discriminative semantic information [88].

Yang et al. [89] developed a novel unsupervised hashing approach, named Robust Discrete Spectral Hashing (RDSH) to facilitate large-scale semantic indexing of image data. RDSH can simultaneously learn discrete binary codes and robust hash functions in a unified model. Due to the difficulty of the latter, the authors included the offline process for the learning binary codes as well as the coding functions and the online procedure for indexing images with semantic annotations. Initially, the real value representation is learned from the original space of the entities using methods such as Spectral Hashing (SH). Then, the real representation is transformed into binary codes through binarization based on learning. Several experiments have been performed on various real-world image datasets to demonstrate its effectiveness in large-scale semantic indexing approaches. Compared to locality-sensitive hashing, the spectral hashing generates a very compact hash code, but it is not appropriate for a large and dynamic database. A new Distributed Indexing method based on Sparse-Hashing (DISH) in cloud computing was developed by André et al. [90] to address the difficulties associated with distributing an index of high-dimensional feature vectors to multiple index nodes and search for large-scale distributed images. DISH allows documents and queries to be distributed in a balanced and redundant way between nodes. Table 3 provides a comparison of the technique discussed above.

**Supervised hashing:** Supervised hashing methods are based on machine learning techniques such as decision tree [91] and neural networks [92]. These methods aim to generate intelligent indexes that can predict the unknown behavior of the data [93,94]. The supervised hashing methods allow to treat semantic similarities as well as the search for medical images on a large scale [77,95]. Many representative methods have used some form of supervision to design more efficient the hash functions: Kernel Based Supervised Hashing (KSH) [96], Linear Discriminant Analysis Hash (LDAHash) [97], Supervised Discrete Hashing (SDH) [98], Minimal Loss Hashing (MLH) [99], Fast Supervised Hashing (FSH) [91] and Fast Supervised Discrete Hashing (FSDH) [100].

Proposition	Refs	Advantages	Disadvantages	
Spectral Hashing	[78]	<ul> <li>Does not require any labeled data</li> <li>Solve a difficult non-linear optimization problem with a global optimum</li> </ul>	<ul> <li>The assumption of a uniform distribution of data is usually not applicable in most cases of real-world data</li> <li>Cannot directly applied in the kernel space</li> <li>Does not work very well for high-dimensional data</li> </ul>	• Less efficient than a (semi-) supervised hashing technique
Spherical Hashing	[82,83]	• Ensuring high accuracy and a highly scalable search for the nearest neighbor	<ul> <li>Not sufficient for high-dimensional data</li> <li>Limited performance.</li> <li>Requires an expensive learning process to learn the hash functions</li> </ul>	• Unsuitable to process large data
Robust Discrete Spectral Hashing	[89]	<ul> <li>Robust hash functions</li> <li>Very compact hash code compared to LSH</li> </ul>	• Not appropriate for a large and dy- namic database	
Graph Hashing	[79,80]	<ul><li>Suitable for large-scale applications</li><li>high search precision</li></ul>	<ul> <li>Inefficient in the search of nearest neighbors</li> <li>High learning costs</li> </ul>	
Online Dynamic Multi- view Hashing	[87]	More efficient hashing performance	Limited performance	
Distributed Indexing based on Sparse-Hashing	[90]	• Distribution of requests in a balanced way	• High cost time	

Table 3. Summary of advantage and disadvantage of unsupervised hashing techniques.

Liu et al. [96] proposed a supervised hash method with kernels (KSH) in the Hamming space, where the hash codes obtained for similar data are similar hash codes (minimizes similar pairs) and for different data, the hash codes obtained are different hash codes (maximizes dissimilar pairs). Kang et al. [101] proposed a discrete supervised hashing method, called Column Sampling based on Discrete Supervised Hashing (COSDISH). COSDISH operates in an iterative way, and in each iteration, several columns are first sampled from the semantic similarity matrix and then the hashing code is decomposed into two parts and alternately optimize them in a discrete way. Compared to FSH [91], which cannot use all training points due to time complexity, COSDISH is capable to use all training data points. Table 4 compares several supervised hashing techniques.

Table 4. Summary of advantage and disadvantage of supervised hashing techniques.

Proposition	Refs Advantages		Disadvantages			
Minimal Loss Hashing	• Efficient and adapts w ng [99] code lengths • Higher search precision		• Training speed very slow Difficult to optimize	• Difficulty of finding the label- ing of all data in the database		
Linear Discriminant Anal- ysis Hash [97		<ul> <li>Effective compact hashing</li> <li>Less memory consumption and calculation cost</li> </ul>	• Slower because of the extraction of SIFT descriptors	Much slower in terms of time     and effort compared to unsuper-		
Kernel Based Supervised [9 Hashing		<ul><li> Efficient hash functions</li><li> Higher retrieval accuracy</li></ul>	• Not sufficient for high-dimensional de- scriptors	vised techniques		
Fast Supervised Hashing	• Suboptimal cvised Hashing [91] • Fast ANN search		Not use all training points due to the com- plexity Unsatisfactory performance in real-world applications	Unsatisfactory performance		
Fast Supervised Discrete Hashing	[100]	<ul> <li>Highly efficient</li> <li>Very fast and high precision</li> <li>Low storage cost</li> </ul>	• Require a significant degree of effort in large-scale applications			
Supervised Discrete Hashing	[98]	• Effective binary code learning	<ul><li>Expensive training time</li><li>Insufficient precision rate</li></ul>	Insufficient for high- dimensional data		
Column sampling based dis- crete supervised hashing	[101]	• Capable to use all training data points	Inefficient binary codes			

**Semi-Supervised hashing:** Due to complexities of the exhaustive search of data labels in the database, semi-supervised hashing methods can use hash functions capable of training on two types of data, whether labeled or unlabeled data (partially labeled). In other words, semi-supervised hashing is a combination of unsupervised and supervised hashing [95]. The goal of the semi-supervised hashing method is to minimize the

empirical error of labelled datasets and improve the binary encoding performance. Semisupervised hashing methods are able to handle semantic similarity and dissimilarity between data [102] based on non-weighted distance and simple linear mapping. Representative methods include the Semi-Supervised Hashing (SSH) [102,103], which is considered one of the most popular methods, along with Label-regularized Max-margin Partition (LAMP) [104], Semi-supervised Discriminant Hashing (SDH) [105], Bootstrap Sequential Projection Learning for Semi-supervised Nonlinear Hashing (Bootstrap-NSPLH) [106] and Semi-supervised Topology-Preserving Hashing (STPH) [107,108]. Lately, Zhang and Zheng in [109] presented a new semi-supervised hashing named Semi-Supervised Multi-view Discrete Hashing (SSMDH). SSMDH minimizes the loss jointly when using relaxation on learning hashing codes on multi-view data. SSMDH reduces the loss of regression on a portion of the labeled samples, which increases the discrimination ability of the learned hash codes. Table 5 compares several semi-supervised hashing techniques.

Table 5. Summary of advantage and disadvantage of semi-supervised hashing techniques.

Proposition	Refs	Advantages	Disadvantages		
Semi-supervised Hashing	[102,103]	<ul> <li>Empirical Error Minimization</li> <li>Variance and independence of binary codes maximized</li> </ul>		• Much slower in terms of time	
Label-regularized Max-margin Partition	[104]	• High-quality hash functions	• Not suitable for high dimensional data	Much slower in terms of time and effort compared to unsuper- vised techniques	
Semi-supervised Discriminant Hashing	[105]	• Good separation between data labeled in different classes			
		Balanced partitioning of data points	Expensive training time	-	
Bootstrap-NSPLH	[106]	Higher performance	<ul> <li>Require storage space and a large amount of computation</li> </ul>	<ul> <li>Impractical for high-dimensional data</li> </ul>	
Semi-supervised multi-view discrete hashing	[109]	<ul> <li>Minimizes the loss jointly on multiview features when using relaxation on learning hashing codes</li> <li>Increases the discrimination ability of the learned hash codes</li> </ul>	• Not suitable for high dimensional data		

**Deep Hashing Methods:** Several studies have used deep learning techniques such as in the image classification [110,111] and object detection [112,113] methods. In addition, some hashing methods available in the literature have focused on the adaptation of deep learning techniques and in particular Deep Artificial neural Networks (DANS) to take advantage of deep learning, such as Convolutional Neural Networks for Text Hashing (CNNTH) [114], Simultaneous Feature Learning and Hash Coding with Deep Neural Networks [115], Bit-Scalable Deep Hashing With Regularized Similarity Learning for Image Retrieval and Person Re-Identification (DRSDH) [116], Asymmetric Deep Supervised Hashing (ADSH) [117] and hashing as tie-aware learning to rank [118]. Due to the automatic learning ability of the deep learning methods, deep hashing methods have shown better performance than traditional hashing methods [119]. Hash methods that adapt to in-depth learning can be based on unsupervised or supervised learning, but most of these methods are supervised, with supervised information given with triplet labels [120]. Jiang and Li [117] proposed Asymmetric Deep Supervised Hashing (ADSH) for large-scale nearest neighbor search. ADSH learns a deep hash function only for query points, while the hash codes for database points are directly learned to reduce the training time complexity. Table 6 below shows a comparison of some key advantages and drawbacks of deep hashing techniques.

Proposition	Refs	Advantages	Disadvantages		
Convolutional Neural Net-	[114]	Better performance than traditional	Unsuitable for all real-world domain databases		
works for Text Hashing	[114]	hashing methods	• Not sufficient to processes high dimensional data	-	
Hash coding with Deep Neural Net			• Performance decreases as the dimensionality of the data increases		
Bit-Scalable Deep Hashing	[116]	• Better performance than traditional hashing methods	• Required labeled data and considerable hu- man efforts		
Asymmetric Deep Su- pervised Hashing	[117]	<ul><li> Reduce the complexity of training time</li><li> High search precision rate</li></ul>	<ul><li>Learns the hash function only for query points</li><li>Higher complexity</li></ul>		

 Table 6. Summary of advantage and disadvantage of deep hashing techniques.

Between unsupervised hashing and (semi-)supervised hashing, the most significant difference is the availability of label information for learning hash functions [121]. Compared to unsupervised hash methods, supervised methods are much slower in terms of time and effort due to the overload of the training process and due to the absence of label information. Thus, the unsupervised methods have a potential value for practical applications as they do not require any labeled information [122,123]. On the other hand, supervised techniques take into account the advantage of explicit semantic labels of the data, which provides a higher efficiency than unsupervised hashing techniques [64].

In general, to achieve satisfactory performance with data independent methods, many hash tables or long hash codes are required, which often makes them less effective in practice than data dependent methods. For data dependent, hashing methods (unsupervised, supervised and semi-supervised hashing) are needed to new solutions to address the problem of optimization to learn hash functions and hash codes.

#### 5.1.2. Tree-Based Technique

Multidimensional data has a number of dimensions. In metric spaces, this notion disappears, not only does it disappear because the object is only considered as a whole and not as a set of components, but also because some objects are naturally without any perceptible dimension. This is the case of a sequence of characters, a set of elements of any description, a graph, etc.

This section presents some tree indexing techniques. Reference books or syntheses on the subject have been proposed by several other authors. In addition, some authors have considered multidimensional indexing techniques as unsupervised classification methods. It is important to note that in a classification, the classes are not of the same cardinal and that, in a hierarchical classification, not all leaf classes are located at the same depth. Indexing techniques can be classified according to two main approaches:

**No Partitioning of Space (Partitioning Data):** The primary idea of data partitioning consists of creating data packets or clusters, also called "inclusion forms". In the literature, there three data-partitioning methods: those whose Minimum Bounding Regions (MBR) are hyper-cubes, those whose MBRs are hyper-spheres and those whose MBRs are hyper-plane [124]. The main representative techniques of this approach include the B-tree [125] (and its and its variants: B<sup>+</sup>-tree [126], B<sup>\*</sup>-tree, T-tree [127], UB-tree [128], BUB-tree [129], etc.), R-tree [130], the X-tree [131] and the SR-tree [132].

R-tree is a hierarchical data structures based on B<sup>+</sup>-tree, where it is used to index spatio-temporal data of n-dimensions. R-tree generates several small minimum bounding rectangles (MBR) [130] to reduce dead spaces. R-tree is a balanced [133] and dynamic structure [130] that is very efficient for range requests [134]. The disadvantages of the R-tree structure reside in the increase in space, time and complexity of the calculations because of overlapping multiple MBR regions [135]. Because of the overlapping, R-tree is inefficient for point location queries which can lead to a degradation of the performance of the search process [136]. Several extensions have been proposed based on the R-tree structure to

address the weaknesses of this structure mentioned above. Among these extensions, it can be noted: R<sup>+</sup>-tree [137], R<sup>\*</sup>-tree [138], Hilbert R-tree [139] and SS-tree [140].

X-tree (eXtended node-tree) [131] is an R-tree based structure developed to prevent overlap between MBRs through the new proposed node type. These nodes are extended nodes of variable size called Super-nodes (eXtended node). Due to this type of node, X-tree supports the indexing of large data with less overlap and less performance reduction compared to the R-tree structure. X-tree is a hybrid index that consists of a hierarchical part (tree) and a linear part (list). X-tree is a variable structure where size and complexity is difficult to calculate because of their sensitivity to size, distribution of data [141]. In addition, X-tree consumes a lot of memory space for storage and its performance is limited with the data dimension.

R-tree nodes and its variants reduce the number of partitions that occur in the construction of the R-tree and increase the spatial utilization of the R-tree to solve the problem of overlapping, which influences the construction performance and requests efficiency. Yang et al. [142] proposed a new lazy splitting strategy to optimize the R-tree generation process. Bloom Filter Matrix (BFM) is a multidimensional data indexing structure developed by Wang et al. [143] to solve the problem of decreasing index performance for high-dimension data. BFM uses a multidimensional matrix based on the Cartesian product of bloom filters where each filter represents an attribute of the original data. Although the BFM structure demonstrates a multi-attribute data indexing speed and search accuracy, it suffers from a very high space consumption [144], which makes it inadequate for IoT applications where data is massive. For an efficient R-tree index, Wang et al. [145] proposed a new retrieval method, called the Dynamic Clustering Center (DCC) method, which allows choosing the optimal cluster center according to the distance indicator R during the construction of the R-tree spatial index. This technique aims to make R-tree structure more compact, reduce multipath searches and improve search efficiency.

The requirement to classify data flow records such as web traffic flow monitoring, spam detection and intrusion detection is addressed in [146]. A new E-tree indexing structure with a time complexity less than  $O(log_n)$  was proposed by Zhang et al. to organize all base classifiers in an ensemble for fast prediction. E-tree used a balanced height structure like an R-tree to reduce the expected prediction time from linear complexity to sublinear complexity. On the other hand, E-tree is automatically updated by the repeated aggregation of new classifiers and the elimination of those that are relevant or obsolete. It therefore adapts well to discover new trends and patterns and undifferentiated data flows [146,147]. E-tree requires a high storage space and maintenance [148] despite the results of the analysis showing the effectiveness of this approach. ER<sup>+</sup>-tree is a new multidimensional data indexing.

The structure on the cloud-computing infrastructure was proposed by Balasubramanian in [149]. This structure is a hybrid tree structure that combines the benefits of E-tree [146] and R<sup>+</sup>-tree [137]. The main objective of this structure is to reduce computation time and improve the quality of the similarity search in a cloud-computing environment [149]. The idea of combining these two structures is to create a more efficient structure in terms of balancing and similarity research. The E-tree structure is used to partition the data flow to reduce overload, while the R<sup>+</sup>-tree structure is used to reduce search time and improve the quality of the similarity search through its Minimum Boundary Rectangle (MBR).

In [150], Jin and Song introduced a tree indexing structure based on R\*Q-tree. This approach improves query performance and reduces indexing costs. It is based on the *k*-means clustering algorithm to reorganize nodes between neighboring nodes in the tree. In addition, a new indexing method (SUSHI) was proposed by Günnemann et al. [151]. This method is based on subspace clustering for indexing high dimensional objects, where the construction of the index tree is done in a recursive way. The nodes of each level represent the groups resulting from the subspace clustering method. Wang et al. [152] presented a new method based on searching for the nearest neighborhood to accelerate the

matching of corresponding faces for large-scale facial recognition systems. This method uses the k-means algorithm for clustering data and the Kd-tree structure for cluster storage. However, this technique presents, in addition to all the advantages, a problem linked to the complexity of the closing forms, which leads to an increase in the costs of insertion and search operations. Table 7 analyzes multidimensional indexing techniques based on data partitioning, taking into account dataset type, data dimension, indexing nature, and complexity as comparison metrics and Table 8 shows the advantages and disadvantages of these techniques, as well as their challenges.

Proposition	Refs	Dataset Type	Data Dimension	Indexing Nature	Complexity (BigO)		
rioposition	neib			in a construction of the c	Insertion/Deletion	Search	
B-tree	[125]				$O(n\log(n))$	$O(n\log(n))$	
B+-tree	[126]	Temporal	One-dimensional		$O(n\log(n)))$	$O(n\log(n))$	
B*-tree	[127]		One-dimensional		$O(n\log(n))$	$O(n\log(n))$	
T-tree	[127]				$O(2n\log(n))$	$O(n\log(n))$	
UB-tree	[128]	— Spatio temporal data		-	$O(n\log(n))$	$O(n\log(n)))$	
PaIndex	[153]	— Spatio temporar data			$O(n\log(n))$	$O(n\log(n))$	
MLB+-tree	[154]	Seismic data	-		$O(n\log(n))$	$O(n\log(n))$	
SR-tree	[132]	Image feature vectors	-		$O(n \log_3(n))$	$O(n \log_3(n))$	
E-tree	[146]	Spatial	-		$$	Not estimated	
ER+-tree	[149]	OpinRank Review	-		Not estimated	Not estimated	
SUSHI	[151]	Color histogram and Synthetic data	-		$O(n^2 \log(n))$	Not estimated	
R-tree	[130]		-		$O(dn \log(n))$	$O(n\log(n))$	
R+-tree	[137]	— Geographical and		Dynamic	$O(n\log(n))$	$O(n\log(n))$	
R*-tree	[138]	— Multi-media			$O(n \log(n))+$ Re-insertion complexity	$O(n\log(n))$	
Hilbert R-tree	[139]	Spatial	Multi-dimensional		$O(\log(n) + M\log(n))$	$O(n\log(n))$	
SS-tree	[140]	Multi-media data	-		$O(n \log(n))$ + Re-insertion complexity	$O(n\log(n))$	
BFM & R-tree	[143]	Not mentioned	-		Not estimated	Not estimated	
DCC & R-tree	[145]	Medical data	-		O(nkt)	$O(n\log(n))$	
X-tree	[131]	Spatial data and Synthetic data	-		Not estimated	Not estimated	
aX-tree	[155]	Spatial data	-		Not estimated	Not estimated	
X+-tree	[156]	Spatial data	-		Not estimated	Not estimated	
R*Q-tree	[150]	Special data	-		$O((kndt)(n\log(n)))$	Not estimated	
BB-tree	[157]	Synthetic data, Sensor data and Genomic			Not estimated	$O(h \log(k) + b_{max}m)$ for exact-match queries	

Table 7. Analysis of multidimensional indexing techniques based on data partitioning.

**Partitioning of Space:** In this category, indexing techniques are based on space partitioning into sub-spaces (or cells) where each sub-space contains a subset of data. Unlike indexing techniques based on data partitioning, this type of partitioning eliminates region intersections. Many existing approaches are proposed in the literature. Reference techniques include for example: Kd-tree [158], Quadtree [159,160], Pyramid [161] and VA-file [162].

Proposition	Refs	Advantages	Disadvantages	
B-tree	[125]	<ul><li>Simple structure</li><li>Balanced in insertion and deletion</li><li>Efficient for k-nn and range search</li></ul>	<ul><li>Consumes a lot of computing resources</li><li>Requires large storage space</li><li>Costly maintenance</li></ul>	• Support only one-dimensional data
		• Storage at leaf nodes	High complexity	<ul> <li>Requires a considerable</li> </ul>
B+-tree	[126]	• Storage cost reduced compared to B-tree	<ul><li>Wasted storage space</li><li>Non-optimal node splitting</li></ul>	amount of computing resources
B*-tree	[127]	<ul> <li>Reduction of node splitting</li> <li>Less storage space compared to B-tree and B+-tree</li> </ul>	• High complexity	• Limited performance
T-tree	[127]	<ul> <li>Balanced structure</li> <li>More efficient memory management, search and update performance than B+-tree</li> </ul>	<ul> <li>Requires a considerable amount of space</li> <li>Inefficient search</li> <li>The problem of balance is still unresolved</li> </ul>	Degradation on large scale
UB-tree	[128]	• Efficient processing of multidimensional re- quests	• Unsatisfactory for queries covering dead spaces	
PaIndex	[153]	<ul> <li>Effective and efficient update and query per- formance</li> <li>Structure supports parallel insertions and</li> </ul>	• Not suitable for large data	
MLB+-tree	[154]	queries • Higher performance on multi-dimensional	<ul> <li>High complexity</li> <li>Sub-optimal partitioning</li> </ul>	Degradation on large scale
		range queries	Irregular and unpredictable structure	
		Simple construction	Complexity of shapes	_
SR-tree	[132]	<ul><li> Refinement : (intersection S ^R)</li><li> Reduced overlap rate</li></ul>	Costly insertion and search algorithm	-
E-tree	[146]	• Reduce time from linear to sublinear complexity	• High stora	ge space
ER+-tree	[149]	<ul> <li>Reduce computation time</li> <li>High quality of search results</li> <li>More efficient structure</li> </ul>	• Costly mai • K-nn research is • Degradation o	not evaluated
R-tree	[130]	<ul> <li>Creation of filter cells REM</li> <li>MBR allows you to refine your search</li> <li>Balanced hierarchical breakdown</li> <li>Constraint of minimum coverage</li> </ul>	<ul> <li>Overlap of REMs</li> <li>Not effective for point queries</li> <li>Require high space and time as well as computational complexities</li> </ul>	
R+-tree	[137]	Reduced overlap rate	<ul> <li>Redundancy of objects in nodes</li> <li>Clipping technique not optimized</li> <li>More complex construction and maintenance</li> </ul>	Degradation of the perfor- mance on large scale
R*-tree	[138]	<ul> <li>More efficient variant than the R-tree</li> <li>Reduced overlap rate</li> <li>Efficient use of space</li> </ul>	• Complexity of the re-insertion algorithm and the split of nodes	
Hilbert R-tree	[139]	• Good performance results for both searches and updates	Performance deteriorates for larger data	-
SS-tree	[140]	<ul> <li>Outperforming the R-tree</li> <li>Calculate the nearest and approximately nearest neighbors efficiently</li> </ul>	• High overlap in high-dimension space	
BFM & R-tree	[143]	• Solve the problem of decreasing index per- formance for high-dimensional data	• High space co	onsumption
DCC & R-tree	[145]	<ul><li>Enhance R-tree's search efficiency</li><li>Reduce multipath searches</li></ul>	• Require high space and cor	nputational complexities
X-tree	[131]	<ul><li>Overlap control (overlap-free)</li><li>No degeneration of the index</li><li>Reduced overlap rate</li></ul>	<ul> <li>Complexity of the max limit</li> <li>Consumes a lot of memory space</li> <li>Performance is limited with the data dimension</li> </ul>	
aX-tree	[155]	<ul> <li>Reduce the amount of empty space</li> <li>Reduced overlap rate</li> <li>Fast loading and better partitioning of space</li> </ul>	<ul><li>Supports only static data</li><li>Require more calculation</li></ul>	• Cannot function properly in
X+-tree	[156]	• Reduces the complexity of linear scanning of super nodes compared to X-tree	• Suffers from data redundancy and replica- tion problems	higher-dimensional data
R*Q-tree	[150]	<ul> <li>Improve space utilization</li> <li>Reduce node overlap and the number of splits</li> </ul>	High complexity     Not suitable for the situation of frequent up- dates	-
BB-tree	[157]	Quasi-balanced structure     Better performance compared to R*-tree, Kd-	• Not support the k-nn search	-

**Table 8.** Summary of advantage and disadvantage of multidimensional indexing techniques based on data partitioning.

Kd-tree (K-dimensional tree) is a binary tree structure for indexing multidimensional data based on partitioning space to k dimension using hyper-planes [158]. The main disadvantage of the Kd-tree is that it is unbalanced because the hyper-plane of space division do not divide the planes in a better position. The latter creates overlaps between neighboring regions, which increases the cost of I/O operations [163,164]. The performance of the Kdtree structure to meet range requests or Knn requests is limited by data dimensions, where, as the size of the data increases, most tree data is traversed [165,166]. Several extensions have been proposed to address the challenges of the Kd-tree structure, the best known are: Adaptive Kd-tree [167], KdB-tree [168] and SKd-tree [169]. Similar to the Kd-tree, the Quad-tree [159] is the simplest multidimensional index structure, which is mainly used to partition a two-dimensional space by recursively dividing it into quadrants, and it includes several parts index space (each node has four leaf nodes). The Quad-tree is also not balanced because it does not choose the best division of space (horizontal or vertical) as Kd-tree. In addition, Quad-tree does not take into account the spatial distribution of data during the space partitioning phase [170].

Pyramid tree is also a multidimensional data indexing structure. Pyramid tree is based on the partitioning of the data space into 2D pyramids, each of them is cut in a parallel slice at the base of the pyramid forming the data ranges [161,171–173]. Pyramid tree suffers from the degradation of its performance with the increase in the size of the data because the number of pyramids is insufficient to discriminate the points of high dimension. In addition, Pyramid-tree creates non-discriminatory indices because the data that is located in the same pyramid slice has the same index value [174,175].

Recently, Zäschke et al. [176] proposed the structure PATRICIA-Hypercube-tree (PHtree) based on the binary representation of data objects as a bit string [177] and the Quadtree structure [159], which uses hypercube for space partitioning in all dimensions at each node in the tree [178]. This partitioning allows to navigate more efficiently to the sub-node and stored entries more efficient compared to the binary trees [176]. Other improvements have been proposed to improve the efficiency of the PH-tree structure [179–181]. In [181], Favre Bully added new additional functions for data pre-processing and in [179], Bogdan Aurel proposed a new distributed architecture of the PH tree for parallel processing and cluster computing. However, consistency issues and the support of ACID properties (atomicity, consistency, isolation and durability) of transactions are not investigated [182]. Furthermore, Costa et al. [183] proposed the ND-tree structure (Norm Diagonal Tree) to create a multidimensional indexing structure for high-dimensional data. It is based on a new data dimension reduction technique that uses the dual metric system, and the Euclidean standard and distance to support high-dimensional data (>100 dimensions) such as multimedia data. This technique reduces data dimension in two dimensions (2D) where they are indexed in the Quadtree tree which is considered a better dynamic indexing structure for two-dimensional data. In this approach, the reduction method applied to indexed data inevitably causes a loss of information on the original data, which reduces the precision of the search.

In the field of vehicle Internet (IoV), traffic management applications require efficient processing of requests with consideration of the massive trajectory data collected by the vehicles movement tracking process. For this purpose, Zhang et al. [153] proposed an online index system for vehicle trajectory data called PaIndex. The structure of the proposed index is based on multi-level partitioning of the space. At first the space is partitioned into regular grid cells in which the spatial domain of longitude and latitude is uniformly divided, then each cell's data is indexed in a hierarchical structure as B<sup>+</sup>-tree. This partitioning allows to parallelize the insertion operations and the search requests to reduce the time and cost. Seismic data processing applications use the requests of the multidimensional range and to accelerate the processing of these types of request, Wang et al. [154] proposed an extension of the B<sup>+</sup>-tree called MLB<sup>+</sup>-tree index (Multi-level B<sup>+</sup>-tree). MLB<sup>+</sup>-tree is organized in several levels where each level contains several independent B<sup>+</sup>-tree trees that allow the insertion and request to be performed in parallel after the top level. B<sup>+</sup>-tree faces problems

Jo et al. [184,185] proposed the Quadrant based Minimum Bounding Rectangle (QbMBR)-tree structure for processing large scale spatial data in HBase systems for an efficient processing, to reduce storage space and false positives in spatial query processing. The structure proposed in this work, partitions the space recursively into quadrants and for each quadrant, an MBR is created to provide secondary indexes that are stored in the HBase table. The recursive partitioning is terminated until the number of objects in MBRs is less than the partition threshold. Skip-octree is a new multidimensional data index in a cloud environment proposed by Dong et al. [186]. Skip-octree is based on two-level architecture that adapts the skip-list to accelerate the search process and octree structure is used in each server to store and index multidimensional data in a hierarchical way. A new indexing technique was proposed by Malhotra et al. [187] called SkipNet-Octree based on the combination of two structures SkipNet [188] and compressed Octree [186] to index and process queries on multidimensional data in Cloud Computing. SkipNet-Octree is a twolayer structure where the top layer represents a global index created through the SkipNet structure that contains metadata for local index nodes and the Octree index technique used to create a local index [187]. The experiments carried out show that the SkipNet-Octree technique works better than traditional Skiplist and Octree for complex queries.

A new hybrid multidimensional data indexing structure was presented in [189]. The structure is based on the concepts of grid, pyramid, and height to partition space and design the key to effectively access data. In this structure, the space is partitioned into grids, and each subspace (grid cell) is identified by pyramids and heights [189,190]. The main objective of this hybrid structure is to create a structure that supports floating-point numbers and reduces the number of I/Os to ensure high system throughput and more efficient execution of range requests [189].

Recently, Samson et al. [155] proposed a new static spatial data indexing structure called aX-tree (Packing X-tree) to avoid performance degradation for high-dimensional databases encountered by the X-tree [131] structure and their variances (X<sup>+</sup>-tree [156], VA-File [162] etc.). aX-tree uses the Bulk-Loading technique to reduce the amount of empty space, fast loading and better partitioning of space based on MBR. With this technique, aX-tree has overcome the over expansion of the super-node where it became a structure characterized by: (i) minimum tree height (ii) high directory node quality (iii) minimum overlap and (iv) reduced area the MBR and most importantly, maximized space efficiency [155].

Sprenger et al. in [157,191] introduced BB-tree. It is a new multidimensional index structure that combines the Kd-tree [158] and X-tree [131] structures. BB-tree is a quasibalanced tree, supports complete- and partial-match range queries, exact-match queries, and dynamic updates. The authors created this structure based on recursive partitioning of the space into k partitions as for Kd-tree. BB-tree is based on the structure of elastic bubble buckets in the leaf nodes of the tree like the X-tree. These buckets store data (subset) to balance the structure. The leaf nodes (or regular BB) has a limited capacity (b - max). The latter is transformed into super-nodes (super BB) similar to the structure of X-tree in case of saturation; the data from these nodes is scanned linearly. According to the results of the experiments [86], BB-tree shows a better efficiency for range queries compared to R\*-tree [138], Kd-tree, PH-tree [176] and VA-file [162] but Knn similarity search queries are not taken into account in this structure. Tables 9 and 10 present, respectively, an analytical and comparative study of multidimensional indexing techniques based on space partitioning.

Dronosition	Refs	Detect True	Data Dimension	Indovino Noturo	<b>Complexity (Estimation)</b>		
Proposition	Keis	Dataset Type	Data Dimension	Indexing Nature	Insertion and Deletion	Search	
Kd-tree	[158]	Geo-graphical			O(dnlog(n))	$O(n\log(n))$	
Adaptive Kd-tree	[167]	Files	-		$O(dn \log(n))$	$O(n\log(n))$	
KdB-tree	[168]	Floating point numbers	-		$O(n\log(n))$	$O(n(\frac{k-1}{k}))$	
SKd-tree	[169]	Spatial	-		Not estimated	Not estimated	
Quad-tree	[159,160]	Spatial	-		$O((d+1)n\log(n))$	$O(n\log(n))$	
PH-tree	[176]	Synthetic	<ul> <li>Multidimensio-nal</li> </ul>	Dynamic	$O(n\log(n))$	$O(n\log(n))$	
ND-tree	[183]	Synthetic	-		Not estimated	Not estimated	
QbMBR-tree	[184,185]	Synthetic, spatial	-		Not estimated	Not estimated	
VA-file	[162]	Synthetic data and images	-		Not estimated	Not estimated	
Octree	[186]	Spatial	-		$O((d+1)n\log(n))$	$O(n\log_8(n))$	
Pyramid	[161]	Synthetic data	_		Not estimated	Not estimated	

Table 9. Analysis of multidimensional indexing techniques based on space partitioning.

# **Table 10.** Summary of advantage and disadvantage of multidimensional indexing techniques based on space partitioning.

Proposition	Refs	Advantages	Disadvantages	
		Balanced hierarchical split	Costly and arbitrary	
Kd-tree	[158]	Simple implementation	Low use of allocated space	-
		Simple implementation	Performance limited by data dimension	-
Adaptive Kd-tree	[167]	<ul><li>Lower-cost k-nn research</li><li>Storage at leaf nodes</li></ul>	Not appropriate for frequent insertion and deletion	-
		Height-balanced structure	Supports only point data	-
KdB-tree	[168]	Efficient search for point queries	<ul> <li>Cannot guarantee minimum storage utilization</li> <li>Insufficient research performance</li> </ul>	
SKd-tree	[169]	<ul><li>Suitable for non-zero size spatial objects</li><li>Ensures good storage</li></ul>	Slow performance even in high dimensional spaces	-
Quad-tree	[159,160]	• Efficient storage and retrieval	<ul> <li>Not balanced structure</li> <li>Does not consider the spatial distribution of the data during the partitioning phase</li> <li>Not suitable for higher-dimensional data</li> </ul>	• Degradation on large scale
PH-tree	[176]	• Faster and more efficient in terms of space efficiency, query and update performance	<ul><li>Supports point and range query only</li><li>High memory consumption</li></ul>	-
ND-tree	[183]	Support high-dimensional data	<ul> <li>Loss of information on the original data</li> <li>Search performance limited by data dimensions</li> </ul>	-
QbMBR-tree	[184,185]	<ul> <li>Reduce the false positives in spatial query</li> <li>Reduces the storage space</li> <li>Reduce query execution times</li> </ul>	• Overlap of MBRs	-
VA-file	[162]	<ul><li>Simple implementation</li><li>Sequential search improved</li></ul>	<ul><li> Large dimension heavy coding</li><li> Degradation on large scale</li></ul>	-
Octree	[186]	Better spatial management and k-nn search	Support only 3-dimensional data	-
Pyramid	[161]	<ul><li>Degradation on large scale</li><li>Linear increase of cells</li></ul>	<ul><li>Poor request processing k-nn</li><li>Degradation on large scale</li></ul>	-

#### 5.1.3. Bitmap-Based Technique

Bitmap index (also known as BitArray or vector-based index) is an efficient indexing structure for search and retrieval of large databases and data warehouses (DW) with less complexity and is very efficient when attributes have a low number of distinct values. This technique is used by several popular commercial systems such as Oracle [192,193] and SybaseIQ [194,195]. Bitmap index technique is based on the representation of the existence or absence of a specific property by a sequence of bits where each bit (0/1) represents the value of an attribute for a given tuple such that the bit sequence has a 1 in position *i* if the *i*<sup>th</sup> data element meets the property, and 0 otherwise [196,197]. Bitmap index uses logical operations, such as AND, OR, NOT and XOR to respond and accelerate responses to complex queries [198].

Traditional bitmaps are suffering from a problem of space over-consumption, especially for highly cardinal data. To address this challenge and for faster retrieval, compressed bitmap indexes are recommended. As a consequence, many efficient bitmap compression algorithms have been developed, including: BBC (Byte-aligned Bitmap Compression) [192], WAH (*Word-Aligned Hybrid*) [198,199], PLWAH (*Position ListWAH*) [200], EWAH (*Enhanced Word-Aligned Hybrid*) [201], CONCISE (*Compressed N Composable Integer Set*) [202], VALWAH (*Variable-Aligned Length WAH*) [203], SECOMPAX (*Scope-Extended COMPressed Adaptive indeX*) [204], SBH (*Super Byte-aligned Hybrid*) [205], Roaring [206], SPLWAH (*PLWAH algorithm for sorted data*) [207], BAH (*Byte Aligned Hybrid compression coding*) [208], cSHB (*Compressed Spatial Hierarchical Bitmap*) [209] and CODIS (*COmpressing DIrty Snippet*) [210]. Through these compression algorithms with logical operations, the execution time is reduced compared to the basic bitmap index without compression, which is an essential property of bitmap indexing [211].

Recently, Chenxing et al. [208] proposed a new compression algorithm more similar to WAH algorithm named BAH (Byte Aligned Hybrid compression coding) whose objective is to improve the performance in terms of space and the efficiency of the requests. BAH uses simple rules for raw bitmap encoding compared to other WAH variants that use a more complicated code book. BAH uses SIMD operations to accelerate the efficiency of the AND operation on multiple compressed bitmaps. Another compression algorithm has been proposed based on the WAH algorithm called CODIS which is proposed by Wenxun et al. [210]. The basic idea of CODIS is the reduction of space through the representation of the bit string in the bitmap index with fewer bits, without influencing the efficiency of the index. The results obtained during the experimentation demonstrate that this technique is more efficient than the other algorithms in the literature, including WAH [199], COMPAX (COMPressed Adaptive indeX) [212] and PLWAH [207].

Bitmap index method is a very efficient technique for answering complex queries for read-only systems and for data that is not frequently updated as a data warehouse, but it is less efficient in other cases (i.e., for data that is frequently updated). This problem is caused by the compression process where the latter is used to reduce the storage space (as we said before), but at each update operation, it is necessary to decode and encode the bitmap, and this operation is very expensive [213]. Manos et al. [213] proposed a new bitmap index named UpBit (Updatable Bitmap) to overcome this problem. This index offers efficient updates without affecting read performance. The UpBit index adds an additional update vector for each bitmap vector in which update processes will be performed on the update vector where the latter stores updates corresponding to its value bitmap only. Bitmap minimizes the cost of decoding as well as improves navigation through the use of closing pointers on bit vectors. Chigullapally et al. [214] proposed an extension of this structure, where the authors parallelized the merging of bit vectors to improve the performance of the UpBit index.

#### 5.2. Metric Indexing Techniques

Formally, a metric space  $(\mathcal{O}, d)$  is a set of points  $\mathcal{O}$  (where,  $\mathcal{O} \neq \emptyset$ ) to which we associate a notion of distance  $d(\mathcal{O} \times \mathcal{O}) \rightarrow \mathbb{R}^+$  between the elements that meets the following properties:

- Non-negativity :  $\forall (x,y) \in \mathcal{O}^2, d(x,y) \ge 0;$
- *Identity* :  $\forall x \in \mathcal{O}, d(x, x) = 0;$
- Symmetry:  $\forall (x,y) \in \mathcal{O}^2, d(x,y) = d(y,x);$
- Triangle inequality :  $\forall (x, y, z) \in \mathcal{O}^3$ ,  $d(x, y) + d(y, z) \leq d(x, z)$ .

**Partitioning of Space:** In the literature, two partitioning techniques have been developed: the first technique is based on hyper-sphere (or ball) partitioning as in: VP-tree [215], mVP-tree [216] and MM-tree [217], etc. while the second technique is based on hyper-plane partitioning as in: GH-tree [218], GNAT-tree [55] and EGNAT-tree [219], etc.

Hyper-sphere (or Ball) partitioning: VP-tree [215] is a hierarchical indexing structure such as Kd-tree, developed to improve the search for similarity in a metric space. VPtree is a technique based on the partitioning of the space through the balls according to distance. VP-tree uses the median distance between the vantage point (choose randomly) and the points of the space to partition the space in two balanced disjoint sub-spaces. The disadvantage of the VP-tree is the highest cost in terms of calculated distance as well as time, especially as the data space has a large dimension where the number of branches searched for is high [220]. The mVP-tree is proposed to address the problem of reduced performance in the search for similarity of the VP tree in high-dimensional metric spaces. mVP-tree (multiple Vantage Points tree) [216] is an extension of the VP-tree idea that uses several vantage points instead of one. The major advantage of mVP-tree over VP-tree is that it also uses pre-computed distances (at the construction step) to improve search speed and reduce the number of distance calculations as well as the time required to execute queries. The experiments presented in [215] show that mVP-tree improves the VP-tree slightly better but not in all cases, while a greater improvement is achieved when several pivots per node are used [61].

Cheng et al. [221] proposed the DMVP-tree structure to accelerate the recovery process of similarity images in the airport's video surveillance system. This approach is an improvement of the metric indexing structure MVP-Tree [216] using the horizontal distribution of MVP-Tree structure in several machines to overcome massive high-dimensional spatial indexing problems. The DMVP-tree structure partitions the space horizontally where the upper area is called "main space" and the lower areas are called "secondary spaces". The main space is indexed in MVP-Tree that stored in the master machine and the secondary space is partitioned in a static way on the slave machines.

MM-tree [217] is another indexing structure for metric space that also uses the principle of recursive partitioning of space through balls in two non-overlapping regions. MM-tree is an unbalanced structure due to the different size of sub-spaces (or regions), due to the external region of the balls. To solve this problem, MM-tree applies an additional a semi-balanced algorithm that allows to re-organize the objects of the leaf nodes. According to the experiences presented by [222], MM-tree does not support high-dimensional data. Several structures have been proposed based on the MM-tree structure. All these structures are developed to address the challenges of the MM-tree structure (Onion-tree [222], IM-tree [223] and XM-tree, the extended Metric tree [224]).

Onion-tree [222] is an MM-tree improvement proposed to overcome the challenges or limitations of the MM-tree structure. The Onion-tree is very fast to respond the similarity search requests thanks to the increase in the number of partitions of the space compared to the MM-tree, but the problem with this structure remains in the very slow building because of the re-insertion of objects. IM-tree [223] is a proposed structure to address the problem of index degeneration posed by the fourth region of MM-tree and onion-tree. IM-tree selects the two most distant points as pivots and splits the fourth region in two using a plane. For massive data, the external region of the balls of the IM-tree becomes very large, which can then lead to the degeneration of the index.

XM-tree [224] is an extension of the IM-tree [223] structure that is based on the successive division of space with spheres. XM-tree is proposed to address the problem of degeneration of the index mentioned above by focusing on minimizing the size of the outer regions of the balls. To achieve this goal, XM-tree creates extended regions inspired by the X-tree [131]. The extended regions make the Knn search very fast thanks to the elimination of some objects that are not necessary to calculate the relative distances of a query object.

With the same principle of IM-tree, the NOBH-tree (Non-Overlaping Balls and Hyperplanes tree) [225] partitions the metric space through the hyper-planes and hyper-spheres to organize the data into non-overlapping regions as well as to reduce the number of distance calculations required to answer the questions. The NOBH tree recursively divides the space into several regions using the pivots ( $p_1$ ,  $p_2$ ), and separates the data such that the distance evaluation of an element  $X_i$  at  $p_1$  and  $p_2$  can only contain the region  $X_i$ . These regions are divided using a metric hyper-plane and two spheres, where the radius of the sphere r corresponds to the distance between  $p_1$  and  $p_2$ . The main drawback of this technique is the complexity of the enclosing forms. This increases the cost of insertion and search operations [224].

Ball\*-tree [226] is a binary tree more balanced where each node defines a D-dimensional hyper-sphere, or a ball, that contains a subset of the points to be searched. Ball\*-tree is an improvement of the original structure of Ball-tree [227,228] proposed by Dolatshah et al. in [226]. Ball\*-tree addresses the problem of data distribution and the unbalanced structure of Ball-tree by taking into account the data distribution when determining the splitting hyper-plane. In Ball\*-tree the splitting hyper-plane is perpendicular to the first principal component using principal component analysis (PCA). Using this splitting technique allows to create a more balanced and efficient tree structure unlike the Ball-tree where the splitting hyper-plane is determined by the line that connects the two furthest points which creates unbalanced sub-partitions.

A new indexing structure for indexing IoT data called BCCF-tree (Binary Containerbased Binary Tree in Cloud-Fog Computing) was introduced by Benrazek et al. [229]. BCCFtree uses the k-means algorithm to partition the space into subspace without overlapping. This structure is adapted to the cloud-fog computing architecture. The aim is to improve the quality of the discovery and recovery process of large IoT data by sharing the system load among the elements of the cloud-fog computing architecture. According to the results presented in this work, the BCCF-tree shows a good performance in terms of similarity search. However, the results also show that the construction of this structure is very expensive in terms of complexity, where it reached  $O((n \cdot \log n) \cdot 2(t \cdot n))$  [230,231]. Tables 11 and 12 present, respectively, an analytical and comparative review of metric indexing techniques based on ball partitioning.

Table 11. Analysis of metric indexing techniques based on ball partitioning.

Proposition	Refs	Detect True	Data Dimension	In dovin a Natura	Complexity	(Estimation)
rioposition Keis	Kers	Dataset Type	Data Dimension	Indexing Nature	Insertion and Deletion	Search
VP-tree	[215]	Images	Dynamic		$O(n \log_2(n))$	$O(n^2 \log(n))$
mVP-tree	[216]	Images	Static		$O(n \log_m(n))$	$O(mn\log(n))$
MM-tree	[217]	Image and Geographic co- ordinates			$O(n^2 \log_4(n))$	$O(n^2 \log(n))$
Onion-tree	[222]	Image, Time-series and Ge- ographic coordinates	 Multidimensional	$O(n^2 \log(n))$	$O(n^2 \log(n))$	
IM-tree	[223]	Image			$O(n\log(n))$	$O(c_{max}\log(n))$
XM-tree	[224]	Geographic coordinates and Image	Dynamic		$O(nmx\log(n))$	$O(c_{max}\log(n))$
Ball-tree	[227,228]	Not mentioned			$O(n\log(n))$	$O(d \log(n))$
Ball*-tree	[226]	Synthetic and Point data			$O(n\log(n))$	$O(\frac{n}{d}\log(n))$
NOBH-tree	[225]	Image and Synthetic	-		$O(n \log_m(n))$	$O(n\log(n))$
BCCF-tree	[229]	Synthetic, Geographic co- ordinates and wearable ac- tion recognition database			$O((n\log n) \cdot 2(tn))$	$\begin{array}{ll}O(\frac{1}{2}\sqrt{n}\log_2(k)&+\\(\log(n)/(\frac{1}{2}\sqrt{n}))k)&\end{array}$

Proposition	Refs	Advantages	Disadvantages	
VP-tree	[215]	Simple implementation	<ul><li>Highest distance and time</li><li>Research costs increase in large dimensions</li></ul>	
mVP-tree	[216]	<ul><li> Reduces research costs</li><li> Little affected on a large e scale</li></ul>	<ul><li>Static structure</li><li>Support only range research</li></ul>	Degradation on large scale
MM-tree	[217]	<ul><li>Best space partitioning</li><li>Non-overlapping regions</li></ul>	• Degeneration of the index (fourth region)	-
Onion-tree	[222]	Better partitioning of space	<ul> <li>«Reinsertion» objects (semi-balancing)</li> </ul>	-
IM-tree	[223]	• Efficient compared to MM-tree and Slim-tree	Index degeneration in massive data	-
XM-tree	[224]	<ul><li>Minimize the size of the search regions</li><li>Fast k-nn search</li></ul>	Requires high memory space	-
Ball-tree	[227]	Efficient brute force search in large dimensions	<ul><li>Unbalanced structure</li><li>Longer build times</li></ul>	• The problem of overlap
Ball*-tree	[226]	• More balanced and efficient structure compared to Ball-tree	• Performance decreases as the dimensional- ity of the data increases	not effectively addressed
NOBH-tree	[225]	Non-overlapping division of the data space	High cost of insertion and research	-
BCCF-tree	[229]	<ul> <li>Non-overlapping division of the data space</li> <li>Fast k-nn search</li> <li>Balanced data partitioning</li> </ul>	Expensive construction	

**Table 12.** Summary of advantage and disadvantage of metric indexing techniques based on ball partitioning.

**Hyper-plane partitioning**: The first indexing structures that are based on the partition of space through hyper-planes are the oldest structure BS-tree (Bisector tree) [232] and the structure GH-tree (Generalized Hyper-plane tree) [218] which is similar to BS-tree. GH-tree is a binary indexing structure that divides the space recursively into two sub-spaces through the hyper-plane which is defined by the two representative points or pivots (the two farthest points as in [233–235]) the rest of the points are partitioned according to the distance between these pivots. The drawbacks of this structure reside in the search process where at each node two distance operations are performed which increases the cost of the search, as well as the selected pivots does not guarantee the best partition of space, which makes the problem of index degeneration possible. GNAT-tree (Geometric Near-neighbor Access Tree) [55] is a static indexing structure. GNAT-tree is a generalization of the GH-tree which uses *m* pivots in each internal node instead of two (i.e., GNAT-tree is an *m*-ary tree). Regarding EGNAT-tree [219], it is the dynamic structure of GNAT-tree.

Recently, GHB-tree (Generalised Hyper-plane Bucketed) [236] is proposed as an improvement of the GH-tree structure. The objective of the GHB-tree structure is created a balanced indexing structure with less construction cost through the new type of node that they called a bucket. These types of nodes found at the leaf level which has a limited capacity to store a subset of the most similar data to improve the search process. The CD-Tree, cited in [237], is a type of index based on hyper-plane partitioning. This indexing approach has proven effective for a limited number of dimensions but remains ineffective for large dimensions. The recursive partitioning of space into two regions is the principle of this technique. Two pivots are chosen each time, and each one is associated with the closest objects. However, the problem with this technique is that the geometrical shapes of the regions pose many problems in the search algorithm.

A new metric indexing structure called SPB (Space filling curve and Pivot based B<sup>+</sup>tree) tree was proposed by Chen et al. [238,239]. The method was proposed to improve the efficiency of similarity search, support large number of complex objects and reduce the cost in terms of storage, construction and search (i.e., reduces CPU and I/O cost). To achieve these objectives, SPB-tree uses geometric information not available in metric space through the mapping of objects in a metric space to data points in a vector space using well-chosen pivots. The B<sup>+</sup>-tree with MBB (Minimum Bounding Boxes) is used to index the one-dimensional data generated by the function of dimensionality reduction Space-Filling Curve (SFC) applied to the data points of the vector space. Although the structure is very simple, but the construction steps such as space transformations and pre-treatment can be made parallelism is very difficult [240].

Compared between the two partitioning strategies (hyper-sphere and hyper-plane), it can be observed that the problem of node overlap is a problem that has not been effectively addressed by the techniques based on partitioning by hyper-sphere, but this problem does not exist in hyper-plane techniques (such as: GH-tree and GNAT). On the other, structures based on hyper plane partitioning are more difficult to maintain their balance because of the uncontrolled insertion positions of new elements [219]. A comparative and analytical study of metric indexing techniques based on hyper-plane partitioning is presented in Tables 13 and 14, respectively.

Proposition	Refs	Detect Turne	Data Dimension	Indexing Nature	Complexity (Estimation)	
	Keis	Dataset Type	Data Dimension	Indexing Nature	Insertion and Deletion	Search
BS-tree	[232]	Point data		Static	$O(n \log_2(n))$	not estimated
GH-tree	[218]	Not mentioned	-		$O(n \log_2(n))$	$O(n\log(n))$
GNAT-tree	[55]	Image, text, Vectors	-		$O(nm \log_m(n))$	$O(\frac{n}{m}\log(n))$
EGNAT-tree	[219]	Words and coordinate space	- Multidimensional		$O(nm \log_m(n))$	$O(\frac{n}{nd}\log(n))$
GHB-tree	[236]	Geographic coordinates and Image	-		$O(n\log(n))$	$O(2k\log_2(k))$
CD-tree	[237]	Image	-	Dynamic	$O(n\log(n))$	$O(n\log(n))$
SPB-tree	[238,239]	Words, Colors, DNA, Signature and Synthetic	-		$O(nlx + nm\log_m(n))$	not estimated

Table 13. Analysis of metric indexing techniques based on hyper-plane partitioning.

**Table 14.** Summary of advantage and disadvantage of metric indexing techniques based on hyperplane partitioning.

Proposition	Refs	Advantages	Disadvantages	
BS-tree	[232]	• Fast k-nn search and orthogonal queries	Requiring linear space	Degradation on large scale
GH-tree	[218]	• Simple partitioning Reduced overlap rate	<ul> <li>Complicated form to manipulate</li> <li>Degeneration of the index</li> <li>High cost search</li> </ul>	
GNAT-tree	[55]	<ul><li>Non-overlapping</li><li>Improve the search</li></ul>	<ul><li>Static and complicated structure</li><li>High computational costs</li></ul>	<ul> <li>More difficult to maintain index balance</li> </ul>
EGNAT-tree	[219]	<ul> <li>Non-overlapping</li> <li>Requires less CPU time than the GNAT-tree</li> </ul>	<ul> <li>Degradation on large scale</li> <li>More difficult to maintain index balance</li> </ul>	
GHB-tree	[236]	Balanced structure		
CD-tree	[237]	Efficient re-construction time	<ul><li>Ineffective in large dimensions</li><li>Ineffective search</li></ul>	• Degradation on large scale
SPB-tree	[238]	<ul> <li>Simple structure</li> <li>Reduce the cost in terms of storage, construction and search</li> <li>Effective similarity search</li> </ul>	• Difficult to parallelize it	More difficult to maintain     index balance

**No Partitioning of Space (Partitioning Data):** This category does not require space partitioning. Among the families that use this type of partitioning (partitioning data), we find essentially the M-tree family. M-tree [241] is a metric tree structure height-balanced allowing incremental updates based on the grouping of dynamic data into balls (or hyperspheres). M-tree stores some data in internal or inner nodes for routing purposes and the remainder is stored in the leaf nodes. M-tree suffers from the problem of overlapping sub-spaces, which increases the number of distance calculations to answer a query [224,242]. Several recent structures share the same principles of the M-tree and Slim-tree [243] is one of them. Slim-tree improves the structure of the M-tree with a new splitting technique based on the minimum spanning tree (MST). Slim-tree also reduces the cost of construction in addition to this, it introduces a post-processing method which reduces overlap and, consequently, the cost of research. The major disadvantage of this algorithm is the ability to generate nodes with few objects and/or empty nodes, which significantly reduces the performance of the index, especially in large spaces [244–246].

The work of Murgante et al. [247] aims to avoid unsatisfactory node partitioning and reduce regional overlap in the M-tree structure [241,248]. The authors proposed a new metric indexing structure called M<sup>X</sup>-tree based on the original M-tree structure.  $M^{X}$ -tree implements the concept of super-nodes inspired by the [131] structure of the X-tree. This structure avoids the unsatisfactory division of nodes, thus reducing the cost of computation and extends it completely to metric space where temporal complexity is reduced to  $O(n^2)$  without setting any parameter. As for the M tree, the temporal complexity reaches  $O(n^3)$ . The authors also add another strategy to the  $M^X$ -tree structure to improve the management of free memory space that is represented in the indexing of tree leaf objects in an internal index [249] through the vantage-point tree (VP-tree) [215]. Due to the symmetry of the metric axioms of metric space, metric indexing techniques such as M-tree and their variances cannot answer to the approximate requests of sub-sequences or subsets. Bachmann [250] propose an improvement on the M-tree structure called SuperM-tree to create a metric indexing structure capable of responding to the approximate requests of sub-sequences or subsets such as searching for a similar partial sequence of a gene, a similar scene in a film, or a similar object in an image. The author introduces a new metric measurement subset space "Metric Subset Space (M; d; v)" to create this structure. It ignores the symmetry of metric axioms and adds a new relationship on object size (for more details on the demonstration of this new space, see article [250]).

The efficiency of the search in M-tree is reduced when the volume is high, thus, Pivoting M-tree (PM-tree) is proposed [251,252] to resolve this problem. PM-tree is a hybrid structure, which combines the "local-pivoting strategies" of M-tree [241] with the "global-pivoting strategies" of LAESA [253]. Recently, Razent et al. [254] presented a new construction algorithm for the two indexing structures M-tree and PM-tree. The objective is to enhance the performance of Knn requests. The construction algorithm is based on storing data once in the tree (M-tree or PM-tree) through the deletion of promoted elements that are stored in the upper level of the leaf nodes during their partitioning. To achieve this idea, the authors use the aggregate nearest query to find the most efficient local pivots that will be promoted during the partitioning of internal nodes. According to the report of the experiments carried out in [254], this algorithm reduces node occupancy, reduces overlap between nodes and increases significantly the performance of search operations in terms of speed compared to the construction algorithm of the M-tree and PM-tree structure.

Navarro et al. [255] proposed the DSC (Dynamic Set of Clusters) structure, a new dynamic metric index structure that reduces memory consumption. DSC is a combination of two new structures proposed in [255]. The first structure is a hierarchical structure called DSAT (Dynamic Spatial Approximation Tree). This structure uses timestamps that indicate the moment when elements were inserted to avoid the reconstruction of the structure after updates as well as in the pruning process of similarity queries [256]. The second structure is a variant of the List of Clusters (LCs) structure called Dynamic List of Clusters (DLCs). DLC is a secondary memory-based structure in which it reduces memory consumption compared to the original LC [257] where the M-tree structure is used as a partitioning technique. DSC is a structure divided into two parts. A part stored in the main memory as DSAT structure and the second part stored in the disk which represents by the DLC structure [255].

Through the MapReduce framework, Chanet et al. [258] proposed two partitioning techniques for joins of metric similarity to balance the load [259]. The first method focuses on the selection of centroids and clustering data in a one-dimensional space through the Space-Filing-Curve (SFC) technique. This technique allows to partition the data in equal size thanks to the high quality of the selected centroids. The second partitioning method based on the Kd-tree structure [158,260], which divides the data after the pivot mapping [258].

Because of missing data generated by different application areas, indexing structures are distorted where the latter produces a bias in the response to the query. To solve this problem, Brinis et al. [261] proposed the Hollow-tree structure, which enables missing

data to be managed without distracting from its structure. Hollow-tree is a metric access method that uses the CFMLI (Complete First and Missing Last Insert) technique to provide a strategy for building metric indices. This strategy consists of indexing all complete data in the first steps to create a coherent structure then insert the elements with the missing values (with NULLS) at the nodes of the sheets. All this is achieved by the ObAD (Observed Attribute Distance) technique, which makes it possible to compare elements with missing values based on distance functions.

Yang et al. in [262] proposed an Asynchronous Metric Distributed System (AMDS) for metric spaces to process metric similarity requests efficiently in a distributed environment. In the proposed system, the authors adapt the technique of pivot mapping, which enables to divide the data uniformly into non-joint fragments and provide load balancing. To reduce computation costs in the process of similarity research, the Minimum Bounding Box (MBB) technique is used. The AMDS system supports large-scale similarity requests in metric spaces simultaneously through synchronous processing based on publication/subscription communication mode. Tables 15 and 16 analyze and compare metric indexing techniques based on data partitioning.

Table 15. Analysis of metric indexing techniques based on data partitioning.

Proposition	Refs	Dataset Type	Data Dimension	Indexing Nature	Complexity (Estimation)	
Toposition	Kers	Dataset Type	Data Dimension	Indexing Nature	Insertion and Deletion	Search
M-tree	[241]	Synthetic data			$O(mn \log_m(n))$	$O(mn\log(n))$
Slim-tree	[243]	Spatial, Face vectors and Text			$O(n^2 \log(n))$	$O(n^2\log(n))$
Slim*-tree	[263]	Image and Spatial			$O(n^2 \log(n))$	$O(\frac{n^2}{d}\log(n))$
MX-tree	[247]	Image, Text	— Multidimensional	Demensie	$O(n^2 \log(n)) + n^2)$	$O(n^2 \log(n))$
SuperM-tree	[250]	Synthetic data	— Multidimensional	Dynamic	not estimated	not estimated
PM-tree	[251,252]	Synthetic data			$O(n(m+l)\log_m(n))$	$O(n^2 log(n))$
DSC	[255]	Vectors, Text and Colors			not estimated	not estimated
SFC & Kd-tree	[258]	Synthetic, Text, DNA and Color			$O(n\log(n))$	$O(kn\log(n))$
Hollow-tree	[261]	Synthetic			not estimated	not estimated

**Table 16.** Summary of advantage and disadvantage of metric indexing techniques based on data partitioning.

Proposition	Refs	Advantages	Disadvantages	
	[241]	Balanced height structure	Problem of overlaps	
M-tree		Reduction of distance calculations	<ul><li>High cost search</li><li>No adapted to highly grouped data</li></ul>	
Slim-tree	[243]	<ul><li>Efficient compared to M-tree</li><li>Reduced overlap rate</li></ul>	The overall computational complexity	-
Slim*-tree	[263]	<ul><li> Reduces the cost of calculation during reconstructing</li><li> Avoids the unsatisfactory division</li></ul>	Reinserting objects is largely costly	-
MX-tree	[247]	<ul><li> Reduces the cost of calculation during reconstructing</li><li> Avoids the unsatisfactory division</li></ul>	• High cost search	<ul> <li>Degradation on large scale</li> </ul>
SuperM-tree	[250]	• Capable of responding to approximate re- quests for subsequences or subsets	<ul><li>Expensive construction</li><li>Evaluates only for research 1-nn</li></ul>	-
PM-tree	[251]	• More efficient similarity search compared to M-tree	<ul> <li>Not support the k-nn search</li> <li>Expensive construction compared to M-tree</li> </ul>	-
DSC	[255]	Reduces memory consumption	High amount of distance calculations	-
SFC & Kd-tree	[258]	<ul> <li>High quality of the selected centroids</li> <li>Effective partitioning</li> <li>Better query performance</li> </ul>	Not support the k-nn search	-
Hollow-tree	[261]	Capable of managing missing data	Lower accuracy in small data	-

At the end of this section, Table 17 presents the indexing techniques and related applications discussed earlier.

Indexing Structure	Application
LSH	<ul><li>Pattern matching</li><li>Recommendation retrieval</li></ul>
	Text processing
	<ul> <li>Natural language processing</li> </ul>
	<ul> <li>Reducing the dimensionality of data</li> <li>Image/Video retrieval</li> </ul>
	Content similarity deployment and discovery
Kernelized LSH	Content-based retrieval
	Speaker search     Image classification
	Image classification
Robust Discrete Spectral Hashin	<ul> <li>Image semantic indexing</li> <li>Image retrieval</li> </ul>
Spectral Hashing	Image retrieval     Detection of maximum distributions for a series of the line line of the line
	<ul> <li>Detection of region-duplication forgery in digital images</li> <li>Fast approximate nearest neighbor</li> </ul>
	Classification
Kernel Based Supervised Hashing	Person re-identification
	• Similarity search
	Image retrieval
Label-regularized Max-margin Partition	Classification for large-scale datasets     Cimilarity loarning for image retrieval and nerson recidentification
Bit-Scalable Deep Hashin	Similarity learning for image retrieval and person re-identification
Asymmetric Deep Supervised Hashing	Image retrieval     Cincilenter second in moduling die Detect
M-tree	<ul> <li>Similarity search in multimedia Dataset</li> <li>Accelerator for database query</li> </ul>
	Recommendation System
	Indexing the music data
	Classification
Slim-tree	Video indexing and similarity search
SFC & Kd-tree	• Data cleaning and data mining
Hollow-tree	Store and retrieve large volumes of complex data
AMDS	<ul> <li>Multimedia retrieval</li> <li>Computational biology</li> </ul>
	Location-based services
VP-tree	Pattern recognition and image processing
	Image indexing and retrieval     Storing neuronal morphology data
	<ul> <li>Storing neuronal morphology data</li> <li>Similarity search on cloud computing</li> </ul>
	Malware detection
	Clustering
mVP-tree	Images retrieval in airport video monitoring systems
MM-tree	• Image retrieval
XM-tree	Web Information Retrieval
Ball-tree	<ul> <li>Face sketch recognition</li> <li>Classification in high dimensions</li> </ul>
	Classification in high dimensions     Clustering and matching for object class recognition
BCCF-tree	Image indexing and retrieval for person re-identification     Indexing to Topport data
GH-tree	Indexing IoT sensor data     Image Search by Content
GNAT-tree	Indexing and similarity search of face-images data
SPB-tree	Multimedia retrieval
טו ד-עלב	Pattern recognition
	Computational biology
X-tree	Image coding     Classification
Kd-tree	Search and synchronization of sensor nodes
R-tree	Classification
	Spatial indexing for the IoT data management
	<ul> <li>Images search and retriever</li> <li>Geographical search</li> </ul>
Hilbert R-tree	Visualization of 3D massive data
	15aaiizaaton of 512 massive aata

 Table 17. Application area of the indexing structures.

#### 6. A Comparative Analysis of Multidimensional Indexing Methods

This section presents several algorithms that were initially proposed for spatial indexing structures. The similarity research applications usually use vectors to describe the data; vectors can be obtained by extracting (domain-specific) features. Using multi-dimensional indexing structures, these feature vectors are indexed, and since they apply a form of spatial indexing, a search tree can be defined to perform similarity (or proximity) queries on all vectors. This section provides an overview of the different methods of multidimensional access developed over the last two decades and compares their performance. The variety of data structures and their experimental performance give a fairly accurate idea of their advantages and disadvantages. However, the performance of a particular data structure depends on many factors such as the hardware used, operating system settings, buffer sizes, page sizes and datasets. Furthermore, performance is usually measured in terms of the number of disk accesses, search time, etc.

However, several researchers have argued that no single method of access has been found to be far superior to all others [62,263–266]. While one experimental result declares a structure to be the final winner, a different experimental result may be the same or inferior. The reason why these comparisons are so difficult is the number of different criteria used to define it as optimal. A summary of the interesting and missing elements of each proposal is presented at the end of the literature review. It includes a synthesis of all the properties of indexing techniques based on the non-division of multidimensional space. It also provides an overview of the use of encompassing geometric forms that allow for a more refined filtering of regions in the search phase.

In the first part, an approach based on the non-partitioning of space was presented. The well-known R-tree technique begins the application of the principle of interlocking shapes with the creation of hierarchically interlocking hyper-rectangles. Unfortunately, this method suffers from the problem of the curse of the dimension: inefficiency in large dimensions. In the same context, the R\*-tree is based on the principle of the reinsertion of objects to minimize the recovery rate between forms. Thus, the R\*-tree proposes to reinsert the saturated page (node) into the same level of the tree before splitting it. In most cases, this reintegration allows to avoid splitting and it ensures a continuous reorganization of the tree. Then, the -tree technique was introduced by creating super knots (refusing to create a hierarchy with too many overlaps and adopting a local strategy of extensive storage). It manages collections much better. However, unfortunately, if the size increases, this technique loses its value. Another approach, the SR-tree, is based on the intersection shape between rectangles and spheres. The problem with this technique is the complexity of the encompassing forms, which increases the cost of insertion operations and searches.

Furthermore, another type of approach was introduced, based on the partitioning of multidimensional space, such as the kD-tree. The principle of spatial partitioning eliminates the problem of overlapping shapes. In this type of strategy, a problem exists when a demand point is near the boundary between two regions. Therefore, it is necessary to visit all neighbouring regions. On the other hand, the procedure for splitting a saturated page does not depend on the spatial distribution of the data.

For more details, recall Figure 8 which presents a taxonomy, Tables 7–10 and 17 which provide an in-depth analysis, summarize the advantages and disadvantages, and application areas of multidimensional indexing techniques.

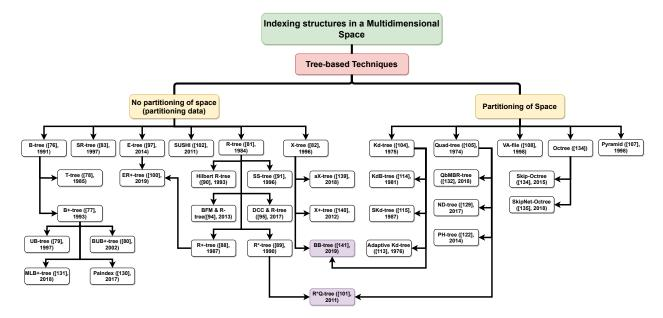


Figure 8. Taxonomy of tree-based indexing techniques.

#### 7. A Comparative Analysis of Metric Access Methods

This section presents an overview of the advantages and disadvantages of metric access methods. Based on both approaches, partitioning and non-partitioning, a short taxonomy can be introduced [222,267,268] divided in two categories.

The first category does not use space partitioning, therefore, the family of the Mtree [53] generates a balanced incremental index. However, it suffers from the problem of overlap. An optimized version was proposed in [269]; this approach is the slim tree, which is based on the reorganization of the index to reduce overlap. Its disadvantage is the need to reinsert objects, which is costly.

As for the second category, it is based on the partitioning of space and two subapproaches are provided: the first uses ball partitioning, such as VP tree [2], MVP tree [263], etc.; the other approach uses hyper plane partitioning, such as GH tree [219], GNAT [246], etc. The VP tree is based on sharing using balls. The MVP tree is a generalization of the VP tree. The nodes of the MVP tree are divided into quantiles. The CD tree [237] is a type of index based on hyperplane partitioning. It has proven its effectiveness for a limited number of dimensions.

Recently, a new technique has emerged MM tree [270,271], that also utilizes the partitioning by balls. An extension of this technique has been extended: the onion tree [3]. The objective is to separate the last region to generate successive enlargements, however, the problem is not fully resolved.

For more details, recall Figure 9 which presents a taxonomy, Tables 11–17 which provide an in-depth analysis, summarize the advantages and disadvantages, and application areas of metric indexing techniques.

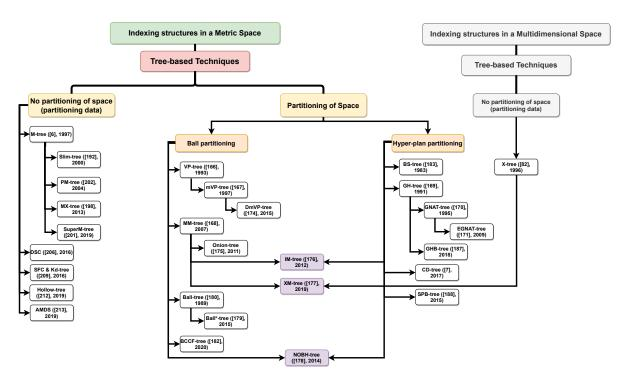


Figure 9. Taxonomy of tree-based indexing techniques in metric space.

### 8. Open Research Challenges

This review presented an overview of current indexing techniques and examined their advantages and disadvantages with respect to the large-scale perspectives of IOT data. In particular, the relevance of current indexing techniques for resolving deformities and responding to requirements was studied in detail. However, current indexing techniques still face some challenges. Therefore, in addition to the issues discussed above, several open problems are summarized in the following. At the end of the section, we summarize the most important future research directions for such challenges in Table 18.

Table 18.	Summaries	of open	challenges and	l future	directions.

	Open Research Challenges	Future Research Directions	
IoT Data Aggregation for 5G Data Indexing	<ul><li>Reduced bandwidth</li><li>Increased energy consumption</li></ul>	<ul> <li>Energy-balanced solution for cluster-based solution</li> <li>Development of future/5G networks</li> </ul>	
	Network congestion	<ul> <li>Data networking solution based on emerging tech- nologies (NFV, SDN, etc.)</li> </ul>	
	Network saturation		
Blockchain Data Indexing	<ul> <li>Centralized data storage</li> <li>Degradation of memory usage and block validation in IoT networks</li> </ul>	Towards user-friendly Blockchain Data Indexing	
Security and Privacy for 5G Data Indexing	• No effective and confidential indexing of 5G data	<ul> <li>Design an indexation protocol for achieving privacy-preserving priority classification on 5G Data</li> <li>Enhance trust management for 5G networks via data indexing</li> <li>Secure the indexing approaches in 5G data indexing</li> </ul>	
Distributed Indexing for large-scale data	• The need for robustness, reliability, scalability, trans- ferability and self-adaptation	• Distribute and balance system load across emerging IoT paradigms	
	• Reduce network bandwidth usage, overall cost and efficiency	Towards multi-level indexing	
IoT Data Representation in the Edge computing	• The different representations of IoT data and their damage in the processing and analysis of indexing structures	• Standard or unified architecture to provide connectiv- ity to IoT devices, especially in the case of large-scale indexing	
Indexing Software Processes	Secure data during transmission	<ul> <li>Store encrypted data</li> <li>Analytical queries on encrypted Spatio-temporal data</li> </ul>	

#### 8.1. IoT Data Collection and Aggregation for 5G Data Indexing

Good quality data may increase the efficiency of data indexing. Therefore, data aggregation and corresponding incentives to increase data quality should be established. In the literature, several studies concentrate on data aggregation. In [272], Chen et al. introduce the first distributed aggregation technique for duty-cycle wireless sensor networks, and Zhuo et al. [273] describe a tripartite architecture for Mobile Crowdsensing (MCS) with fast data aggregation. Haiming et al. in [274] introduce a novel MCS system architecture that integrates a data aggregation and perturbation mechanism, and in [275], the authors suggest a payment mechanism that dramatically enhances the data quality in the MCS system. However, data aggregation issues, on the other hand, get more difficult as the number of data sources grows, necessitating more storage and computing capacity [276]. In addition, the expansion of the amount of digital data can result in reduced bandwidth, increased power consumption, and/or congestion imposed on the network, ultimately leading to network saturation due to a large amount of data being transmitted simultaneously over the network [49,277].

There are some new approaches such as cluster-based data aggregation algorithm for WSNs, but it's still ineffective because of their weak points like the problem of unbalanced energy dissipation [278]. With the development of future/5G networks and other emerging technologies such as Network Function Virtualization (NFV), the question that could be asked is, are these emerging technologies capable of developing improved and more energy-efficient approaches and improving the efficiency of data aggregation on IoT networks?

#### 8.2. Blockchain Data Indexing

As cited in [279], blockchain technology can be applied effectively in almost all areas of IoT. Copies of the blockchain network ledger must be synchronized between all IoT entities, which could seriously affect memory usage and the effects of block validation, especially with the use of IoT networks. Consequently, the indexing of data in the block chain that supports decentralized storage becomes a difficult issue. In addition, indexing management has a significant role to play in improving the capabilities and efficiency of block chains for IoT. Therefore, the indexing of block chain data should be as user-friendly as possible.

#### 8.3. Security and Privacy for 5G Data Indexing

Several factors such as the hardware used, operating system settings, buffer sizes, page sizes, and datasets affect the performance of a particular data structure in indexing 5G data. Therefore, since the real identity of the data could potentially be disclosed in 5G data indexing, critical security questions can be identified as follows:

- How to achieve efficient and privacy-preserving 5G data indexing?
- How to design an indexation protocol for achieving privacy-preserving priority classification on 5G Data?
- How to enhance trust management for 5G networks via data indexing in the era of big data?
- How to secure the multidimensional approaches in 5G data indexing (e.g., Pyramid, VA-file, *k*D-tree, X-tree, SR-tree, R\*-tree, and R-tree)?

#### 8.4. Distributed Indexing for Large-Scale Data

With the rapid development of IoT sensors, the requirements for robustness, reliability, scalability, transferability, and self-adaptation are higher. With the new computing paradigms that have emerged in the IoT arena (Cloud, Fog, Edge, Mist computing), distributed indexing systems offer a promising solution to solve the problem of search and discovery in Big IoT data. The latter consists of distributing the system load over the different layers of the system (from the sensor to the data center) through the different emerging paradigms. For the latter solution, several issues must be taken into account to create an efficient indexing structure:

- Is it possible to implement the structure at multiple levels?
- How to partition the indexing system load between these levels?
- To reduce the use of network bandwidth, overall cost, and efficiency, how to select the partition and the steps to be performed?

#### 8.5. IoT Data Representation in the Edge Computing

It is important to note that the representation of the data in the IoT is different and that it can be stored in different formats [280]. The characteristics of the data in the edge computing of data collected from various IoT resources could cause serious damage when processing and analyzing the different IoT data models and structures. Therefore, the principal question that could arise is how to propose a standard or unified architecture to provide connectivity to IoT devices, especially in the case of large-scale indexing.

#### 8.6. Indexing Software Processes

With IoT, big data comes private data, such as user locations and business data. This data must be encrypted on IoT devices before being sent to servers for storage and indexing. Although the data can be secured during transmission, it is usually stored after decryption. This is because every system assumes that only non-malicious users access the system and obtain the IoT data. However, many systems are currently attacked in a way that their private data is accessible. To date, it is best to:

- 1. Store encrypted data without decryption to maintain security.
- 2. To perform queries on encrypted data.

No IoT data analytics system supports queries on encrypted data. We can use analytical queries on encrypted data using existing techniques [281]. Nevertheless, these techniques are not optimal for Spatio-temporal data. The spread of IoT devices and applications has caused the emergence of secure IoT data analysis systems, but they have not yet been studied. There are also research opportunities for analytical queries on encrypted Spatio-temporal data.

#### 9. Summary

The literature discussed in Section 5 presents an overview of the development of the indexing techniques proposed over the two decades. These techniques have been varied according to the nature of the data, the space and the nature of the structure as shown in the proposed taxonomy presented in Figures 6–9. The Tables 2–6, 8, 10, 12, 14 and 16 show that most of the structures studied have strong and weak sides.

The Tables 2–6, show that data independent hash methods are suffering from the high cost of space and time, making them effective for small data with low-dimensions and inefficient for large data with high-dimensions. For satisfactory results with data independent methods, many hash tables or long hash codes are required, which also makes them less effective in practice. Concerning data dependent hash techniques, supervised and semi-supervised hash methods take into account labeling information for training purposes, making them more effective than unsupervised hash methods because of the advantage of explicit semantic information in the data. On the other hand, they are much slower in terms of time/effort due to the higher cost of the training process, unlike unsupervised hash methods, which do not require any labelled data. Our study shows that unsupervised, supervised and semi-supervised hashes need new solutions to solve the problem of optimization to learn hash functions and hash codes mainly when data dimensionality increases. Due to the advantage of the higher power of the representation of the characteristics of the deep network, the deep hash achieves better performance than other hash methods. However, the non-optimal minimization of the quantization error is a major drawback that needs to redress [282,283].

The Bitmap index, in general, is intended for the optimization of search and retrieval of data with low variant, low cardinality and small distinct values (Family, Human, True,

False, etc.) and not for complex data where no particular property related to the nature of the data can be exploited.

The advantages and disadvantages/challenges of data indexing techniques in multidimensional and metric space are summarized in Tables 8, 10, 12, 14 and 16, where all approaches are discussed in Section 5. During the analysis of these indexing techniques, many factors influenced their operational and performance and proved their feasibility in certain applications.

One of the most important of these factors is the degree of data overlap. When distances tend to be very close to each other, objects become almost indistinguishable and cannot be clearly partitioned, which leads to a lot of overlap. A high degree of overlap leads to insufficient research output in terms of time, resources and quality because of the complete analysis of all data. This is confirmed by several researches, among them [229]. A review of all the techniques, showing that the technique that addressed the problem of partition overlap suffered from the overhead problem which influences real-time applications and especially on big data and vice versa.

The second major factor is the hardware. Despite all the advantages offered by the new high-performance computing such as cloud computing, fog computing and other emergence computations, there is not much work in the literature which adapts them. Knowing that It can provide many research opportunities to improve and develop more efficient indexing techniques (hashing, bitmap or tree). Which can take full advantage of the Graphics Processing Unit (GPU), Tensor Processing Unit (TPU) and Central Processing Unit (CPU) [64]. However, this does not mean that improving the performance of indexing structures depends only on increasing storage space and computing power.

At the end of this analysis, it can be concluded that the universal indexing technique that can manage arbitrary datasets has not yet been found and the realisation of this one which satisfies all the constraints and requirements of Big Data indexing mentioned in Section 4 is quasi-impossible.

#### 10. Conclusions

A comprehensive review of the literature was presented in this paper, focusing on the indexing of large IoT data. In addition, an overview of the high requirements for data indexing was presented. The literature on indexing techniques for IoT data was also reviewed, analyzed, compared and classified in depth.

The authors also presented a comparative study of multidimensional indexing methods and a comparative study of metric access methods. Thus, several challenging areas of research can serve as a basis for possible future research directions for the indexing of large IoT data. We hope that this survey will be useful for researchers interested in indexing large IoT data.

Author Contributions: Conceptualization, Z.K., A.-E.B., M.A.F., B.F. and H.S.; methodology, Z.K., A.-E.B., M.A.F., B.F. and H.S.; software, Z.K., A.-E.B., M.A.F., B.F. and H.S.; validation, Z.K., A.-E.B., M.A.F., B.F. and H.S.; trestigation, Z.K., A.-E.B., M.A.F., B.F. and H.S.; investigation, Z.K., A.-E.B., M.A.F., B.F. and H.S.; investigation, Z.K., A.-E.B., M.A.F., B.F. and H.S.; writing—original draft preparation, Z.K., A.-E.B., M.A.F., B.F. and H.S.; writing—review and editing, Z.K., A.-E.B., M.A.F., B.F., H.S., M.A.F., B.F. and H.S.; writing—review and editing, Z.K., A.-E.B., M.A.F., B.F., H.S., M.K., A.A. (Adeel Anjum) and A.A. (Alia Asheralieva); visualization, Z.K., A.-E.B., M.A.F. and B.F.; supervision, Z.K., M.A.F., B.F., H.S., M.K., A.A. (Adeel Anjum) and A.A. (Alia Asheralieva). All authors have read and agreed to the published version of the manuscript.

Funding: This research received no external funding.

Institutional Review Board Statement: Not applicable.

Informed Consent Statement: Not applicable.

Data Availability Statement: Not applicable.

Conflicts of Interest: All authors declare no conflict of interest.

#### References

- 1. Eltabakh, M.Y. Data Organization and Curation in Big Data. In *Handbook of Big Data Technologies;* Springer: Cham, Switzerland, 2017.
- Zierenberg, M.; Schmitt, I. Optimizing the Distance Computation Order of Multi-Feature Similarity Search Indexing. In Proceedings of the Similarity Search and Applications—8th International Conference, SISAP 2015, Glasgow, UK, 12–14 October 2015.
- 3. Gonzaga, A.S.; Cordeiro, R.L.F. The similarity-aware relational division database operator. In *Proceedings of the Symposium on Applied Computing*; ACM: New York, NY, USA, 2017; pp. 913–914.
- Gonzaga, A.S.; Cordeiro, R.L.F. A New Division Operator to Handle Complex Objects in Very Large Relational Datasets. In Proceedings of the 20th International Conference on Extending Database Technology (EDBT), Venice, Italy, 21–24 March 2017; pp. 474–477.
- 5. Karima, B.; Ouarda, Z. Hybrid Metaheuristic for Optimization Job-Shop Scheduling Problem. *Int. J. Inform. Appl. Math.* 2018, 1, 1–9.
- Demchenko, Y.; Grosso, P.; De Laat, C.; Membrey, P. Addressing big data issues in scientific data infrastructure. In Proceedings of the 2013 International conference on collaboration technologies and systems (CTS), San Diego, CA, USA, 20–24 May 2013; pp. 48–55.
- Chen, C.P.; Zhang, C.Y. Data-intensive applications, challenges, techniques and technologies: A survey on Big Data. Inf. Sci. 2014, 275, 314–347. [CrossRef]
- Seddon, J.J.; Currie, W.L. A model for unpacking big data analytics in high-frequency trading. J. Bus. Res. 2017, 70, 300–307. [CrossRef]
- Friha, O.; Ferrag, M.A.; Shu, L.; Nafa, M. A Robust Security Framework based on Blockchain and SDN for Fog Computing enabled Agricultural Internet of Things. In Proceedings of the 2020 International Conference on Internet of Things and Intelligent Applications (ITIA), Zhenjiang, China, 27–29 November 2020; pp. 1–5.
- 10. Yang, X.; Shu, L.; Chen, J.; Ferrag, M.A.; Wu, J.; Nurellari, E.; Huang, K. A Survey on Smart Agriculture: Development Modes, Technologies, and Security and Privacy Challenges. *IEEE/CAA J. Autom. Sin.* 2020, *8*, 273–302. [CrossRef]
- 11. Ferrag, M.A.; Ahmim, A. Security Solutions and Applied Cryptography in Smart Grid Communications; IGI Global: Pennsylvania, PA, USA, 2016.
- 12. Wagner, I.; Eckhoff, D. Technical Privacy Metrics: A Systematic Survey. ACM Comput. Surv. 2018, 51, 1–38. [CrossRef]
- 13. Fei Bua, N.W.B.J.H.L. "Privacy by Design" implementation: Information system engineers' perspective. *Int. J. Inf. Manag.* 2020, 53, 102124.
- 14. Atzori, L.; Iera, A.; Morabito, G. Siot: Giving a social structure to the internet of things. *IEEE Commun. Lett.* **2011**, *15*, 1193–1195. [CrossRef]
- 15. Cauteruccio, F.; Cinelli, L.; Fortino, G.; Savaglio, C.; Terracina, G.; Ursino, D.; Virgili, L. An approach to compute the scope of a social object in a Multi-IoT scenario. *Pervasive Mob. Comput.* **2020**, *67*, 101223. [CrossRef]
- Baldassarre, G.; Giudice, P.L.; Musarella, L.; Ursino, D. A paradigm for the cooperation of objects belonging to different IoTs. In Proceedings of the 22nd International Database Engineering & Applications Symposium, Villa San Giovanni, Italy, 18–20 June 2018; pp. 157–164.
- Ursino, D.; Virgili, L. Humanizing IoT: Defining the profile and the reliability of a thing in a multi-IoT scenario. In *Toward Social Internet of Things (SIoT): Enabling Technologies, Architectures and Applications;* Springer: Berlin/Heidelberg, Germany, 2020; pp. 51–76.
- 18. Baldassarre, G.; Giudice, P.L.; Musarella, L.; Ursino, D. The MIoT paradigm: Main features and an "ad hoc" crawler. *Future Gener. Comput. Syst.* **2019**, *92*, 29–42. [CrossRef]
- 19. Mukherjee, M.; Matam, R.; Shu, L.; Maglaras, L.; Ferrag, M.A.; Choudhury, N.; Kumar, V. Security and privacy in fog computing: Challenges. *IEEE Access* 2017, *5*, 19293–19304. [CrossRef]
- Xie, J.; Qian, C.; Guo, D.; Wang, M.; Shi, S.; Chen, H. Efficient indexing mechanism for unstructured data sharing systems in edge computing. In Proceedings of the IEEE INFOCOM 2019-IEEE Conference on Computer Communications, Paris, France, 29 April–2 May 2019; pp. 820–828.
- Wang, C.; Xie, M.; Bhowmick, S.S.; Choi, B.; Xiao, X.; Zhou, S. An indexing framework for efficient visual exploratory subgraph search in graph databases. In Proceedings of the 2019 IEEE 35th International Conference on Data Engineering (ICDE), Macao, China, 8–11 April 2019; pp. 1666–1669.
- 22. Sunhare, P.; Chowdhary, R.R.; Chattopadhyay, M.K. Internet of things and data mining: An application oriented survey. J. King Saud Univ. Comput. Inf. Sci. 2020. [CrossRef]
- 23. Busany, N.; van der Aa, H.; Senderovich, A.; Gal, A.; Weidlich, M. Interval-Based Queries over Lossy IoT Event Streams. *ACM Trans. Data Sci.* **2020**, *1*, 1–27. [CrossRef]
- 24. Lv, z.; Kumar Singh, A. Big Data Analysis of Internet of Things System. ACM Trans. Internet Technol. 2021, 21, 1–15. [CrossRef]
- Schmeißer, S.; Schiele, G. CoSense: The Collaborative Sensing Middleware for the Internet-of-Things. *ACM/IMS Trans. Data Sci.* 2021, 1, 1–21. [CrossRef]
- 26. Pattar, S.; Buyya, R.; Venugopal, K.R.; Iyengar, S.S.; Patnaik, L.M. Searching for the IoT Resources: Fundamentals, Requirements, Comprehensive Review, and Future Directions. *IEEE Commun. Surv. Tutor.* **2018**, *20*, 2101–2132. [CrossRef]

- 27. Mohammadi, M.; Al-Fuqaha, A.; Sorour, S.; Guizani, M. Deep Learning for IoT Big Data and Streaming Analytics: A Survey. *IEEE Commun. Surv. Tutor.* **2018**, *20*, 2923–2960. [CrossRef]
- Saha, A.K.; Kumar, A.; Tyagi, V.; Das, S. Big Data and Internet of Things: A Survey. In Proceedings of the 2018 International Conference on Advances in Computing, Communication Control and Networking (ICACCCN), Greater Noida, India, 12–13 October 2018; pp. 150–156. [CrossRef]
- Shadroo, S.; Rahmani, A.M. Systematic survey of big data and data mining in internet of things. *Comput. Netw.* 2018, 139, 19–47. [CrossRef]
- Ettiyan, R.; Geetha, V. A Survey of Health Care Monitoring System for Maternity Women Using Internet-of-Things. In Proceedings of the 2020 3rd International Conference on Intelligent Sustainable Systems (ICISS), Coimbatore, India, 3–5 December 2020; pp. 1290–1296. [CrossRef]
- Eceiza, M.; Flores, J.L.; Iturbe, M. Fuzzing the Internet of Things: A Review on the Techniques and Challenges for Efficient Vulnerability Discovery in Embedded Systems. *IEEE Internet Things J.* 2021, *8*, 10390–10411. [CrossRef]
- Li, W. A Comprehensive Survey on Machine Learning-Based Big Data Analytics for IoT-Enabled Smart Healthcare System. *Mob. Netw. Appl.* 2021, 26, 234–252. [CrossRef]
- 33. Ji, B.; Wang, Y.; Song, K.; Li, C.; Wen, H.; Menon, V.G.; Mumtaz, S. A Survey of Computational Intelligence for 6G: Key Technologies, Applications and Trends. *IEEE Trans. Ind. Inform.* **2021**, *17*, 7145–7154. [CrossRef]
- Shah, S.D.A.; Gregory, M.A.; Li, S. Cloud-Native Network Slicing Using Software Defined Networking Based Multi-Access Edge Computing: A Survey. *IEEE Access* 2021, 9, 10903–10924. [CrossRef]
- 35. Amin, S.U.; Hossain, M.S. Edge Intelligence and Internet of Things in Healthcare: A Survey. IEEE Access 2021, 9, 45–59. [CrossRef]
- 36. Chegini, H.; Naha, R.K.; Mahanti, A.; Thulasiraman, P. Process Automation in an IoT–Fog–Cloud Ecosystem: A Survey and Taxonomy. *IoT* **2021**, *2*, 92–118. [CrossRef]
- Nahar, S.; Zhong, T.; Monday, H.N.; Mills, M.O.; Nneji, G.U.; Abubakar, H.S. A Survey on Data Stream Mining Towards the Internet of Things Application. In Proceedings of the 4th Technology Innovation Management and Engineering Science International Conference (TIMES-iCON), Bangkok, Thailand, 11–13 December 2019.
- 38. Marjani, M. Big IoT Data Analytics: Architecture, Opportunities, and Open Research Challenges. IEEE Access 2017, 5, 5247–5261.
- Ferrag, M.A.; Kouahla, Z.; Seridi, H.; Kurulay, M. Big IoT Data Indexing: Architecture, Techniques and Open Research Challenges. In Proceedings of the 2019 International Conference on Networking and Advanced Systems (ICNAS), Annaba, Algeria, 26–27 June 2019; pp. 1–6.
- 40. Plageras, A.P.; Psannis, K.E.; Stergiou, C.; Wang, H.; Gupta, B.B. Efficient IoT-based sensor BIG Data collection–processing and analysis in smart buildings. *Future Gener. Comput. Syst.* **2018**, *82*, 349–357. [CrossRef]
- Luong, N.C.; Hoang, D.T.; Wang, P.; Niyato, D.; Kim, D.I.; Han, Z. Data collection and wireless communication in Internet of Things (IoT) using economic analysis and pricing models: A survey. *IEEE Commun. Surv. Tutor.* 2016, 18, 2546–2590. [CrossRef]
- 42. Lu, Y.; Misra, A.; Wu, H. Smartphone sensing meets transport data: A collaborative framework for transportation service analytics. *IEEE Trans. Mob. Comput.* 2017, 17, 945–960. [CrossRef]
- 43. Huang, D.Y.; Apthorpe, N.; Li, F.; Acar, G.; Feamster, N. IoT Inspector: Crowdsourcing Labeled Network Traffic from Smart Home Devices at Scale. *Proc. ACM Interact. Mob. Wearable Ubiquitous Technol.* **2020**, *4*, 1–21. [CrossRef]
- 44. Dinh, L.T.N.; Karmakar, G.; Kamruzzaman, J. A survey on context awareness in big data analytics for business applications. *Knowl. Inf. Syst.* **2020**, *62*, 3387–3415. [CrossRef]
- 45. Abbasi, A.; Sarker, S.; Chiang, R.H. Big data research in information systems: Toward an inclusive research agenda. *J. Assoc. Inf. Syst.* **2016**, *17*, 3. [CrossRef]
- Canbay, Y.; Sağıroğlu, S. Big data anonymization with spark. In Proceedings of the 2017 International Conference on Computer Science and Engineering (UBMK), Antalya, Turkey, 5–8 October 2017; pp. 833–838.
- 47. Omollo, R.; Alago, S. Data modeling techniques used for big data in enterprise networks. *Int. J. Adv. Technol. Eng. Explor.* 2020, 7, 79–92. [CrossRef]
- 48. Niculescu, V. On the Impact of High Performance Computing in Big Data Analytics for Medicine. *Appl. Med. Inform.* **2020**, 42, 9–18.
- 49. Benrazek, A.E.; Farou, B.; Kurulay, M. Efficient Camera Clustering Method Based on Overlapping FoVs for WMSNs. *Int. J. Inform. Appl. Math.* **2019**, *1*, 10–23.
- Bolettieri, P.; Falchi, F.; Lucchese, C.; Mass, Y.; Perego, R.; Rabitti, F.; Shmueli-Scheuer, M. Searching 100M Images by Content Similarity. In Proceedings of the 5th Italian Research Conference on Digital Library Systems (IRCD), Modena, Italy, 26–27 January 2009; pp. 88–99.
- Batko, M.; Novak, D.; Falchi, F.; Zezula, P. On scalability of the similarity search in the world of peers. In Proceedings of the 1st International Conference on Scalable Information Systems (InfoScale); ACM Press: Hong Kong, China, 2006; pp. 20–31.
- Smeulders, A.; Worring, M.; Santini, S.; Gupta, A.; Jain, R. Content based image retrieval at the end of the early years. *IEEE Trans. Pattern Anal. Mach. Intell.* 2000, 22, 1349–1380. [CrossRef]
- 53. Bozkaya, T.; Özsoyoglu, M. Indexing large metric spaces for similarity search queries. *ACM Trans. Database Syst.* **1999**, 24, 361–404. [CrossRef]
- 54. Baral, C.; Gonzalez, G.; Son, T. Conceptual Modeling and Querying in Multimedia Databases. *Multimed. Tools Appl.* **1998**, *7*, 37–66. [CrossRef]

- 55. Brin, S. Near neighbor search in large metric spaces. In Proceedings of the 21th International Conference on Very Large Data Bases (VLDB 1995), Zurich, Switzerland, 11–15 September 1995.
- 56. Indyk, P.; Motwani, R. Approximate nearest neighbors: Towards removing the curse of dimensionality. In Proceedings of the Thirtieth Annual ACM Symposium on Theory of Computing, Dallas, TX, USA, 24–26 May 1998; pp. 604–613.
- 57. Har-Peled, S.; Indyk, P.; Motwani, R. Approximate nearest neighbor: Towards removing the curse of dimensionality. *Theory Comput.* **2012**, *8*, 321–350. [CrossRef]
- 58. Zineddine, K.; Ferrag, M.A.; Anjum, A. Indexing multimedia data with an extension of binary tree–Image search by content. *Int. J. Inform. Appl. Math.* **2021**, *1*, 54–63.
- 59. Özsu, M.T.; Valudriez, P. Principles of Distributed Database Systems; Prentice-Hall: Hoboken, NJ, USA, 1991; 562p.
- 60. Navarro, G. Searching in metric spaces by spatial approximation. VLDB J. 2002, 11, 28–46. [CrossRef]
- 61. Chavez, E.; Navarro, G.; Marroquin, J.L.; Baeza-Yates, R. Searching in Metric Spaces. *ACM Comput. Surv.* 2001, *33*, 273–321. [CrossRef]
- Pagh, R.; Silvestri, F.; Sivertsen, J.; Skala, M. Approximate Furthest Neighbor in High Dimensions. In Proceedings of the Similarity Search and Applications–8th International Conference, SISAP 2015, Glasgow, UK, 12–14 October 2015.
- 63. Wang, J.; Shen, H.T.; Song, J.; Ji, J. Hashing for similarity search: A survey. *arXiv* **2014**, arXiv:1408.2927.
- Desai, M.; Mehta, R.G.; Rana, D.P. A Survey on Techniques for Indexing and Hashing in Big Data. In Proceedings of the 2018 4th International Conference on Computing Communication and Automation (ICCCA), Greater Noida, India, 14–15 December 2018; pp. 1–6.
- 65. Nashipudimath, M.M.; Shinde, S.K. Indexing in Big Data. In *Computing, Communication and Signal Processing*; Springer: Berlin/Heidelberg, Germany, 2019; pp. 133–142.
- Shang, L.; Yang, L.; Wang, F.; Chan, K.P.; Hua, X.S. Real-time large scale near-duplicate web video retrieval. In Proceedings of the 18th ACM International Conference on Multimedia, Virtual, 25–29 October 2010; pp. 531–540.
- 67. Gionis, A.; Indyk, P.; Motwani, R. Similarity search in high dimensions via hashing. In Proceedings of the 25th International Conference on Very Large Data Bases (VLDB), Scotland, UK, 7–10 September 1999; Volume 99, pp. 518–529.
- 68. Wang, J.; Liu, W.; Kumar, S.; Chang, S.F. Learning to hash for indexing big data—A survey. Proc. IEEE 2015, 104, 34–57. [CrossRef]
- Lv, Q.; Josephson, W.; Wang, Z.; Charikar, M.; Li, K. Multi-probe LSH: Efficient indexing for high-dimensional similarity search. In Proceedings of the 33rd international conference on Very large data bases. VLDB Endowment, Vienna, Austria, 23–27 September 2007; pp. 950–961.
- Dong, W.; Wang, Z.; Josephson, W.; Charikar, M.; Li, K. Modeling LSH for performance tuning. In Proceedings of the 17th ACM Conference on Information and Knowledge Management, Napa Valley, CA, USA, 26–30 October 2008; pp. 669–678.
- Satuluri, V.; Parthasarathy, S. Bayesian locality sensitive hashing for fast similarity search. Proc. Vldb Endow. 2012, 5, 430–441. [CrossRef]
- 72. Shakhnarovich, G. Learning Task-Specific Similarity. Ph.D. Thesis, Massachusetts Institute of Technology, Cambridge, MA, USA, 2005.
- 73. Ji, J.; Li, J.; Yan, S.; Zhang, B.; Tian, Q. Super-bit locality-sensitive hashing. In *Advances in Neural Information Processing Systems*; Springer: Berlin/Heidelberg, Germany, 2012; pp. 108–116.
- Mu, Y.; Yan, S. Non-metric locality-sensitive hashing. In Proceedings of the Twenty-Fourth AAAI Conference on Artificial Intelligence, Atlanta, GE, USA, 11–15 July 2010.
- 75. Kulis, B.; Grauman, K. Kernelized locality-sensitive hashing for scalable image search. In Proceedings of the 2009 IEEE 12th International Conference on Computer Vision, Kyoto, Japan, 29 September–2 October 2009; Volume 9, pp. 2130–2137.
- Shrivastava, A.; Li, P. Asymmetric LSH (ALSH) for sublinear time maximum inner product search (MIPS). In Advances in Neural Information Processing Systems; Spinger: Berlin/Heidelberg, Germany, 2014; pp. 2321–2329.
- 77. Li, Z.; Zhang, X.; Müller, H.; Zhang, S. Large-scale retrieval for medical image analytics: A comprehensive review. *Med. Image Anal.* **2018**, *43*, 66–84. [CrossRef]
- 78. Weiss, Y.; Torralba, A.; Fergus, R. Spectral hashing. In *Advances in Neural Information Processing Systems*; Spinger: Berlin/Heidelberg, Germany, 2009; pp. 1753–1760.
- Jiang, Q.Y.; Li, W.J. Scalable graph hashing with feature transformation. In Proceedings of the Twenty-Fourth International Joint Conference on Artificial Intelligence, Buenos Aires, Argentina, 25–31 July 2015.
- 80. Liu, W.; Mu, C.; Kumar, S.; Chang, S.F. Discrete graph hashing. In *Advances in Neural Information Processing Systems*; Spinger: Berlin/Heidelberg, Germany, 2014; pp. 3419–3427.
- 81. Shi, X.; Xing, F.; Xu, K.; Sapkota, M.; Yang, L. Asymmetric discrete graph hashing. In Proceedings of the Thirty-First AAAI Conference on Artificial Intelligence, San Francisco, CA, USA, 4–9 February 2017.
- Tian, L.; Fan, C.; Ming, Y. Learning spherical hashing based binary codes for face recognition. *Multimed. Tools Appl.* 2017, 76, 13271–13299. [CrossRef]
- 83. Heo, J.P.; Lee, Y.; He, J.; Chang, S.F.; Yoon, S.E. Spherical hashing. In Proceedings of the 2012 IEEE Conference on Computer Vision and Pattern Recognition, Washington, DC, USA, 16–21 June 2012; pp. 2957–2964.
- Liu, X.; Mu, Y.; Zhang, D.; Lang, B.; Li, X. Large-scale unsupervised hashing with shared structure learning. *IEEE Trans. Cybern.* 2014, 45, 1811–1822. [CrossRef]

- 85. Shen, F.; Shen, C.; Shi, Q.; Van Den Hengel, A.; Tang, Z. Inductive hashing on manifolds. In Proceedings of the IEEE Conference on Computer Vision and Pattern Recognition, Portland, OR, USA, 23–28 June 2013; pp. 1562–1569.
- Irie, G.; Li, Z.; Wu, X.M.; Chang, S.F. Locally linear hashing for extracting non-linear manifolds. In Proceedings of the IEEE Conference on Computer Vision and Pattern Recognition, Columbus, OH, USA, 23–28 June 2014; pp. 2115–2122.
- Xie, L.; Shen, J.; Han, J.; Zhu, L.; Shao, L. Dynamic multi-view hashing for online image retrieval. In Proceedings of the International Joint Conference on Artificial Intelligence (IJCAI), Melbourne, Australia, 19–25 August 2017; Volume 437, pp. 3133– 3139.
- Lu, X.; Zhu, L.; Cheng, Z.; Li, J.; Nie, X.; Zhang, H. Flexible Online Multi-modal Hashing for Large-scale Multimedia Retrieval. In Proceedings of the 27th ACM International Conference on Multimedia, Nice, France, 21–25 October 2019; pp. 1129–1137.
- Yang, Y.; Shen, F.; Shen, H.T.; Li, H.; Li, X. Robust discrete spectral hashing for large-scale image semantic indexing. *IEEE Trans. Big Data* 2015, 1, 162–171. [CrossRef]
- Mourão, A.; Magalhães, J. Towards Cloud Distributed Image Indexing by Sparse Hashing. In Proceedings of the 2019 on International Conference on Multimedia Retrieval, Ottawa, ON, Canada, 10–13 June 2019; pp. 288–296.
- Lin, G.; Shen, C.; Shi, Q.; Van den Hengel, A.; Suter, D. Fast supervised hashing with decision trees for high-dimensional data. In Proceedings of the IEEE Conference on Computer Vision and Pattern Recognition, Columbus, OH, USA, 23–28 June 2014; pp. 1963–1970.
- 92. Xia, R.; Pan, Y.; Lai, H.; Liu, C.; Yan, S. Supervised hashing for image retrieval via image representation learning. In Proceedings of the Twenty-Eighth AAAI Conference on Artificial Intelligence, Québec City, QC, Canada, 27–31 July 2014.
- Kraska, T.; Beutel, A.; Chi, E.H.; Dean, J.; Polyzotis, N. The case for learned index structures. In Proceedings of the 2018 International Conference on Management of Data, Houston, TX, USA, 10–15 June 2018; pp. 489–504.
- Beutel, A.; Kraska, T.; Chi, E.; Dean, J.; Polyzotis, N. A Machine Learning Approach to Databases Indexes. In Proceedings of the ML Systems Workshop at NIPS 2017, Long Beach, CA, USA, 8 December 2017
- Patel, F.S.; Kasat, D. Hashing based indexing techniques for content based image retrieval: A survey. In Proceedings of the 2017 International Conference on Innovative Mechanisms for Industry Applications (ICIMIA), Bengaluru, India, 21–23 February 2017; pp. 279–283.
- Liu, W.; Wang, J.; Ji, R.; Jiang, Y.G.; Chang, S.F. Supervised hashing with kernels. In Proceedings of the 2012 IEEE Conference on Computer Vision and Pattern Recognition, Washington, DC, USA, 16–21 June 2012; pp. 2074–2081.
- 97. Strecha, C.; Bronstein, A.; Bronstein, M.; Fua, P. LDAHash: Improved matching with smaller descriptors. *IEEE Trans. Pattern Anal. Mach. Intell.* **2011**, *34*, 66–78. [CrossRef]
- Shen, F.; Shen, C.; Liu, W.; Tao Shen, H. Supervised discrete hashing. In Proceedings of the IEEE Conference on Computer Vision and Pattern Recognition, Boston, MA, USA, 7–12 June 2015; pp. 37–45.
- Norouzi, M.; Blei, D.M. Minimal loss hashing for compact binary codes. In Proceedings of the 28th International Conference on Machine Learning (ICML-11), Bellevue, WA, USA, 28 June–2 July 2011; pp. 353–360.
- Gui, J.; Liu, T.; Sun, Z.; Tao, D.; Tan, T. Fast supervised discrete hashing. *IEEE Trans. Pattern Anal. Mach. Intell.* 2017, 40, 490–496. [CrossRef]
- 101. Kang, W.C.; Li, W.J.; Zhou, Z.H. Column sampling based discrete supervised hashing. In Proceedings of the Thirtieth AAAI Conference on Artificial Intelligence, Phoenix, AZ, USA, 12–17 February 2016.
- Wang, J.; Kumar, S.; Chang, S.F. Semi-supervised hashing for large-scale search. *IEEE Trans. Pattern Anal. Mach. Intell.* 2012, 34, 2393–2406. [CrossRef]
- 103. Wang, J.; Kumar, S.; Chang, S.F. Sequential projection learning for hashing with compact codes. In Proceedings of the 27th International Conference on Machine Learning, Haifa, Israel, 21–24 June 2010.
- Mu, Y.; Shen, J.; Yan, S. Weakly-supervised hashing in kernel space. In Proceedings of the 2010 IEEE Computer Society Conference on Computer Vision and Pattern Recognition, San Francisco, CA, USA, 13–18 June 2010; pp. 3344–3351.
- Kim, S.; Choi, S. Semi-supervised discriminant hashing. In Proceedings of the 2011 IEEE 11th International Conference on Data Mining, Vancouver, BC, Canada, 11 December 2011; pp. 1122–1127.
- 106. Wu, C.; Zhu, J.; Cai, D.; Chen, C.; Bu, J. Semi-supervised nonlinear hashing using bootstrap sequential projection learning. *IEEE Trans. Knowl. Data Eng.* 2012, 25, 1380–1393. [CrossRef]
- 107. Zhang, L.; Zhang, Y.; Tang, J.; Gu, X.; Li, J.; Tian, Q. Topology preserving hashing for similarity search. In Proceedings of the 21st ACM International Conference on Multimedia, Barcelona, Spain, 21–25 October 2013; pp. 123–132.
- 108. Zhang, L.; Zhang, Y.; Gu, X.; Tang, J.; Tian, Q. Scalable similarity search with topology preserving hashing. *IEEE Trans. Image Process.* **2014**, *23*, 3025–3039. [CrossRef]
- Zhang, C.; Zheng, W.S. Semi-supervised multi-view discrete hashing for fast image search. *IEEE Trans. Image Process.* 2017, 26, 2604–2617. [CrossRef]
- 110. Hu, W.; Huang, Y.; Wei, L.; Zhang, F.; Li, H. Deep convolutional neural networks for hyperspectral image classification. *J. Sens.* **2015**, 2015. [CrossRef]
- Lakshmanaprabu, S.; Mohanty, S.N.; Shankar, K.; Arunkumar, N.; Ramirez, G. Optimal deep learning model for classification of lung cancer on CT images. *Future Gener. Comput. Syst.* 2019, 92, 374–382.
- 112. Liu, L.; Ouyang, W.; Wang, X.; Fieguth, P.; Chen, J.; Liu, X.; Pietikäinen, M. Deep learning for generic object detection: A survey. *arXiv* 2018, arXiv:1809.02165.

- Han, J.; Zhang, D.; Cheng, G.; Liu, N.; Xu, D. Advanced deep-learning techniques for salient and category-specific object detection: A survey. *IEEE Signal Process. Mag.* 2018, 35, 84–100. [CrossRef]
- 114. Xu, J.; Wang, P.; Tian, G.; Xu, B.; Zhao, J.; Wang, F.; Hao, H. Convolutional neural networks for text hashing. In Proceedings of the Twenty-Fourth International Joint Conference on Artificial Intelligence, Buenos Aires, Argentina, 25–31 July 2015.
- 115. Lai, H.; Pan, Y.; Liu, Y.; Yan, S. Simultaneous feature learning and hash coding with deep neural networks. In Proceedings of the IEEE Conference on Computer Vision and Pattern Recognition, Boston, MA, USA, 7–12 July 2015; pp. 3270–3278.
- 116. Zhang, R.; Lin, L.; Zhang, R.; Zuo, W.; Zhang, L. Bit-scalable deep hashing with regularized similarity learning for image retrieval and person re-identification. *IEEE Trans. Image Process.* **2015**, *24*, 4766–4779. [CrossRef] [PubMed]
- 117. Jiang, Q.Y.; Li, W.J. Asymmetric Deep Supervised Hashing. arXiv 2017, arXiv:1707.08325.
- He, K.; Cakir, F.; Adel Bargal, S.; Sclaroff, S. Hashing as tie-aware learning to rank. In Proceedings of the IEEE Conference on Computer Vision and Pattern Recognition, Salt Lake City, UT, USA, 18–23 June 2018; pp. 4023–4032.
- 119. Li, W.J.; Wang, S.; Kang, W.C. Feature learning based deep supervised hashing with pairwise labels. arXiv 2015, arXiv:1511.03855.
- 120. Cakir, F.; He, K.; Bargal, S.A.; Sclaroff, S. Hashing with mutual information. *IEEE Trans. Pattern Anal. Mach. Intell.* **2019**, *41*, 2424–2437. [CrossRef]
- Wang, S.; Li, C.; Shen, H. Equivalent Continuous Formulation of General Hashing Problem. *IEEE Trans. Cybern.* 2019, 51, 4089–4099. [CrossRef]
- 122. Chi, L.; Zhu, X. Hashing techniques: A survey and taxonomy. ACM Comput. Surv. 2017, 50, 11. [CrossRef]
- Li, P.; Zhu, X.; Zhang, X.; Ren, P.; Wang, L. Hash Code Reconstruction for Fast Similarity Search. *IEEE Signal Process. Lett.* 2019, 26, 695–699. [CrossRef]
- 124. Weber, R.; Blott, S. An Approximation Based Data Structure for Similarity Search; Technical Report; Eidgenössische Technische Hochschule Zürich: Zurich, Switzerland, 1997.
- 125. Srinivasan, V.; Carey, M.J. Performance of B-tree concurrency control algorithms. In Proceedings of the 1991 ACM SIGMOD International Conference on management of Data, Denver, CO, USA, 29–31 May 1991; pp. 416–425.
- 126. Srinivasan, V.; Carey, M.J. Performance of B+ tree concurrency control algorithms. VLDB J. 1993, 2, 361–406. [CrossRef]
- Lehman, T.J.; Carey, M.J. A Study of Index Structures for Main Memory Database Management Systems; Technical Report; University of Wisconsin-Madison Department of Computer Sciences: Madison, WI, USA, 1985.
- 128. Bayer, R. The universal B-tree for multidimensional indexing: General concepts. In Proceedings of the International Conference on Worldwide Computing and Its Applications, Tsukuba, Japan, 10–11 March 1997; pp. 198–209.
- 129. Fenk, R. The BUB-tree. In Proceedings of the VLDB'02, 28th International Conference on Very Large Data Bases, Hong Kong, China, 20–23 August 2002.
- 130. Guttman, A. R-Trees: A Dynamic Index Structure for Spatial Searching; ACM: New York, NY, USA, 1984.
- Berchtold, S.; Keim, D.A.; Kriegel, H.P. The X-tree: An Index Structure for High-Dimensional Data. In *Proceedings of the 22th International Conference on Very Large Data Bases*; Morgan Kaufmann Publishers Inc.: San Francisco, CA, USA, 1996; pp. 28–39.
- 132. Katayama, N.; Satoh, S. The SR-tree: An index structure for high-dimensional nearest neighbor queries. *ACM Sigmod Rec.* **1997**, 26, 369–380. [CrossRef]
- 133. Abbasifard, M.R.; Ghahremani, B.; Naderi, H. A survey on nearest neighbor search methods. Int. J. Comput. Appl. 2014, 95.
- 134. Watve, A.; Pramanik, S.; Shahid, S.; Meiners, C.R.; Liu, A.X. Topological transformation approaches to database query processing. *IEEE Trans. Knowl. Data Eng.* 2014, 27, 1438–1451. [CrossRef]
- 135. Katayama, N.; Satoh, S.I. The SR-tree: An index structure for highdimensional nearest neighbor queries. In Proceedings of the 1997 ACM SIGMOD International Conference on Management of Data, Tucson, AZ, USA, 13–15 May 1997.
- 136. Manolopoulos, Y.; Nanopoulos, A.; Papadopoulos, A.N.; Theodoridis, Y. *R-Trees: Theory and Applications*; Springer Science & Business Media: Berlin, Germany, 2010.
- 137. Sellis, T.; Roussopoulos, N.; Faloutsos, C. *The R+-Tree: A Dynamic Index for Multi-Dimensional Objects*; Technical Report; Springer: Berlin, Germany, 1987.
- Beckmann, N.; Kriegel, H.P.; Schneider, R.; Seeger, B. The R\*-tree: An efficient and robust access method for points and rectangles. ACM Sigmod Rec. 1990, 19, 322–331. [CrossRef]
- 139. Kamel, I.; Faloutsos, C. Hilbert R-tree: An improved R-Tree Using Fractals; Technical Report; Springer: Berlin, Germany, 1993.
- 140. White, D.A.; Jain, R. Similarity indexing with the SS-tree. In Proceedings of the Twelfth International Conference on Data Engineering, New Orleans, LA, USA, 26 February–1 March 1996; pp. 516–523.
- Böhm, C.; Berchtold, S.; Keim, D.A. Searching in high-dimensional spaces: Index structures for improving the performance of multimedia databases. ACM Comput. Surv. 2001, 33, 322–373. [CrossRef]
- 142. Yang, Y.; Bai, P.; Ge, N.; Gao, Z.; Qiu, X. LAZY R-tree: The R-tree with lazy splitting algorithm. *J. Inf. Sci.* 2019, *46*, 243–257. [CrossRef]
- Wang, Z.; Luo, T.; Xu, G.; Wang, X. A new indexing technique for supporting by-attribute membership query of multidimensional data. In Proceedings of the International Conference on Web-Age Information Management, Beidaihe, China, 14–16 June 2013; pp. 266–277.

- 144. Wang, Y.; Yun, X.; Wang, X.; Wang, S.; Wu, Y. LBFM: Multi-Dimensional Membership Index for Block-Level Data Skipping. In Proceedings of the 2017 IEEE International Symposium on Parallel and Distributed Processing with Applications and 2017 IEEE International Conference on Ubiquitous Computing and Communications (ISPA/IUCC), Orlando, FL, USA, 29 May–2 June 2017; pp. 343–351.
- 145. Wang, X.; Meng, W.; Zhang, M. A novel information retrieval method based on R-tree index for smart hospital information system. *Int. J. Adv. Comput. Res.* 2019, *9*, 133–145. [CrossRef]
- 146. Zhang, P.; Zhou, C.; Wang, P.; Gao, B.J.; Zhu, X.; Guo, L. E-tree: An efficient indexing structure for ensemble models on data streams. *IEEE Trans. Knowl. Data Eng.* 2014, 27, 461–474. [CrossRef]
- 147. Tabassum, N.; Ahmed, T. A theoretical study on classifier ensemble methods and its applications. In Proceedings of the 2016 3rd International Conference on Computing for Sustainable Global Development (INDIACom), New Delhi, India, 16–18 March 2016; pp. 374–378.
- 148. Nalavade, J.E.; Murugan, T.S. HRNeuro-fuzzy: Adapting neuro-fuzzy classifier for recurring concept drift of evolving data streams using rough set theory and holoentropy. *J. King Saud Univ. Comput. Inf. Sci.* **2018**, *30*, 498–509. [CrossRef]
- 149. Balasubramanian, B.; Durai, K.; Sathyanarayanan, J.; Muthukumarasamy, S. Tree Based Fast Similarity Query Search Indexing on Outsourced Cloud Data Streams. *Int. Arab J. Inf. Technol.* **2019**, *16*, 871–878.
- 150. Jin, P.; Song, Q. A novel index structure r\* q-tree based on lazy splitting and clustering. In Proceedings of the 2011 IEEE International Conference on Computer Science and Automation Engineering, Shanghai, China, 10–12 June 2011; pp. 405–407.
- 151. Günnemann, S.; Kremer, H.; Lenhard, D.; Seidl, T. Subspace clustering for indexing high dimensional data: A main memory index based on local reductions and individual multi-representations. In Proceedings of the 14th International Conference on Extending Database Technology, Edinburgh, UK, 29 March–1 April 2011; pp. 237–248.
- 152. Wang, Y.; Lin, Y.; Yang, J. KD-tree based clustering algorithm for fast face recognition on large-scale data. In Proceedings of the Seventh International Conference on Digital Image Processing (ICDIP 2015), Los Angeles, CA, USA, 9–10 April 2015; p. 96311I.
- 153. Zhang, S.; Liu, X.; Zhang, M.; Wo, T. PaIndex: An online index system for vehicle trajectory data exploiting parallelism. In Proceedings of the 2017 4th International Conference on Systems and Informatics (ICSAI), Hangzhou, China, 11–13 November 2017; pp. 696–703.
- 154. Wang, Y.; Zhao, C.; Wang, Z.; Du, J.; Liu, C.; Yan, H.; Wen, J.; Hou, H.; Zhou, K. MLB+-tree: A Multi-level B+-tree Index for Multidimensional Range Query on Seismic Data. In Proceedings of the 2018 5th International Conference on Systems and Informatics (ICSAI), Nanjing, China, 10–12 November 2018; pp. 1176–1181.
- 155. Samson, G.; Joan, L.; Usman, M.M.; Showole, A.A.; Hadeel, H.J. Large Spatial Database Indexing with aX-tree. *Int. J. Sci. Res. Comput. Sci. Eng. Inf. Technol.* **2018**, *3*, 759–773.
- 156. Doja, M.; Jain, S.; Alam, M.A. SAS: Implementation of scaled association rules on spatial multidimensional quantitative dataset. *Int. J. Adv. Comput. Sci. Appl.* **2012**, *3*, 130–135.
- 157. Sprenger, S.; Schäfer, P.; Leser, U. BB-Tree: A Main-Memory Index Structure for Multidimensional Range Queries. In Proceedings of the 2019 IEEE 35th International Conference on Data Engineering (ICDE), Macao, China, 8–11 April 2019; pp. 1566–1569.
- 158. Bentley, J.L. Multidimensional binary search trees used for associative searching. Commun. ACM 1975, 18, 509–517. [CrossRef]
- 159. Finkel, R.A.; Bentley, J.L. Quad trees a data structure for retrieval on composite keys. Acta Inform. 1974, 4, 1–9. [CrossRef]
- 160. Samet, H. The quadtree and related hierarchical data structures. ACM Comput. Surv. 1984, 16, 187–260. [CrossRef]
- Berchtold, S.; Böhm, C.; Kriegal, H.P. The pyramid-technique: Towards breaking the curse of dimensionality. ACM Sigmod Rec. 1998, 27, 142–153. [CrossRef]
- Weber, R.; Schek, H.J.; Blott, S. A quantitative analysis and performance study for similarity-search methods in high-dimensional spaces. In Proceedings of the 24rd International Conference on Very Large Data Bases (VLDB), New York, NY, USA, 24–27 August 1998; Volume 98, pp. 194–205.
- 163. Ahn, H.K.; Mamoulis, N.; Wong, H.M. A Survey on Multidimensional Access Methods. Available online: https://www.researchgate.net/publication/2383731\_A\_Survey\_on\_Multidimensional\_Access\_Methods (accessed on 15 November 2021).
- 164. Bentley, J.L. Multidimensional binary search trees in database applications. *IEEE Trans. Softw. Eng.* **1979**, *SE-5*, 333–340. [CrossRef]
- 165. Berg, M.d.; Cheong, O.; Kreveld, M.v.; Overmars, M. *Computational Geometry: Algorithms and Applications*, 3rd ed.; Springer TELOS: Santa Clara, CA, USA, 2008.
- 166. Otair, D. Approximate k-nearest neighbour based spatial clustering using kd tree. arXiv 2013, arXiv:1303.1951.
- Friedman, J.H.; Bentley, J.L.; Finkel, R.A. An algorithm for finding best matches in logarithmic time. ACM Trans. Math. Softw. 1976, 3, 209–226. [CrossRef]
- Robinson, J.T. The KDB-tree: A search structure for large multidimensional dynamic indexes. In Proceedings of the 1981 ACM SIGMOD International Conference on Management of Data, Ann Arbor, MI, USA, 29 April–1 May 1981; pp. 10–18.
- 169. Ooi, B.C. Spatial kd-tree: A data structure for geographic database. In *Datenbanksysteme in Büro, Technik und Wissenschaft*; Springer: Berlin, Germany, 1987; pp. 247–258.
- 170. Visheratin, A.A.; Mukhina, K.D.; Visheratina, A.K.; Nasonov, D.; Boukhanovsky, A.V. Multiscale event detection using convolutional quadtrees and adaptive geogrids. In Proceedings of the 2nd ACM SIGSPATIAL Workshop on Analytics for Local Events and News, Seattle, WA, USA, 6 November 2018; p. 1.

- 171. Böhm, C.; Berchtold, S.; Kriegel, H.P.; Michel, U. Multidimensional index structures in relational databases. *J. Intell. Inf. Syst.* **2000**, *15*, 51–70. [CrossRef]
- 172. Yu, D.; Zhang, A. ClusterTree: Integration of Cluster Representation and Nearest Neighbor Search for Large Datasets with High Dimensionality. In Proceedings of the 2000 IEEE International Conference on Multimedia and Expo (ICME2000), New York, NY, USA, 30 July–2 August 2000; Volume 15, pp. 1316–1337.
- 173. Pillai, K.G.; Sturlaugson, L.; Banda, J.M.; Angryk, R.A. Extending high-dimensional indexing techniques pyramid and iminmax (*θ*): Lessons learned. In *British National Conference on Databases*; Springer: Berlin, Germany, 2013; pp. 253–267.
- 174. Zhang, R.; Ooi, B.C.; Tan, K.L. Making the pyramid technique robust to query types and workloads. In Proceedings of the 20th International Conference on Data Engineering, Boston, MA, USA, 2 April 2004; pp. 313–324.
- 175. An, J.; Chen, Y.P.P.; Xu, Q.; Zhou, X. A new indexing method for high dimensional dataset. In *International Conference on Database* Systems for Advanced Applications; Springer: Berlin, Germany, 2005; pp. 385–397.
- Zäschke, T.; Zimmerli, C.; Norrie, M.C. The PH-tree: A space-efficient storage structure and multi-dimensional index. In Proceedings of the 2014 ACM SIGMOD International Conference on Management of Data, Snowbird, UT, USA, 22–27 June 2014; pp. 397–408.
- 177. Germann, U.; Joanis, E.; Larkin, S. Tightly packed tries: How to fit large models into memory, and make them load fast, too. In Proceedings of the NAACL HLT Workshop on Software Engineering, Testing, and Quality Assurance for Natural Language Processing, Boulder, CO, USA, 5 June 2009; pp. 31–39.
- 178. Mahmood, A.R.; Punni, S.; Aref, W.G. Spatio-temporal access methods: A survey (2010–2017). *GeoInformatica* 2019, 23, 1–36. [CrossRef]
- 179. Vancea, B.A. Cluster-Computing and Parallelization for the Multi-Dimensional PH-Index. Master's Thesis, ETH Zurich, Zürich, Switzerland, 2015.
- 180. Zäschke, T. The PH-Tree Revisited. Available online: https://www.researchgate.net/publication/283305212\_The\_PH-Tree\_ Revisited (accessed on 15 November 2021).
- 181. Adrien, F.B. Data Preprocessing and Other Improvements for the Multi-Dimensional PH-Index. Master's Thesis, ETH Zurich, Zürich, Switzerland, 2014.
- Lejsek, H. NV-Tree: A Scalable Disk-Based high-Dimensional Index. Ph.D. Dissertation, Reykjavík University, Reykjavík, Iceland, May 2015.
- 183. Costa, F. ND-Tree: Multidimensional Indexing Structure; Novas Edições Acadêmicas: Chisinau, Moldova, 2017.
- Jo, B.; Jung, S. Quadrant-Based Minimum Bounding Rectangle-Tree Indexing Method for Similarity Queries over Big Spatial Data in HBase. Sensors 2018, 18, 3032. [CrossRef]
- 185. Jang, H.J.; Kim, B.; Jung, S.Y. k-nearest reliable neighbor search in crowdsourced LBSs. *Int. J. Commun. Syst.* 2021, 34, e4097. [CrossRef]
- Dong, Y.; He, J.; Yao, S.; Zhou, W. The skip-octree: A dynamic cloud storage index framework for multidimensional big data systems. *Int. J. Web Eng. Technol.* 2015, 10, 393–407. [CrossRef]
- Malhotra, S.; Doja, M.N.; Alam, B.; Alam, M. Skipnet-Octree Based Indexing Technique for Cloud Database Management System. *Int. J. Inf. Technol. Web Eng.* 2018, 13, 1–13. [CrossRef]
- Harvey, N.J.; Dunagan, J.; Jones, M.; Saroiu, S.; Theimer, M.; Wolman, A. Skipnet: A scalable overlay network with practical locality properties. In Proceedings of the USITS'03: 4th USENIX Symposium on Internet Technologies and Systems, Seattle, WA, USA, 26–28 March 2003.
- 189. Tang, X.; Han, B.; Chen, H. A hybrid index for multi-dimensional query in HBase. In Proceedings of the 2016 4th International Conference on Cloud Computing and Intelligence Systems (CCIS), Beijing, China, 17–19 August 2016; pp. 332–336.
- 190. Feng, C.; Li, C.D.; Li, R. Indexing techniques of distributed ordered tables: A survey and analysis. *J. Comput. Sci. Technol.* **2018**, 33, 169–189. [CrossRef]
- Sprenger, S.; Schäfer, P.; Leser, U. BB-Tree: A practical and efficient main-memory index structure for multidimensional workloads. In Proceedings of the 22nd International Conference on Extending Database Technology (EDBT), Lisbon, Portugal, 26–29 March 2019; pp. 169–180.
- 192. Antoshenkov, G. Byte-aligned bitmap compression. In Proceedings of the DCC'95 Data Compression Conference, Snowbird, UA, USA, 28–30 March 1995; p. 476.
- 193. Antoshenkov, G.; Ziauddin, M. Query processing and optimization in Oracle Rdb. VLDB J. 1996, 5, 229–237. [CrossRef]
- 194. O'Neil, P.; Quass, D. Improved query performance with variant indexes. ACM Sigmod Rec. 1997, 26, 38–49. [CrossRef]
- 195. MacNicol, R.; French, B. Sybase IQ multiplex-designed for analytics. In Proceedings of the Thirtieth international conference on Very large data bases-Volume 30. VLDB Endowment, Toronto, ON, Canada, 2–4 April 2004; pp. 1227–1230.
- 196. Chan, C.Y.; Ioannidis, Y.E. Bitmap index design and evaluation. ACM Sigmod Rec. 1998, 27, 355–366. [CrossRef]
- Wu, Y.; Chen, Z.; Wen, Y.; Zheng, W.; Cao, J. Combat: A new bitmap index coding algorithm for big data. *Tsinghua Sci. Technol.* 2016, 21, 136–145. [CrossRef]
- Wu, K.; Otoo, E.J.; Shoshani, A. Compressing bitmap indexes for faster search operations. In Proceedings of the 14th International Conference on Scientific and Statistical Database Management, Scotland, UK, 24–26 July 2002; pp. 99–108.
- Wu, K.; Otoo, E.J.; Shoshani, A. Optimizing bitmap indices with efficient compression. ACM Trans. Database Syst. 2006, 31, 1–38.
   [CrossRef]

- Deliège, F.; Pedersen, T.B. Position list word aligned hybrid: Optimizing space and performance for compressed bitmaps. In Proceedings of the 13th international conference on Extending Database Technology, Lausanne, Switzerland, 22–26 March 2010; pp. 228–239.
- 201. Lemire, D.; Kaser, O.; Aouiche, K. Sorting improves word-aligned bitmap indexes. Data Knowl. Eng. 2010, 69, 3–28. [CrossRef]
- 202. Colantonio, A.; Di Pietro, R. Concise: Compressed 'n'composable integer set. Inf. Process. Lett. 2010, 110, 644-650. [CrossRef]
- 203. Guzun, G.; Canahuate, G.; Chiu, D.; Sawin, J. A tunable compression framework for bitmap indices. In Proceedings of the 2014 IEEE 30th International Conference on Data Engineering, Chicago, IL, USA, 31 March–4 April 2014; pp. 484–495.
- 204. Wen, Y.; Chen, Z.; Ma, G.; Cao, J.; Zheng, W.; Peng, G.; Li, S.; Huang, W.L. SECOMPAX: A bitmap index compression algorithm. In Proceedings of the 2014 23rd International Conference on Computer Communication and Networks (ICCCN), Shanghai, China, 4–7 August 2014; pp. 1–7.
- 205. Kim, S.; Lee, J.; Satti, S.R.; Moon, B. SBH: Super byte-aligned hybrid bitmap compression. Inf. Syst. 2016, 62, 155–168. [CrossRef]
- 206. Chambi, S.; Lemire, D.; Kaser, O.; Godin, R. Better bitmap performance with roaring bitmaps. *Softw. Pract. Exp.* **2016**, *46*, 709–719. [CrossRef]
- 207. Chang, J.; Chen, Z.; Zheng, W.; Cao, J.; Wen, Y.; Peng, G.; Huang, W.L. SPLWAH: A bitmap index compression scheme for searching in archival internet traffic. In Proceedings of the 2015 IEEE International Conference on Communications (ICC), London, UK, 8–12 June 2015; pp. 7089–7094.
- Li, C.; Chen, Z.; Zheng, W.; Wu, Y.; Cao, J. BAH: A bitmap index compression algorithm for fast data retrieval. In Proceedings of the 2016 IEEE 41st Conference on Local Computer Networks (LCN), Dubai, United Arab Emirates, 7–10 November 2016; pp. 697–705.
- 209. Nagarkar, P.; Candan, K.S.; Bhat, A. Compressed spatial hierarchical bitmap (cSHB) indexes for efficiently processing spatial range query workloads. *Proc. Vldb Endow.* 2015, *8*, 1382–1393. [CrossRef]
- Zheng, W.; Liu, Y.; Chen, Z.; Cao, J. CODIS: A New Compression Scheme for Bitmap Indexes. In Proceedings of the Symposium on Architectures for Networking and Communications Systems, Beijing, China, 18–19 May 2017; IEEE Press: Piscataway, NJ, USA, 2017; pp. 103–104.
- Keawpibal, N.; Preechaveerakul, L.; Vanichayobon, S. HyBiX: A novel encoding bitmap index for space-and time-efficient query processing. *Turk. J. Electr. Eng. Comput. Sci.* 2019, 27, 1504–1522. [CrossRef]
- Fusco, F.; Stoecklin, M.P.; Vlachos, M. Net-fli: On-the-fly compression, archiving and indexing of streaming network traffic. *Proc. VLDB Endow.* 2010, *3*, 1382–1393. [CrossRef]
- 213. Athanassoulis, M.; Yan, Z.; Idreos, S. Upbit: Scalable in-memory updatable bitmap indexing. In Proceedings of the 2016 International Conference on Management of Data, San Francisco, CA, USA, 26 June–1 July 2016; pp. 1319–1332.
- Sriharsha, C.; Kumar, P.; Jindal, A. Upbit with Parallelized Merge. In Proceedings of the 2019 9th International Conference on Cloud Computing, Data Science & Engineering (Confluence), Noida, India, 10–11 January 2019; pp. 625–629.
- 215. Yianilos, P.N. Data Structures and Algorithms for Nearest Neighbor Search in General Metric Spaces. Available online: http://algorithmics.lsi.upc.edu/docs/practicas/p311-yianilos.pdf (accessed on 15 November 2021).
- 216. Bozkaya, T.; Ozsoyoglu, M. Distance-based indexing for high-dimensional metric spaces. *ACM Sigmod Rec.* **1997**, *26*, 357–368. [CrossRef]
- 217. Pola, I.R.V.; Traina, C., Jr.; Traina, A.J.M. The MM-Tree: A Memory-Based Metric Tree Without Overlap Between Nodes. In Proceedings of the East European Conference on Advances in Databases and Information Systems (ADBIS), Varna, Bulgaria, 29 September–3 October 2007; Volume 4690, pp. 157–171.
- 218. Uhlmann, J.K. Satisfying general proximity/similarity queries with metric trees. Inf. Process. Lett. 1991, 40, 175–179. [CrossRef]
- Paredes, R.U.; Navarro, G. EGNAT: A Fully Dynamic Metric Access Method for Secondary Memory. In Proceedings of the 2009 Second International Workshop on Similarity Search and Applications, Prague, Czech Republic, 28–30 August 2009. [CrossRef]
- 220. Zhou, X.; Wang, G.; Yu, J.X.; Yu, G. M+-tree: A new dynamical multidimensional index for metric spaces. In *Proceedings of the 14th Australasian Database Conference-Volume 17, Adelaide, Australia, 1 February 2003;* Australian Computer Society, Inc.: Darlinghurst, Australia, 2003; pp. 161–168.
- 221. Cheng, H.; Yang, W.; Tang, R.; Mao, J.; Luo, Q.; Li, C.; Wang, A. Distributed indexes design to accelerate similarity based images retrieval in airport video monitoring systems. In Proceedings of the 2015 12th International Conference on Fuzzy Systems and Knowledge Discovery (FSKD), Zhangjiajie, China, 15–17 August 2015; pp. 1908–1912.
- 222. Carélo, C.C.M.; Pola, I.R.V.; Ciferri, R.R.; Traina, A.J.M.; Traina, C., Jr.; de Aguiar Ciferri, C.D. Slicing the metric space to provide quick indexing of complex data in the main memory. *Inf. Syst* 2011, *36*, 79–98. [CrossRef]
- 223. Kouahla, Z.; Martinez, J. A new intersection tree for content-based image retrieval. In Proceedings of the 2012 10th International Workshop on Content-Based Multimedia Indexing (CBMI), Annecy, France, 27–29 June 2012; pp. 1–6.
- 224. Kouahla, Z.; Anjum, A.; Akram, S.; Saba, T.; Martinez, J. XM-tree: Data driven computational model by using metric extended nodes with non-overlapping in high-dimensional metric spaces. *Comput. Math. Organ. Theory* **2019**, *25*, 196–223. [CrossRef]
- 225. Pola, I.R.V.; Traina, C., Jr.; Traina, A.J.M. The NOBH-tree: Improving in-memory metric access methods by using metric hyperplanes with non-overlapping nodes. *Data Knowl. Eng.* **2014**, *94*, 65–88. [CrossRef]
- Dolatshah, M.; Hadian, A.; Minaei-Bidgoli, B. Ball\*-tree: Efficient spatial indexing for constrained nearest-neighbor search in metric spaces. arXiv 2015, arXiv:1511.00628.

- Omohundro, S.M. Five Balltree Construction Algorithms; International Computer Science Institute Berkeley: Berkeley, CA, USA, 1989.
- Liu, T.; Moore, A.W.; Gray, A. New algorithms for efficient high-dimensional nonparametric classification. J. Mach. Learn. Res. 2006, 7, 1135–1158.
- 229. Benrazek, A.E.; Kouahla, Z.; Farou, B.; Ferrag, M.A.; Seridi, H.; Kurulay, M. An efficient indexing for Internet of Things massive data based on cloud-fog computing. *Trans. Emerg. Telecommun. Technol.* **2020**. [CrossRef]
- Kemouguette, I.; Kouahla, Z.; Benrazek, A.E.; Farou, B.; Seridi, H. Cost-Effective Space Partitioning Approach for IoT Data Indexing and Retrieval. In Proceedings of the 2021 International Conference on Networking and Advanced Systems (ICNAS), Annaba, Algeria, 26–27 June 2021; pp. 1–6.
- Khettabi, K.; Kouahla, Z.; Farou, B.; Seridi, H. QCCF-tree: A New Efficient IoT Big Data Indexing Method at the Fog-Cloud Computing Level. In Proceedings of the 2021 IEEE International Smart Cities Conference (ISC2), Online, 7–10 September 2021; pp. 1–7.
- 232. Kalantari, I.; McDonald, G. A data structure and an algorithm for the nearest point problem. *IEEE Trans. Softw. Eng.* **1983**, *SE-9*, 631–634. [CrossRef]
- 233. Faloutsos, C.; Lin, K.I. FastMap: A Fast Algorithm for Indexing, Data-Mining and Visualization of Traditional and Multimedia Datasets; ACM: New York, NY, USA, 1995.
- McNames, J. A nearest trajectory strategy for time series prediction. In Proceedings of the International Workshop on Advanced Black-Box Techniques for Nonlinear Modeling, Leuven, Belgium, 8–10 July 1998; pp. 112–128.
- Merkwirth, C.; Parlitz, U.; Lauterborn, W. Fast nearest-neighbor searching for nonlinear signal processing. *Phys. Rev. E* 2000, 62, 2089. [CrossRef]
- 236. Kouahla, Z.; Anjum, A. A Parallel Implementation of GHB Tree. In *IFIP International Conference on Computational Intelligence and Its Applications*; Springer: Berlin, Germany, 2018; pp. 47–55.
- 237. Wan, Y.; Liu, X. CD-Tree: A clustering-based dynamic indexing and retrieval approach. *Intell. Data Anal.* 2017, 21, 243–261. [CrossRef]
- Chen, L.; Gao, Y.; Li, X.; Jensen, C.S.; Chen, G. Efficient metric indexing for similarity search. In Proceedings of the 2015 IEEE 31st International Conference on Data Engineering, Seoul, Korea, 13–17 April 2015; pp. 591–602.
- Chen, L.; Gao, Y.; Li, X.; Jensen, C.S.; Chen, G. Efficient Metric Indexing for Similarity Search and Similarity Joins. *IEEE Trans. Knowl. Data Eng.* 2015, 29, 556–571. [CrossRef]
- Perdacher, M.; Plant, C.; Böhm, C. Cache-oblivious high-performance similarity join. In Proceedings of the 2019 International Conference on Management of Data, Amsterdam, The Netherlands, 30 June–5 July 2019; pp. 87–104.
- Ciaccia, P.; Patella, M.; Zezula, P. M-tree: An Efficient Access Method for Similarity Search in Metric Spaces. In Proceedings of the 23rd VLDB Conference, Athens, Greece, 25–29 August 1997; pp. 426–435.
- Zhou, X.; Wang, G.; Zhou, X.; Yu, G. BM+-tree: A hyperplane-based index method for high-dimensional metric spaces. In International Conference on Database Systems for Advanced Applications; Springer: Berlin, Germany, 2005; pp. 398–409.
- 243. Traina, C.; Traina, A.; Seeger, B.; Faloutsos, C. Slim-trees: High performance metric trees minimizing overlap between nodes. In *International Conference on Extending Database Technology*; Springer: Berlin, Germany, 2000; pp. 51–65.
- Traina, C.; Traina, A.; Faloutsos, C.; Seeger, B. Fast indexing and visualization of metric data sets using slim-trees. *IEEE Trans. Knowl. Data Eng.* 2002, 14, 244–260. [CrossRef]
- Skopal, T.; Pokorny, J.; Krátky, M.; Snášel, V. Revisiting M-tree building principles. In East European Conference on Advances in Databases and Information Systems; Springer: Berlin, Germany, 2003; pp. 148–162.
- 246. Zezula, P.; Amato, G.; Dohnal, V.; Batko, M. *Similarity Search: The Metric Space Approach*; Springer Science & Business Media: Berlin, Germany, 2006.
- 247. Jin, S.; Kim, O.; Feng, W. MX-tree: A Double Hierarchical Metric Index with Overlap Reduction. In International Conference on Computational Science and Its Applications; Springer: Berlin, Germany, 2013; pp. 574–589.
- 248. Ciaccia, P.; Patella, M.; Rabitti, F.; Zezula, P. Indexing metric spaces with m-tree. In Proceedings of the Convegno Nazionale Sistemi Evolluti per Basi di Dati (SEBD), Verona, Italy, 25–27 June 1997; Volume 97, pp. 67–86.
- 249. Rachkovskij, D. Distance-based index structures for fast similarity search. Cybern. Syst. Anal. 2017, 53, 636–658. [CrossRef]
- 250. Bachmann, J.P. The SuperM-Tree: Indexing metric spaces with sized objects. arXiv 2019, arXiv:1901.11453.
- 251. Skopal, T.; Pokornỳ, J.; Snasel, V. PM-Tree: Pivoting Metric Tree for Similarity Search in Multimedia Databases. Available online: https://www.researchgate.net/publication/221651625\_PM-tree\_Pivoting\_Metric\_Tree\_for\_Similarity\_Search\_in\_ Multimedia\_Databases (accessed on 15 November 2021).
- 252. Skopal, T. Pivoting M-tree: A Metric Access Method for Efficient Similarity Search. In Proceedings of the 2004 Annual International Workshop on DAtabases, TExts, Specifications and Objects (DATESO), Desna, Czech Republic, 14–16 April 2004; Volume 4, pp. 27–37.
- 253. Micó, M.L.; Oncina, J.; Vidal, E. A new version of the nearest-neighbour approximating and eliminating search algorithm (AESA) with linear preprocessing time and memory requirements. *Pattern Recognit. Lett.* **1994**, *15*, 9–17. [CrossRef]
- 254. Razente, H.; Barioni, M.C.N. Storing Data Once in M-tree and PM-tree. In *International Conference on Similarity Search and Applications*; Springer: Berlin, Germany, 2019; pp. 18–31.
- 255. Navarro, G.; Reyes, N. New dynamic metric indices for secondary memory. Inf. Syst. 2016, 59, 48–78. [CrossRef]

- Oliveira, P.H.; Traina, C., Jr.; Kaster, D.S. CLAP, ACIR and SCOOP: Novel techniques for improving the performance of dynamic Metric Access Methods. *Inf. Syst.* 2017, 72, 117–135. [CrossRef]
- 257. Hanyf, Y.; Silkan, H. A queries-based structure for similarity searching in static and dynamic metric spaces. *J. King Saud Univ. Comput. Inf. Sci.* **2018**, 32. [CrossRef]
- Chen, G.; Yang, K.; Chen, L.; Gao, Y.; Zheng, B.; Chen, C. Metric similarity joins using MapReduce. *IEEE Trans. Knowl. Data Eng.* 2016, 29, 656–669. [CrossRef]
- Barhoush, M.M.; AlSobeh, A.M.; Al Rawashdeh, A. A Survey on Parallel Join Algorithms Using MapReduce on Hadoop. In Proceedings of the 2019 IEEE Jordan International Joint Conference on Electrical Engineering and Information Technology (JEEIT), Amman, Jordan, 9–11 April 2019; pp. 381–388.
- 260. Wu, J.; Zhang, Y.; Wang, J.; Lin, C.; Fu, Y.; Xing, C. Improving Distributed Similarity Join in Metric Space with Error-bounded Sampling. *arXiv* 2019, arXiv:1905.05981.
- Brinis, S.; Traina, C.; Traina, A.J. Hollow-tree: A metric access method for data with missing values. J. Intell. Inf. Syst. 2019, 53, 481–508. [CrossRef]
- Yang, K.; Ding, X.; Zhang, Y.; Chen, L.; Zheng, B.; Gao, Y. Distributed Similarity Queries in Metric Spaces. *Data Sci. Eng.* 2019, 4, 93–108. [CrossRef]
- Pola, I.R.; Traina, A.J.; Traina, C.; Kaster, D.S. Improving metric access methods with bucket files. In *International Conference on Similarity Search and Applications*; Springer: Berlin, Germany, 2015; pp. 65–76.
- Berchtold, S.; Böhm, C.; Jagadish, H.V.; Kriegel, H.P.; Sander, J. Independent quantization: An index compression technique for high-dimensional data spaces. In Proceedings of the 16th International Conference on Data Engineering, San Diego, CA, USA, 28 February–3 March 2000; pp. 577–588.
- Bok, K.S.; Song, S.I.; Yoo, J.S. Efficient k-Nearest Neighbor Searches for Parallel Multidimensional Index Structures. *Database Syst. Adv. Appl.* 2006, 3882, 870–879.
- Beyer, K.; Goldstein, J.; Ramakrishnan, R.; Shaft, U. When Is "Nearest Neighbor" Meaningful? In Proceedings of the International Conference on Database Theory (ICDT), Jerusalem, Israel, 10–12 January 1999; Beeri, C., Buneman, P., Eds.; Springer: Berlin, Germany, 1999; pp. 217–235.
- Fu, A.W.; Chan, P.M.-s.; Cheung, Y.-l.; Moon, Y.S. Dynamic vp-tree indexing for n-nearest neighbor search given pair-wise distances. VLDB J. 2002, 9, 154–173. [CrossRef]
- Agius, H.W.; Angelides, M.C. Spatial Color Indexing Using Rotation, Translation, and Scale Invariant Anglograms. *Multimed. Tools Appl.* 2001, 15, 5–37. [CrossRef]
- Almeida, J.; Valle, E.; Torres, R.D.S.; Leite, N.J. DAHC-tree: An Effective Index for Approximate Search in High-Dimensional Metric Spaces. J. Inf. Data Manag. 2010, 1, 375–390.
- Chen, L.; Gao, Y.; Li, X.; Jensen, C.S.; Chen, G. Efficient Metric Indexing for Similarity Search and Similarity Joins. In Proceedings
  of the IEEE Transactions on Knowledge and Data Engineering, Sydney, Australia, 4–6 June 2017; pp. 556–571.
- Gimenes, G.; Cordeiro, R.L.; Rodrigues, J.F., Jr. ORFEL: Efficient detection of defamation or illegitimate promotion in online recommendation. *Inf. Sci.* 2017, 379, 274–287. [CrossRef]
- Chen, Q.; Gao, H.; Cheng, S.; Li, J.; Cai, Z. Distributed non-structure based data aggregation for duty-cycle wireless sensor networks. In Proceedings of the IEEE INFOCOM 2017-IEEE Conference on Computer Communications, Atlanta, GE, USA, 1–4 May 2017; pp. 1–9.
- 273. Zhuo, G.; Jia, Q.; Guo, L.; Li, M.; Li, P. Privacy-preserving verifiable data aggregation and analysis for cloud-assisted mobile crowdsourcing. In Proceedings of the IEEE INFOCOM 2016-The 35th Annual IEEE International Conference on Computer Communications, San Francisco, CA, USA, 10–14 April 2016; pp. 1–9.
- 274. Jin, H.; Su, L.; Xiao, H.; Nahrstedt, K. Incentive mechanism for privacy-aware data aggregation in mobile crowd sensing systems. IEEE/ACM Trans. Netw. 2018, 26, 2019–2032. [CrossRef]
- 275. Jin, H.; He, B.; Su, L.; Nahrstedt, K.; Wang, X. Data-driven pricing for sensing effort elicitation in mobile crowd sensing systems. IEEE/ACM Trans. Netw. 2019, 27, 2208–2221. [CrossRef]
- Shah, S.A.; Seker, D.Z.; Hameed, S.; Draheim, D. The rising role of big data analytics and IoT in disaster management: Recent advances, taxonomy and prospects. *IEEE Access* 2019, 7, 54595–54614. [CrossRef]
- 277. Benrazek, A.E.; Farou, B.; Seridi, H.; Kouahla, Z.; Kurulay, M. Ascending hierarchical classification for camera clustering based on FoV overlaps for WMSN. *IET Wirel. Sens. Syst.* 2019, *9*, 382–388. [CrossRef]
- Yuea, J.; Zhang, W.; Xiao, W.; Tang, D.; Tang, J. Energy efficient and balanced cluster-based data aggregation algorithm for wireless sensor networks. *Procedia Eng.* 2012, 29, 2009–2015. [CrossRef]
- Ferrag, M.A.; Derdour, M.; Mukherjee, M.; Derhab, A.; Maglaras, L.; Janicke, H. Blockchain Technologies for the Internet of Things: Research Issues and Challenges. *IEEE Internet Things J.* 2019, *6*, 2188–2204. [CrossRef]
- Fathy, Y.; Barnaghi, P.; Tafazolli, R. Large-scale indexing, discovery, and ranking for the internet of things (IoT). ACM Comput. Surv. 2018, 51, 29. [CrossRef]
- 281. Bursell, M. Trust in Computer Systems and the Cloud; John Wiley & Sons Inc.: Hoboken, NJ, USA, 2021; p. 352.

- 282. Wu, L.; Ling, H.; Li, P.; Chen, J.; Fang, Y.; Zhou, F. Deep supervised hashing based on stable distribution. *IEEE Access* 2019, 7, 36489–36499. [CrossRef]
- Zhang, J.; Peng, Y. SSDH: Semi-supervised deep hashing for large scale image retrieval. *IEEE Trans. Circuits Syst. Video Technol.* 2017, 29, 212–225. [CrossRef]